

Manual for Schools and Managers



Girls Softball Manual Table of Contents

School Information Terms and Conditions1-5 Competing School Cover Letter6 Important Dates7 IHSA Softball Rules Adopted8-9 Season Summary Form Instructions & Seeding Information/Process11-12 Request for Duplicate Awards......19-20 **General Information** School's Responsibilities to Hosting Officials......21-22 Do What's Right! Sportsmanship Criteria23 Emergency Action Plan24-25 IHSA Severe Weather Safety Guidelines......30 IHSA Protocol for Implementation of Rules for Concussions31 Concussion Information......32 Return to Play Policy Mandatory Concussion Education Licensed Vendor Information34 Pass Gate Form......35 **Manager Information** Wilson Ball Distribution......38

Revision History



2019-20 Girls Softball Series Terms and Conditions

In accordance with Section 1.450 of the IHSA Constitution, the Board of Directors has approved the Terms and Conditions governing the 2019-20 IHSA Class 1A, 2A, 3A, and 4A Girls Softball Tournament Series.

I. SCHOOL CLASSIFICATION

Classifications in the IHSA Girls Softball State Series will be determined according to IHSA Policy 17 (Classification System).

II. DATES AND SITES

A. Class 1A/ 2A: Regional play shall begin on Monday, May 18, 2020. All play will follow the schedule below, as determined by the number of teams in a respective bracket.

*Regional Quarterfinals: Monday, May 18, 2020

*These games will be played at the site of the highest seed.

Regional Semifinals: Tuesday, May 19, and Wednesday, May 20, 2020

*Regional Semifinal and Final will be played at the Regional host site.

*Regional Finals: Friday, May 22 or Saturday, May 23, 2020

The Sectional semifinal games may be played on Tuesday, May 26, and Wednesday, May 27. The Sectional Final (Championship) shall be played on Friday, May 29 or Saturday, May 30. The Super-Sectional games shall be played on Monday, June 1.

Sites for Regional, Sectional, and Super-Sectional games shall be announced on the IHSA web site.

The Class 1A/2A Girls Softball State Final tournament will be held on Friday, June 5, and Saturday, June 6, 2020 at the EastSide Centre, East Peoria, Illinois.

B. Class 3A/4A – Regional play shall begin on Monday, May 25, 2020. All play will follow the schedule below, as determined by the number of teams in a respective bracket.

<u>Regional Quarterfinals*</u>: Monday, May 25, 2020

*These games will be played at the site of the highest seed.

Regional Semifinals: Tuesday, May 26, and Wednesday May 27, 2020.

Regional Semifinal and Final will be played at the Regional host site.

Regional Finals: Friday May 29 or Saturday, May 30, 2020

The Sectional semifinal games may be played on Tuesday, June 2, and Wednesday, June 3. The Sectional Final (Championship)

shall be played on Friday, June 5 or Saturday, June 6. The Super-Sectional games shall be played on Monday, June 8.

Sites for Regional, Sectional, and Super-Sectional games shall be announced on the IHSA web site.

The Class 3A/4A Girls Softball State Final tournament will be held on Friday, June 12, and Saturday, June 13 at the EastSide Centre, East Peoria, Illinois. The tournament manager will be named at a later date.

III. ON-LINE ENTRIES, WITHDRAWAL PROCEDURES, ELIGIBILITY, AFFIR-MATIVE ACTION

The policy for Original Entry Deadlines, Late Entries, and Late Withdrawals shall be the policies and procedures regarding entry for all IHSA-sponsored sport/activities included in the **2019-20** Entry **Policies and Procedures**.

A. On-line Entries

All member schools must enter their school into the state series competition through the IHSA School Center on the IHSA Website at www.ihsa.org. The deadline for entry is February 1, 2020. The 2019-20 Entry Policies and Procedures outlining the online entry procedures for all IHSA-sponsored tournaments can be found in the Schools Center on the IHSA website.

B. Late Entries:

Any attempt to enter a sport or activity online after the established deadlines will be denied. Schools that wish to enter after the deadline will be considered late. To be considered for late entry, the Principal/Official Representative must contact the IHSA administrative officer in charge of that sport or activity. The penalty for late entry shall be a payment of \$100.00 for that sport/activity by the school.

C. Breach of Contract By-Law 6.041 (Withdrawal Procedure)

To withdraw without penalty, the Principal must notify the IHSA Office, in writing, of the school's withdrawal from the respective sport prior to the seeding meeting date and/or the date the List of Participants is due for that sport.

If a school withdraws after the seeding meeting date/List of Participants due date but before the first competition, the school will be charged a \$100 penalty and, if applicable, the cost of game officials and the host school guarantee provided for in the Terms & Conditions.

If a school does not officially withdraw prior to the first competition and/or does not show up for competition, the school will be

charged a \$100 penalty, the cost of game officials and the host school guarantee according to the Terms & Conditions for the respective sport.

D. Eligibility

All member schools in good standing may enter one team under the provisions of IHSA Bylaw 3.054.

E. Affirmative Action

Only girls shall be permitted to participate in the state series except as provided in the IHSA Affirmative Action Policy.

IV. HOST FINANCIAL ARRANGEMENTS

A. All Quarterfinal Regional games (1A/2A and 3A/4A) are financially independent from the IHSA. All local expenses will be paid by the host school. If admission is charged, the host school will receive 100 percent of the gate receipts. The IHSA will reimburse the school for the cost of the game officials. In the Semifinal and Final Regional games, the host school shall pay for all local expenses and issue checks to game officials from money generated by gate receipts. The host school shall receive a guarantee of \$575.00. The IHSA will pay the officials through ArtiborPay. The host school shall retain 20% of net income and submit remainder to the IHSA. In the event of a negative balance, the host school shall be reimbursed for the entire deficit. If admission is not charged, the host school shall forfeit the guarantee.

B. In the Sectional tournament, the host school shall pay for all local expenses and issue checks to game officials from money generated by gate receipts. Each host school shall receive a host guarantee of \$575.00. The IHSA will pay the officials through ArbitorPay. The host school shall retain 20% of net income and submit remainder to the IHSA. In the event of a negative balance, the host school shall be reimbursed for the entire deficit. If admission is not charged, the host school shall forfeit the guarantee

C. In the Super-Sectional tournament, the host school shall pay for all local expenses and issue checks to game officials from money generated by gate receipts. Each host school shall receive a guarantee of \$250.00. The IHSA will pay the officials through ArbitorPay. The host school shall retain 20% of net income and submit remainder to the IHSA. In the event of a negative balance, the host school shall be reimbursed for the entire deficit. If admission is not charged, the host school shall forfeit the guarantee.

D. Admission Prices (1A/2A and 3A/4A):

- 1. Regional \$5.00 per session (if admission is charged)
 - 2. Sectional \$6.00 per session
- 3. Super-Sectional \$7.00 per session
 - 4. State Final \$10.00 per day
- 5. **Baby in Arms** Free Admission to all tournament levels of competition

Note: Season Ticket Prices for Regional/Sectional Tournaments: Local managers of Regional and/or Sectional tournaments in which two (2) or more sessions are conducted may sell season tickets along with session tickets. In the event a manager exercises this option, the season ticket price will be the session ticket price times the number of sessions.

E. Rights Fees for TV and Radio:

- Television Rights Fees to be charged by Local Managers and/or the IHSA are contained in the IHSA Television Policy section of the current IHSA Handbook with Illustrations
- 2. Radio Rights Fees to be charged by Local Managers and/or the IHSA are contained in the IHSA Broadcast Policy section of the current IHSA Handbook with Illustrations.
- Policy regarding the softball state series media requirements for each Local Manager is contained in these Terms and Conditions.

V. TOURNAMENT ASSIGNMENTS AND SEEDING MEETINGS

A. Class 1A and Class 2A: In class 1A and 2A, all state tournament series will begin in Regionals with initial seeding done by sub-sectionals. Each sub-sectional will contain 2 regional sites. Seeding for the tournament series will be done by sub-sectionals. Each sub-sectional will be seeded with the #1 and #4 assigned to one regional and #2 and #3 assigned to the other regional. The remaining teams will be assigned by geography.

- **B.** All state tournament series will begin with a sectional complex except where excessive travel is a factor. This is determined by the IHSA administration. Where this occurs the tournament series will begin with sub-sectionals. Each sub-sectional will contain 2 regional sites. Seeding for the tournament series will be done by sub-sectionals. Each sub-sectional will be seeded with the #1 and #4 assigned to one regional and #2 and #3 assigned to the other regional. The remaining teams will be assigned by geography.
- **C.** The successive tournament series shall be designated respectively as regional, sectional, super-sectional and state final. The IHSA Office will select all regional, sectional and super-sectional host sites. All schools including the Chicago Public Schools entered in the state series will be assigned to a sub-sectional or sectional complex based upon geography.
- D. Seeding and Pairings: The seeding shall be done on Tuesday, May 5, 2020 for Class 1A & 2A and on Tuesday, May 12, 2020 for Class 3A & 4A. The seeding will be done online in the Schools Center by all coaches. All coaches will be required to fill out the online data form which contains information about their team. Information on all schools in your tournament will be available for each coach to review prior to making their seeds online. Pairings will be released on the IHSA website. Pairings for the first round of games of the State Final Tournament(s) will be made by chance drawings at the Spring Sports Drawing. It is the responsibility of each competing school entered in the state series to complete the IHSA Season Summary Sheet prior to the seeding of schools. The school must complete their school form online in their Schools Center no later than 8:00 a.m. on the day that the online seeding is conducted. Non-compliance may result in IHSA review and possible sanctions imposed upon the school.

VI. TOURNAMENT STRUCTURE AND TIME SCHEDULES

A. Time Schedule:

- 1. Local managers will not be permitted to change the order in which games are played unless given permission by the IHSA Office. Regional or Sectional managers, upon consultation with the IHSA Office, may alter the playing schedule to accommodate the regularly scheduled graduation ceremonies of a competing school.
- 2. Starting times for regional quarterfinal games will be 4:30 p.m., unless the contest host has requested, and been approved for, a different start time from the IHSA Office. Starting times for all games will be announced by the local manager, but in the Regional, Sectional and Super-sectional tournaments, games should not be played during school hours. The following starting times are recommended to the host schools: 4:30 p.m. for afternoon games, 6:30 p.m. for night games, and 11:00 a.m. for Saturday games.
- 3. If a Regional or Sectional host has the facilities, they may request to host the Regional or Sectional semifinals in a single session. The request must be made in advance of the start of the state series to the IHSA. If approved, the double-header must be played on the first scheduled day of semifinal play in the respective tournament.
- 4. Starting times for any State Series contests that fall on Memorial Day will be 11 a.m., unless the contest host has requested, and been approved for, a different start time from the IHSA Office.
- 5. All state final contests will be played on Field #2 at EastSide Centre, unless conditions dictate moving a contest(s) to a different field, using the following time schedule:

Friday	Session 1	Game 1	10:00 a.m.
		Game 2	12:30 p.m. (approx.)
	Session 2	Game 3	3:00 p.m.
		Game 4	5:30 p.m. (approx.)
Saturday	Session 3	Game 5	9:00 a.m. (3rd place game)
		Game 6	11:30 a.m. (approx.) (Championship)
	Session 4	Game 7	1:00 p.m. (3rd place game)
		Game 8	3:30 p.m. (approx.) (Championship)

Note: At the discretion of the Tournament Manager and IHSA Softball Administrator, games on either day may be played simultaneously in an effort to ensure that the tournament is completed. The teams from the top bracket will play on Field #2 and the teams from the bottom bracket will play on Field #3. Please remind your fans to check the IHSA web site for up-to-date game information, if inclement weather exists.

VII. ADVANCEMENT OF WINNERS

- **A.** The thirty-two (32) Regional champions shall advance to one of eight (8) Sectional tournaments.
- **B.** The winners of the eight (8) Sectional tournaments shall be assigned to four (4) Super-Sectional games.

C. The winners of the four (4) Super-sectional games shall be entered in the State Final Tournament.

VIII. TOURNAMENT RULES

A. Determining Home Team: The home team in tournament games shall be determined according to the following procedure:

- 1. In all Regional games, the highest seeded team is the home team. The Regional host school local management shall determine the team benches (dugout).
- 2. In Sectionals that feed from Regionals, the home team in each Sectional semifinal contest and the Sectional final game will be determined by a coin flip, which will be called by the team from the bottom of the bracket. The Sectional host school/local management shall determine the team benches (dugout).
- 3. In Sectional complexes, the home team in each Sectional semifinal contest and the Sectional final game will be determined by the highest seed. In the southernmost sectional in Class 4A, the home team in each sectional semifinal game will be determined by the highest seed. A coin flip will be used to determine the home team in the sectional championship. The Sectional host school/local management shall determine the team benches (dugout).
- 4. In Super-Sectional games, the home team in each contest will be determined by a coin flip, which will be called by the team from the bottom of the bracket. The host school/local management shall determine the team benches (dugout).
- 5. In the State Final tournament, at a meeting of the coaches of the teams participating in the State Final tournament, home team privileges shall be determined by a coin flip. Home team privileges for all State Final tournament games shall be determined at this meeting. The visiting team shall occupy the first base team bench (dugout) and the home team shall occupy the third base team bench (dugout). In the event the coach of the participating team(s) is not in attendance at this meeting, the State Final manager shall conduct the appropriate coin flip(s) to determine home team for all State Final tournament games. The team from the bottom of the bracket shall call the coin toss.

B. Rules of Play:

- 1. The current edition of Official Softball Rules of the National Federation for 12-inch Fast Pitch are adopted as the official rules of play for the state series tournaments unless otherwise specifically indicated in these Terms and Conditions or in printed instructions.
- 2. The host school for all tournament games shall provide the official scorekeeper.
- 3. The decisions of the game umpires are final. The IHSA Board of Directors will not review decisions of umpires whether alleged errors are due to faulty judgment or misinterpretation of rules.

C. Playing Regulations:

- 1. All Tournaments will be conducted on a single elimination basis.
- 2. Tournament games will be seven innings except games in which one team has a lead of ten or more runs at the end of the fifth inning (at the end of 4 $\frac{1}{2}$ innings if the team in the lead is at bat in the last half of the inning) or at the end of any inning thereafter shall be ter-

minated by the umpire. If a team is winning by 15 runs at the end of 4 innings (3½ if home team is winning) the game should be considered complete.

D. Postponement of Games:

- 1. If a game in any tournament must be postponed because of rain or wet grounds, or if a game is called by the umpires because of rain, darkness, or other reasons that are in accordance with the National Federation Softball Rules, it is ruled a "suspended game and shall be continued from the point of suspension at a later time" unless provisions of Rule 4-2-3 have been met making it a regulation game. Any game that is not an official game will be considered a suspended game.
- 2. Postponed or called game(s) in opening round game(s) must be rescheduled for the next day, excluding Sundays.
- 3. If a coin toss has been made and the game does not begin and is rescheduled, the original coin toss shall stay in effect.
- 4. In all cases where postponements are necessary, tournament games must take precedence over all games.
- 5. It is recommended that no start or continuation of a suspended game will begin later than 10:00 p.m.
- 6. The local manager will be in charge of all site assignments for the tournament, including postponed or called games.
- 7. The local manager shall keep the IHSA informed during bad weather situations.

E. Suspended Game:

- 1. If a game is called with the score tied after enough innings have been played to make it a regulation game as provided in Rule 4-2-3, it shall be considered a "suspended game and shall be continued from the point of suspension at a later time." Play shall be resumed the following day at the exact point where the game was terminated.
- 2. Suspended games(s) in opening round game(s) must be rescheduled for the next day, excluding Sundays.
- 3. If a coin toss has been made and the game does not begin and is rescheduled, the original coin toss shall stay in effect.
- 4. Suspended tournament games will take precedence over all other games.
- 5. It is recommended that no start or continuation of a suspended game shall begin later than 10:00 p.m.
- 6. The local manager will be in charge of all site assignments for the tournament, including suspended games.

F. Bad Weather Guidelines for Regional Play:

Should bad weather force a postponement or suspension of a game(s) the following guide-lines shall control:

1. Games shall be played in bracket order.

- 2. Double-headers may be played if both coaches agree.
- 3. If both coaches do not agree then the game must be scheduled the following day, excluding Sundays.
- 4. All regional games must be completed before the Sectional games can begin.
- 5. It is recommended that no start or continuation of a suspended game will begin later than 10:00 p.m.
- 6. The local manager shall keep the IHSA informed during the bad weather.
- 7. In the event that the games cannot be completed then the highest seeded team remaining shall advance to the Sectional. The local manager should contact the IHSA prior to this determination.

G. Bad Weather Guidelines for Sectional Play:

- 1. Games shall be played in bracket order.
- 2. Double headers may be played if both coaches agree.
- 3. It is recommended that no start or continuation of a suspended game will begin no later than 10:00 p.m.
- 4. The local manager shall keep the IHSA informed.
- 5. In the event that the Sectional game(s) cannot be completed, the highest seeded team remaining shall advance to the Super-Sectional.

H. Bad Weather Guidelines for Sites at the Regionals and Sectionals:

1. If play cannot continue at the predetermined site any playable site can be used to complete play with IHSA approval.

I. Bad Weather Guidelines for Super-Sectional Play:

- 1. Super-sectional games can be played up to the start of the first game at the state tournament.
- 2. It is recommended that no start or continuation of a suspended game will begin no later than 10:00 p.m.
- 3. The local manager shall keep the IHSA informed.
- 4. In the event that the Super-sectional game cannot be completed, one coin toss will determine which team advances to the state tournament.

J. Guidelines for Play at the State Final in Case of Bad Weather

- 1. The first priority is to crown a champion.
- 2. If the consolation game cannot be played, a tie will be awarded to both teams.
- 3. If the tournament can only be played on one day due to bad weather, then five inning games will be played and warm up time will be determined by the state final manager and the IHSA.

4. In the event of delays, the Championship game and the Consolation games may be reversed.

IX. TOURNAMENT POLICIES

A. State Final Passes:

For the State Final Tournament games, each Super-Sectional winner will receive:

- 1. thirty-one (31) passes for its players and other team personnel
- 2. one (1) state final event pass to properly licensed medical personnel for each team participating in the state final. The pass would be available for either a licensed (i.e., certified) athletic trainer or team physician. This individual must be listed on the school's Team Data Form.

B. Signs and Banners:

The display of signs, banners, placards or similar items at IHSA state series events is permitted, provided:

- 1. they are in good taste and reflect good sportsmanship in their message and use;
- they reflect identification and encouragement to participants and their school/community;
- they are not displayed on the field of play or in a manner which interferes with play;
- 4. they do not obstruct the view of participants or spectators; and
 - 5. they are not safety hazards.

C. Damage to Property and Equipment:

If contestants or people from any school entered in a state series are found guilty of care-lessness or maliciously breaking, damaging or destroying property or equipment belonging to the host school, such school shall be held responsible for costs incurred in replacing or repairing such property or equipment.

D. Practice Facilities:

In the Regional, Sectional, Super-Sectional and State Final Tournament, the hosting schools shall not make the facilities available to the incoming teams for practice, other than customary scheduled batting practice and infield prior to the start of the game.

E. Media Requirements:

1. Provide Space:

Space shall be set aside to provide for news media representatives covering the state series whether they are from newspapers, radio stations, commercial television stations and/or cable television stations.

2. Radio and TV Originators:

It is the responsibility of the Local Manager to accept applications, approve requests to originate radio broadcasts, which will be processed according to the IHSA Broadcast Policy. It is the responsibility of the Local Manager to direct requests to televise play-by-play of a game to the IHSA Office, which will be processed according to the IHSA Television Policy.

- a. Television Rights Fees for all levels of competition below the State Final level shall be paid to the host school and shall become part of the revenue to be shared by the member school(s) and the Association according to the financial terms stipulated in these Terms and Conditions.
- b. Radio Broadcast Rights Fees are not required for any level of competition in this series (except State Final). Local Managers shall permit radio play-by-play originations of the competition.
- c. Television and/or Radio Stations which do not apply in advance, or which do not pay required rights fees prior to the start of competition in each respective level in this state series, shall not be given credentials nor allowed access to the facility to originate. Sponsors of the originations for television and radio shall be only those so stipulated in the respective IHSA Television and Broadcast policies.

3) Required Reports:

Reporting information to the news media and/or the IHSA Office, as stipulated in instructions to Local Managers, shall be the responsibility of each Local Manager and is required.

F. Videotaping:

Videotaping will be allowed provided the local manager has a comparable area for both competing schools to videotape. When one school requests the video space, then the local manager shall provide similar space to both competing schools. Non competing schools and spectators will be allowed to videotape games in the stands, provided they do not obstruct the view of participants and spectators.

G. Tobacco/Liquid Nicotine Products:

The use of tobacco or liquid nicotine products in any competition area, either during a practice or while a contest is in progress, or affiliated property of any IHSA state series contest by any coach, player, any other person connected with a team, or fan shall be prohibited. State series hosts are required to make all state series contest sites and any affiliated property, including parking lots, fan accommodation areas, and other school or event venue property, tobacco/liquid nicotine free zones on the date or dates of any IHSA event being held at the site.

H. Use of inhalers:

A student with asthma may possess and use his/her medication during an IHSA competition, while under the supervision of school personnel, provided the school meets the outlined procedures of self administration in the Illinois school code.

I. Alcoholic Beverages and IHSA State Series Events:

The possession, distribution, sale and/or consumption of alcoholic beverages are prohibited at the site and on any affiliated property of any IHSA state series contest. State series hosts are required to make all state series contest sites and any affiliated property, including parking lots, fan accommodation areas, and other school or event venue property, alcohol free zones on the date or dates of any IHSA event being held at the site. Violation of this policy by an event host will subject the host to a penalty for violation of IHSA By-law 2.020. Such penalty may include, but not necessarily be limited to, prohibition against subsequent event hosting assignments. Violation of this policy by a nonhosting member school will subject the school to penalty for violation of IHSA By-law 2.020. Patrons of any IHSA state series contest determined to be in violation of this policy will be removed from the premise, and law enforcement officials will be called as warranted. No ticket refunds will be granted in such cases.

J. Prayer at IHSA State Series Contests: Prayer at an IHSA state series contest that takes place over the public address system is prohib-

K. State Final Team Reimbursements:

- 1. Each school participating in the tournament series will be responsible to pay any and all expenses related to the team at the regional and sectional levels.
- 2. In the State Final Tournament, the teams participating in the tournament shall be reimbursed in accordance with the following: Round Trip

 Mileage to
 Flat Rate

 State Final Site
 Reimbursement
 Mileage

 0-150 miles
 \$500.00
 \$2.00/mile

 151-300 miles
 \$1,000.00
 \$2.00/mile

 301-over miles
 \$1,500.00
 \$2.00/mile

3. Neither the State Association nor the tournament management will assume responsibility for unusual or extraordinary expenses. Individual schools entering the tournaments must be ready themselves to assume responsibility for unusual expenses due to accident, inclement weather, fire, theft or any other extraordinary cause.

L. Failure to Appear:

All teams entered in the tournament are expected to participate. The original entry is a final entry. Failure to appear for scheduled games unless satisfactory arrangements are made with the local manager in advance of the game will be regarded as a breach of contract and schools that are guilty of such violation will be subject to penalty under the provisions of Bylaw 6.041.

M. Players in Team Uniforms:

In each of the tournaments, no school shall have in uniform more than twenty-two (22)

players. Only those eligible player(s) or coaches may serve as coaches at first and third base.

N. Softballs:

The Wilson 9011 WTA9011BSST (Poly Core) ball is required to be used in all girls state softball tournament series games. There can be no substitution of a ball manufactured by another company.

- 1. Regional Sites: Each school hosting regional games will be supplied with a dozen balls. Four new balls should be used in each game. Disposition of the balls at the end of the tournament is at the discretion of the host. If additional balls are needed, it is the responsibility of the host school to provide them.
- 2. Sectional Sites: Each school hosting the semifinals and championship game will be supplied with a dozen balls. Four new balls should be used in each game. Disposition of the balls at the end of the tournament is at the discretion of the host. If additional balls are needed, it is the responsibility of the host school to provide them.
- 3. Super-Sectional Sites: Each super-sectional site will be supplied with a half-dozen (6) balls. Disposition of the balls at the end of the tournament is at the discretion of the host.

O. Players Bench:

A maximum of 31 individuals officially connected with the school shall be permitted to occupy the players' bench.

P. Conduct of Coaches and Players:

- 1. No coach, player or other person officially connected with the team shall be permitted to smoke or chew tobacco on the bench or playing field either during practice or while a game is in progress.
- 2. No coach or other school official shall, during the progress of a game, be allowed on the field of play except by permission of the game umpires.
- 3. Except for those coaches or eligible players who may be serving as coaches at first or third base and players legally in the "on deck circle", all other coaches, managers, substitutes and players awaiting their turn at bat shall remain on the player's bench. Umpires will be instructed to enforce this rule.
- 4. The captain and the head coach shall be the official spokespersons and the sole representatives of their team in all communications with the umpires.
- 5. Abusive remarks to game umpires by coaches or players shall be regarded as unsportsmanlike conduct and shall be punishable under the provisions of By-Law 2.040.

Q. Artificial Noise

Artificial Noisemakers: All artificial noisemaking devices shall be excluded from the dugouts and the field.

R. AED: Host schools must have an AED available and on site at all IHSA post season contests.

X. AWARDS

- **A. Regional:** A plaque will be awarded to the winner in each Regional.
- **B. Sectional**: A plaque will be awarded to the winner in each Sectional.
- **C.** Super-Sectional: A plaque will be awarded to the winner in each Super-Sectional.

D. State Final:

- 1. A trophy will be awarded to teams finishing first, second, third and fourth places in the State Final Tournament.
- 2. A total of thirty-one (31) medallions will be presented to the schools of the first four placing teams at the State Final Tournament. In addition, the superintendent, principal, the athletic director and a certified athletic trainer or team physician, provided one is listed on the school's State Final Program Information, will be presented with a medallion. No other trophies or awards of any kind may be presented in the tournament series. Only thirty-one (31) team/school representatives, the superintendent, principal, the athletic director and certified athletic trainer or team physician, may participate in the awards presentation.

These awards will be furnished by the State Association and are not an expense charge upon the individual tournament.

XI. OFFICIALS

A. Appointment and Fees:

Umpires for all tournaments must be licensed by the IHSA. Preference shall be given first to those umpires who have certified ratings, then to those who have recognized ratings.

1. Regional tournaments:

Umpires (two per game) for all Regional games shall be appointed by the IHSA Office. If a regional game is postponed due to inclement weather, every effort will be made to use the same umpiring crew. If an umpire(s) is unavailable on the rescheduled date, the local manager will appoint a replacement in conjunction with the IHSA Office. Coaches of participating schools and certified officials will have an opportunity to assist the IHSA Office in ranking officials who are being considered for this assignment. Each official will receive a fee of \$63.00 per game. The IHSA will pay the officials through ArbitorPay.

2. Sectional tournaments:

Umpires (three per game) for the Sectional games will be assigned by the IHSA Office. If a Sectional game is postponed due to inclement weather, every effort will be made to use the same umpiring crew. If an umpire(s) is unavailable on the rescheduled date, the IHSA

Office will appoint the replacement umpire(s) in conjunction with the local manager. Coaches of participating schools and registered officials will have an opportunity to assist the IHSA Office in ranking officials who are being considered for this assignment. Each official will receive a fee of \$78.50 per game. The IHSA will pay the officials through ArbitorPay.

3. Super-Sectional games:

Umpires (three per game) for the Super-Sectional games will be assigned by the IHSA Office. If a Super-sectional game is postponed due to inclement weather, every effort will be made to use the same umpiring crew. If an umpire(s) is unavailable on the rescheduled date, the IHSA Office will appoint the replacement umpire(s) in conjunction with the local manager. Coaches of participating schools and registered officials will have an opportunity to assist the IHSA Office in ranking officials who are being considered for this assignment. Each official will receive a fee of \$106.50. The IHSA will pay the officials through ArbitorPay.

4. State Final Tournaments:

Umpires for the Class 1A/2A and Class 3A/4A State Final Tournaments will be assigned by the IHSA Office. The number of State Finals umpires will be twelve (12) in 1A/2A and twelve (12) in 3A/4A. Coaches of participating schools and registered officials will have an opportunity to assist the IHSA Office in ranking officials who are being considered for this assignment. Each official will receive a fee of \$140.00 per game and Head Official \$125 per day plus lodging at a hotel as designated by the IHSA Administrator. The IHSA will pay the officials through ArbitorPay.

5. State Series Officials Fee for Suspended or Postponed Contest:

- a. An official is notified before arriving at the site—No compensation.
- b. An official arrives at the site and the contest is suspended/cancelled before it begins—A show up fee is provided to the officials, which is one half of the game fee.
- c. Contest is started, and then is suspended until the next day—Official gets full fee for the started game and then a full fee for the completion of the game the next day.

B. Mileage Reimbursement Policy

In the state series, to assist officials for out-of-pocket expenses, a voucher system will be used to compensate officials when they actually drive in excess of 70 miles round trip per contest. Payment will be made through the IHSA Office, after completion of the tournament series, at a rate of thirty cents (\$.30) per mile for all mileage in excess of 70 miles round trip. No compensation will be permitted for trips of less than 70 miles round trip.

C. Smoke and Tobacco Policy

Umpires working tournament games shall not smoke or chew tobacco on the playing field or designated smoke free areas during practice or while a game is in progress.



Girls Softball



ILLINOIS HIGH SCHOOL ASSOCIATION 2715 McGraw Drive • Bloomington, IL 61704

• www.ihsa.org • Phone: 309-663-6377 • Fax: 309-663-7479 •

This manual includes pertinent information related to this year's state softball series. Please read the Terms and Conditions.

Forms: All school and manager forms are included in the manuals.

Season Summary Sheet: Schools must enter all game schedules and results into Maxpreps.com to be counted toward season summary totals. All coaches must fill out the Season Summary Form online in the Schools Center no later than 10:00 a.m. the Monday prior to the seeding. (Classes 1A and 2A by 10:00 a.m. on May 4th and Classes 3A and 4A by 10:00 a.m. on May 11th)

Online Seeding Meetings: Schools must complete the online seeding form in the Schools Center by noon on May 5th for 1A and 2A and by noon on May 12th for 3A and 4A.

Regional Sites: Regional Preliminary and Quarterfinal games (if necessary) will be played at the site of the highest seeded team. Semi-Final and Final Games shall be played at the pre-determined regional host site.

Wilson Balls: The IHSA will provide official Wilson balls for each game.

Regional Winners: Schools winning their Regional are **required** to complete the on-line State Final Program Information. This will help us to achieve accuracy and timeliness of the information. <u>Managers: Please remind your regional winners to complete the State Final Program Information.</u>

Financial Information:

Regional games: The IHSA will assign a crew of two (2) umpires to each Regional site. The regional host site may request a third (3rd) umpire at their own expense. The IHSA will pay all officials through ArbitorPay.

Sectional games: The IHSA will assign a crew of three (3) umpires to each Sectional site. The IHSA will pay all officials through ArbitorPay.

Super-Sectional games: The IHSA will assign a crew of three (3) umpires to each Super-Sectional site. The IHSA will pay all officials through ArbitorPay.

State Series Officials Fee for Suspended or Postponed Contest:

Officials will receive the fees listed above except for the following conditions:

- 1. An official is notified before arriving at the site—-No compensation.
- 2. An official arrives at the site and the contest is suspended/cancelled before it begins—-A show up fee is provided to the officials, which is one half of the game fee.
- Contest is started, and then is suspended until the next day—-Official gets full fee for the started game and then a full fee for the completion of the game the next day.

Admission Prices:

The Board of Directors has established the following ticket prices for all Regional, Sectional, Super-Sectional, and State Final tournament games:

Regionals: \$5.00 per session
Sectionals: \$6.00 per session
Super-Sectionals: \$7.00 per session

State Final: \$10.00 per day

If you have guestions concerning your tournament, please don't hesitate to call our office and speak with Tracie Henry.

2019-20 GIRLS SOFTBALL IMPORTANT DEADLINES AND STATE SERIES DATES

CLASS 1A & 2A SCHEDULE

May 4 (Mon.) Schools must complete and submit the *Season Summary Form* on-line by 10:00 a.m.

May 4 (Mon.) View and/or Print Season Summary Forms

May 5 (Tues.) Submit Seeds Online in IHSA Schools Center by 12:00 noon

May 6 (Wed.) Regional Pairings available online

May 18 (Mon.) Regional Quarterfinals
May 19-20 (Tues. - Wed.) Regional Semifinals
May 22 or 23 (Fri. or Sat.) Regional Finals

May 26-27 (Tues. – Wed.) Sectional Semifinals
May 29 or 30 (Fri. or Sat.) Sectional Finals

May 30 (Sat.) State Final Program Information due (Complete and Submit online in Schools Center)

May 30 (Sat.) Program Pictures uploaded in Schools Center (See instructions in Manual)

June 1 (Mon.) Super-Sectionals

June 2 (Tues.) Up-to-date Statistics completed and faxed to IHSA office – Due at 10:00 a.m.

June 5 (Fri.) State Final (Semifinal Games)

June 6 (Sat.) State Final (Consolation & Title Games)

CLASS 3A & 4A SCHEDULE

May 11 (Mon.) Schools must complete and submit the Season Summary Form on-line by 10:00 a.m.

May 11 (Mon.) View and/or Print Season Summary Forms

May 12 (Tues.) Submit Seeds Online in IHSA Schools Center by 12:00 noon

May 13 (Wed.) Regional Pairings available online

May 25 (Mon.) Regional Quarterfinals
May 26-27 (Tues. - Wed.) Regional Semifinals
May 29 or 30 (Fri. or Sat.) Regional Finals

June 2-3 (Tues.-Wed.) Sectional Semifinals
June 5 or 6 (Fri. or Sat.) Sectional Finals

June 6 Sat.) State Final Program Information due (Complete and submit online in Schools Center)

June 6 (Sat.) Program Pictures uploaded in Schools Center (See instructions in Manual)

June 8 (Mon.) Super-Sectionals

June 9 (Tues.) Up-to-date Statistics completed and faxed to IHSA office – Due at 10:00 a.m.

June 12 (Fri.) State Final (Semifinal Games)

June 13 (Sat.) State Final (Consolation & Title Games)



Girls Softball



ILLINOIS HIGH SCHOOL ASSOCIATION 2715 McGraw Drive • Bloomington, IL 61704 • www.ihsa.org • Phone: 309-663-6377 • Fax: 309-663-7479 •

IHSA State Adoptions of NFHS rules

1-2-1 Use of a double first base is required.

Penalty for non-compliance: If a field does not have a double first base and the problem cannot be remedied,

the game should not be played and the official should file a Special Report with the

IHSA.

4-2-3 Use of game ending procedures

#1 (in state series competition)

If a game in any tournament must be postponed because of rain or wet grounds, or if a game is called by the umpires because of rain, darkness, or other reasons, it is ruled "suspended game" under provisions of Rule 4-2-3. Any game that is not an official game (4½ innings if the home team is ahead or 5 innings if the visitor is ahead) will be considered a suspended game and shall be continued from the point of suspension.

If a game is called with the score tied after enough innings have been played to make it a regulation game as provided in Rule 4-2-3, it shall be considered a "suspended game and shall be continued from the point of suspension at a later time." Play shall be resumed the following day at the exact point when the game was terminated.

NOTE

(in state series competitions) Rule 4-2-2 defines a regulation game

Rule 4-2-4 creates a "No Game" if a state has not adopted any game-ending pro-

cedures

(in regular season competitions) schools should refer to conference constitution

#2 (in any contest) a contest is ended and the score final if the visiting team is ahead by 10 or more

runs after the completion of five innings of play - or - if the home team is ahead

by a similar number of runs after four and one-half innings.

A contest is ended and the score final if the visiting team is ahead by 15 or more runs after the completions of four innings of play - or - if the home team is

ahead by a similar number of runs after three and one-half innings.

4-2-6 Use of tie-breaking procedures

State Series no tie-breaking procedures will be available

Regular Season conferences may use the International Tie-Breaker (ITB); those conferences

wishing to do so must agree to do so formally prior to the start of conference play; conferences using the ITB are required to notify the IHSA of their use

Regular Season Tournaments tournaments may use the ITB; those tournaments wishing to do so must notify

the IHSA of their intent as well as competing schools and umpires; notification

must occur prior to the start of the tournament

Non-Conference Games the use of the ITB is available in non-conference games provided the involved

schools have agreed prior to the start of the contest to use it

International Tie-Breaker Procedure: After the 7th inning of a tied contest, each team will begin their subse-

quent at bats by having the player who had the last official at bat in their previous offensive half inning begin that next at bat for her team at 2nd

base with nobody out.

3-1-3 Lineup Card

The IHSA has modified the Lineup Card Rule and requires coaches to fill out the lineup card with both the entire first name and entire last name of all players. The lone exception is when a team has a lineup card that features the entire roster, with first and last names for all players, printed on it.



GIRL SOFTBALL SEEDING MEETING INFORMATION

Coaches are expected to take part in the seeding process with the highest standard of integrity and to ensure fairness and equity for all participants. Schools must enter all game schedules and results into Maxpreps.com to be counted toward season summary totals. The head coach from each school should complete the Season Summary Form and will be allowed to vote for the seeds. The Season Summary Form can be found in the Activity Tracker section of the IHSA Schools Center under the 'Required Data Forms' column for Softball.

<u>Coaches will not be allowed to vote for their own team.</u> Coaches will determine their seeds based on these factors:

- Head to head victories against teams assigned to the first level tournament
- Record against common opponents
- · The total win/loss record of schools in the tournament, and
- Team evaluation based on narrative provided by coaches

These factors have not been prioritized. The IHSA reserves the right to review all submitted seeds and throw out ballots and adjust the seeds accordingly.

In the event that schools tie for a seed, the IHSA will use the following criteria to break the tie:

- Head to head competition between the tied schools
- Random draw (if more than 2 schools are tied for a seed)
- Coin flip (if 2 schools are tied for a seed and head to head competition can't break the tie)

Schools will be able to access all the seeds made by other schools assigned to their seeding meeting prior to the seeds being posted online through the IHSA website. Tournament assignments will then be posted by the end of the week during which seeding occurs. The time table that follows shows the dates for the 2019-20 school term.



1A/2A Sub-Sectional Tournament Seeding Timetable

Starting	Ending	Phase	Description					
	DEADLINE: Mon., May 4 10 am sharp	Submit Season Summary Form	All head coaches need to fill out the Season Summary Form online prior to the deadline. Schools must enter all game schedules and results into Maxpreps.com to be counted toward season summary totals. You may also submit a comment about your team giving information that might not be obvious from looking at the scores. Providing complete, accurate information is the key to getting a fair seed.					
Mon., May 4	DEADLINE:	View and/or print Season Summary Forms	Before submitting your seeds, you may review all the Season Summary Forms submitted by coaches in your sub-sectional. Take some time to familiarize yourself with the other teams and be sure to read the comments posted by other coaches					
11 am	Tue., May 5	Submit seeds	After you have reviewed all the available information, you may submit your seeds. Be sure to seed every team in your sub-sectional.					
Tue., May 5 2 pm	_	View all seeds	After the deadline for seeding has passed, you can review the seeds submitted by every coach in your sub-sectional. These seeds will be compiled by the IHSA Office and a single seed number will be determined for each team.					
Tue., May 5 4 pm	-	View official seeds	Once the IHSA Office has reviewed all the seeds, they will be posted on IHSA.org.					
Wed., May 6 4 pm	_	View pairings	Once the IHSA Office has completed the pairings, they will be posted on IHSA.org.					
Thu., May 7	_	Submit Team Data Form	Once the seeding process is complete, you can begin work on the Team Data Form, which incorporates information already submitted on the Season Summary Form. The link for this form will be in Sport & Activity Tracker.					



3A/4A Sub-Sectional/Sectional Tournament Seeding Timetable

Starting	Ending	Phase	Description
	DEADLINE: Mon., May 11 10 am sharp	Submit Season Summary Form	All head coaches need to fill out the Season Summary Form online prior to the deadline. Schools must enter all game schedules and results into Maxpreps.com to be counted toward season summary totals. You may also submit a comment about your team giving information that might not be obvious from looking at the scores. Providing complete, accurate information is the key to getting a fair seed.
. , .,	DEADLINE:	View and/or print Season Summary Forms	Before submitting your seeds, you may review all the Season Summary Forms submitted by coaches in your sub-sectional/sectional. Take some time to familiarize yourself with the other teams and be sure to read the comments posted by other coaches.
	Tue., May 12	Submit seeds	After you have reviewed all the available information, you may submit your seeds. Be sure to seed every team in your sub-sectional/sectional.
Tue., May 12 2 pm	_	View all seeds	After the deadline for seeding has passed, you can review the seeds submitted by every coach in your sub-sectional/sectional. These seeds will be compiled by the IHSA Office and a single seed number will be determined for each team.
Tue., May 12 4 pm	_	View official seeds	Once the IHSA Office has reviewed all the seeds, they will be posted on IHSA.org.
Wed., May 13 4 pm	_	View pairings	Once the IHSA Office has completed the pairings, they will be posted on IHSA.org.
Thu., May 14	_	Submit Team Data Form	Once the seeding process is complete, you can begin work on the Team Data Form, which incorporates information already submitted on the Season Summary Form. The link for this form will be in Sport & Activity Tracker.

MaxPreps Reporting Procedures

Managers: Please read the following page carefully. If you have any questions, please call Scott Johnson at the IHSA Office (309-663-6377).

IHSA Coaches and ADs can follow the below steps to gain access to their MaxPreps account:

Not a MaxPreps Member? Please complete the following steps:

- 1. Go to MaxPreps.com and click on "Join" in the top right corner.
- 2. Select the "AD/Coach Account" option.
- 3. Enter your email address and text from the image displayed. (we're just making sure you're not a robot!)
- 4. On the following screen, fill out the required fields.
- 5. If you have an Access Code, please enter it when prompted. (If you do not have an access code, don't worry! You can request one after registration is complete, outlined in steps 7-9.)
- 6. To complete the form, click "Create Account". You are now a MaxPreps member!
- 7. If you still need your Access Code, click on "Set up Admin Accounts" on the following confirmation page.
- 8. On the next screen, click on "Request Access". Our support team will get back to you within 24 hours of receiving your request with the Access Code for your team or school.

Already a MaxPreps Member? Please complete the following steps:

When signed into your MaxPreps Membership account, you will see "Hi, [Your First Name]" in the top right corner. (If you do not see "Hi, [Your First Name]", click on "Sign In" and enter your account information.) Follow the steps below to gain access to your admin account:

- 1. Click on "Hi, [Your First Name]".
- 2. On the next page, click on "Set up Admin Accounts" under Admin Accounts.
- 3. If you have an Access Code, enter in the text box provided.
- 4. If you do not have an Access Code, click on "Request Access". Our support team will get back to you within 24 hours of receiving your request with the Access Code for your team or school.

How to Login to after Gaining Access?

After signing into your MaxPreps Membership account, place your mouse over "Hi, [Your First Name]" and click the link for your school or team under either "AD Accounts" or "Coach Accounts" to be directed into your admin.

Need Help?

If you have any questions, please email support@maxpreps.com or give us a call at 800-329-7324 x1 and our support team will be more than happy to help!

Schools are Required to Submit State Final Program Information Online

Dear Coach or Athletic Director:

As your team gets close to qualifying for the state final tournament, you will be required to complete the State Final Program Information form online. This form provides the IHSA with most of the information (everything except statistics) printed in the state final souvenir program. You are required to provide this information once you have qualified for the Girls' Softball sectional tournament.

The link to the State Final Program Information form is located in the IHSA Schools Center, a password-protected area of the IHSA Web site.

Log on to www.ihsa.org and click on the Schools Center Login. Enter your personal ID number and password. Go to the "Sports and Activity Tracker". Find Girls' Softball (may need to click on Spring Sports), and click on "State Qualifier Data Form" link under the "Required Data Forms" heading. Please follow the instructions shown on the screen as you fill in the necessary information.

The information you will provide online includes administration, coaching staff, coaching history, season record (including high scorers & high rebounders), and roster. **Up-to-date statistics must be submitted on the printed** forms included in this manual and faxed to the IHSA office immediately after the Sectional contest prior to the state final.

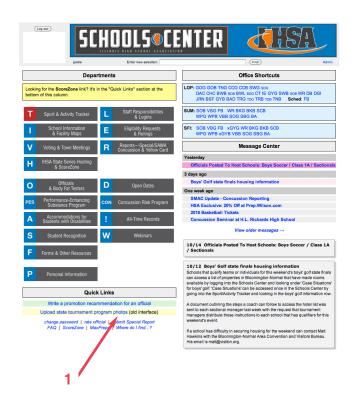
You will also need to upload your photos while signed into the Schools Center. Instructions are provided on the following page.

Class 1A & 2A due May 30

Class 3A & 4A due June 6

INSTRUCTIONS FOR SUBMITTING PHOTOS

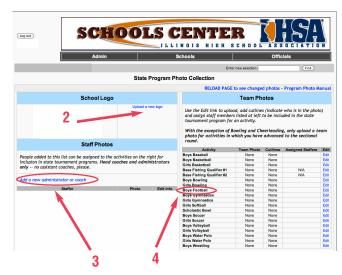
Submit your photos by uploading them in the Schools Center.



Sign into the Schools Center. Choose: <u>Upload state</u> tournament program photos here.
 NOTE: Only your administrative staff has access to this link.

If you have any questions, please call Laura Hennings – 309-663-6377 or email lhennings@ihsa.org.

Photos are due by midnight Saturday, May 30, 2020 for 1A and 2A and Saturday, June 6, 2020 for 3A and 4A



- 2. Upload School logo in .jpg format.
- 3. Add administrators and coaches. Choose: Add a new administrator or coach. You will want to do this before adding team photos. (If your sport/activity does not include administrators or coaches in the program, you can skip this step and start uploading your team photo.) Follow the step-by-step instructions, making sure that you save the photos and information. Do not use all capital letters.
- **4.** Upload your team photo. Choose: The <u>Edit</u> button that corresponds with your sport/activity.
 - a. Following the instructions upload your team photo. **Save changes.**
 - b. Assign staff members. Use the pull down menus to assign staff members to be included in this program. Save changes to staff assignments. (If no administrators or coaches are included in the program, you can skip this step.)
 - c. Add your cutlines. List individuals (first and last name) in each row. Do not use all capital letters. Do not include numbers, year in school, etc. Please use the following to designate supervisors in the photo: Head Coach John Smith, Asst. Coach Billy Bob, Mgr. Jane Doe. Save changes to cutlines.
- 5. Go to School Photos Menu. Check to make sure you have included all photos and cutlines for this sport/activity. If everything is correct, you can exit the Schools Center. Make sure that you have completed all other state final information for the program.

Link to typeable and printable pdf form for Girls Softball Up-to-Date Statistics: http://www.ihsa.org/documents/sbg/2019-20/Softball Stats.pdf



Illinois High School Association 2715 McGraw Dr., Bloomington, IL 61704 Phone: 309-663-6377 Fax: 309-663-7479

Girls Softball Up-to-Date Statistics

SAMPLE FORM

 \bigcirc 4A

(Through Super-Sectional Tournament)

The fields in this form will accept a cursor and can be filled out prior to printing.

Important: Please complete this form as thoroughly as possible and FAX it to the IHSA Office at (309) 663-7479 before 9:00 a.m. on Tuesday, June 2 (Class 1A & 2A) or 9:00 a.m. on Tuesday, June 9 (Class 3A & 4A).

School Name					Clas	s O1A	0	2A (
Name	G	АВ	R	н	RBI	2B	3B	HR
-								
Your Team Totals	L							
Name	W-L	G	IP	Н	ER	ВВ	SO	



Girls Softball State Series



ILLINOIS HIGH SCHOOL ASSOCIATION
2715 McGraw Drive • Bloomington, IL 61704
• www.ihsa.org • Phone: 309-663-6377 • Fax: 309-663-7479 •

GAME TIMELINE

- Teams should arrive at least 45 minutes before the scheduled game time.
- In games that require a coin toss, the coin toss should be conducted at least one hour before the game or as soon as both teams arrive. Dugouts can be assigned prior to coin toss by tournament manager and do not need to be changed based upon home/visitor designation.
- Teams should use total control or whiffle balls for warm-ups prior to the start of games, especially if both teams are sharing a field prior to infield.

	Minutes Before Game
Gates Open	60
Warm-up (Both teams in the outfield or on adjacent fields)	45
Home Team Infield	30
Visitor Team Infield	20
Umpire Conference with Coaches at Home Plate	10
Introduction of Players & Coaches	5
National Anthem	2
Team take the field	0

State Final Student Media/Video Taping



Contact: Matt Troha • mtroha@ihsa.org • Phone: 309-663-6377 • Fax: 309-663-7479

STUDENT MEDIA CREDENTIALS FOR PARTICIPATING SCHOOLS

Congratulations on qualifying for an IHSA state final in a team sport. In order to provide the best possible coverage of this event for your school newspaper, yearbook and AV club, etc. you are entitled to have up to three students receive credentials to cover this event as official media members. In the event that you have less than three students, an adult sponsor may be included on this list. To apply for student media credentials, please have your Athletic Director or an individual involved with the aforementioned programs email Matt Troha (mtroha@ihsa.org) at the IHSA with the following information:

- 1) The names of individuals attending
- 2) Whether they are students or adults
- 3) If the attending individuals will serve as reporters, photographers, videographers, etc.

Student media who are registering for credentials are expected to maintain a level of professionalism while covering this event. That includes no cheering while in the press box or game coverage area. Proper attire is also required. Wearing school shirts and colors is acceptable, but students wearing face paint, costumes, carrying props, etc. will be required to change before receiving credential clearance.

The individual applying for student media credentials will receive specific information on credential pickup and media regulations at the event via email in the days leading up to the state final.

Please note that student media credentials are only available for state final events in team sports. Due to the sheer volume of schools who qualify in individual sports, our press facilities would be unable to accommodate student media from all participating schools in individual sports. Student media are also welcome to cover IHSA state final activities. Credentials are not required for these events, but please have your students check-in with state final personnel upon arrival for media coverage regulations.

VIDEO TAPING STATE FINALS FOR COACH FILM BREAKDOWN

Each school will be eligible to receive a pass for an individual attending the state final event to shoot game film that is for the sole purpose of being used by the coaching staff for postgame breakdown. Passes for videographers shooting highlight videos, documentaries, etc. should be included in student media application reference above. Additional passes for videotaping purposes will need to come from the allotment of state final passes given to school/head coach at or prior to the state final event.

To apply for a credential to shoot video, please have your Athletic Director email Matt Troha (mtroha@ihsa.org) at the IHSA with the name of the individual who will be taping and whether they are an adult or a student.

Please contact Matt Troha (309-663-6377) at the IHSA for any questions related to this document.

IHSA Replacement Pricing and Order Form for Additional State Series Awards

1.) Please print and complete this form with Official Representative Signature.

- 2.) Please fax or email completed form to Cheryl Lowery @ 309-663-7479 (clowery@ihsa.org).
- 3.) An invoice will be generated and emailed to the email address supplied, upon receipt of this form.
- 4.) School must remit payment with invoice to A & M Products (after verification of accuracy on the invoice).

This form is to be used only if the school is purchasing awards for one of the following reasons (check one):
Team Roster Exceeds the number allowed in the T&C's Coop School Dual Campus Lost-Replacement Broken-Replacement
Sport or Activity:
Gender: Girls Boys Co-Ed
Classification:
1A2A3A4A5A6A7A8A
A MUSIC SWEEPSTAKES ONLY (Indicate Classification: AA, A, B, C, D)
Level of Competition: Regional Sectional Super-Sectional State
Type of Award:
Team Plaque Team Trophy Medal/Medallion Sweepstakes Medallion Badminton Gold Shuttlecock and/or Riser Replacement Trophy Plate w/lasering Replacement Trophy Plate w/o lasering Bat, Tennis, Golf Club Replacement
Ind. Event Medals (indicate Event name): (ie: Pole Vault, Long Jump, Diving, 100-yd. Butterfly, Single, Doubles, 102lb., Speech: IE, etc.)
Ordered By (Print):
Job Title: Principal A.D. Off. Rep. Coach
School Name:
School Address:
City, Zip:
Email Address:
Official Representative Name (Printed):
Official Representative Signature:



IHSA Replacement Pricing and Order Form for Additional State Series Awards

- ◆ <u>Tournament Hosts DO NOT USE THIS FORM</u>. An order form for ties is located in the Manager's Section of the manual. **Do Not Use the form above**.
- ◆ Trophy Letters & Figurine Replacement: Schools who need replacement letters or figurine(s) for older model trophies, please contact A & M Products direct at 815-875-2667.

Contact A& M direct for pricing

- ♦ Gold State Champion-top figure (#1)
- ♦ Gold State Champion-side figure (#1)
- ♦ Gold State Runner-up-top figure (#1)
- ♦ Gold State Runner-up-side figure (#1)

- ♦ Gold State 3rd/4th Place-top figure (#1)
- ♦ State 3rd/4th Place Gold-side figure (#2)
- ♦ Gold Girls Soccer-side figure 3rd/4th (#3)
- ♦ Gold Music Lyre—side figure 3rd (#3)

Pricing for Schools (INCLUDING MUSIC SWEEPSTAKES):

Qty:	<u>Finish</u>	State Medallion	Reg./Sect Medal	Shipping
1-5	Goldtone (1st)	\$4.45	\$4.00	\$5.00
	Nickel Silver (2 nd)	\$4.95	\$4.50	
	Bronze (3 rd)	\$4.60	\$4.20	
6 – 12	Goldtone (1st)	\$4.20	\$3.75	\$7.00
	Nickel Silver (2 nd)	\$4.70	\$4.25	
	Bronze (3 rd)	\$4.35	\$3.90	
13 – 24	Goldtone (1st)	\$3.95	\$3.50	\$8.00
	Nickel Silver (2 nd)	\$4.45	\$4.00	
	Bronze (3 rd)	\$4.10	\$3.70	
25 or	Goldtone (1st)	\$3.70	\$3.25	\$9.00
more	Nickel Silver (2 nd)	\$4.20	\$3.75	
	Bronze (3 rd)	\$3.85	\$3.45	

Plaque/Trophy Pricing for Schools (Shipping included):

Regional Champion Plaque (AM-260)	\$ 52.00
Sectional and Super-Sectional Champion Plaque (AM-261)	\$ 68.00
Third/Fourth place trophy (AM-558)	\$154.00
Champion/Runner-Up (AM-557/AM-557-1)	\$161.00

Plate Replacement Pricing

Replacement Trophy Plate w/ lasering names \$30.00, plus \$10.00 shipping Replacement Black Plate for SF Trophy w/o lasering \$12.00, includes shipping Bat, Tennis, Golf Club Replacement for All Figurine \$16.00, includes shipping

Orders will only be processed by A&M Products upon Receipt of IHSA Invoice and Full School Payment. Please allow three (3) weeks for delivery. Thank you.



SCHOOL'S RESPONSIBILITY TO AN OFFICIAL PRIOR TO THE SEASON

- 1. Send a reminder card or email to the officials after you have them scheduled.
- 2. Reminder should include date of contest, time, level, location and sport.

Even though many schools and conferences have assignment chairpersons, sending a reminder is highly recommended. When an official does not show, people in your community won't know who the assignment chairperson is, but they do know the athletic director. **Avoid** embarrassment.

- 3. Have a standard wage scale set for your different sports and levels and a method in place to raise the pay periodically.
- **4.** If possible, let the working officials know who their partner(s) will be.
- 5. Hire police and security along with medical assistant or athletic trainer coverage for events whenever possible.
- **6.** Set a policy with your school board on fan, coach and player behavior.
- 7. Make sure all officials have a contract that is signed by your school—preferably by the principal or IHSA Official Representative.

SCHOOL'S RESPONSIBILITY TO AN OFFICIAL PRIOR TO THE CONTEST

- 1. Prior to the contest, provide the officials with directions and inform them of any special activities that might be occurring (i.e., Homecoming, Senior Night, etc.)
- 2. Give the official a number they can call in case of an emergency or postponement due to weather.
- **3.** Have competent workers assigned at all contests (scorers, announcers, chain crew, etc.). These people are of great assistance to the official during the contest.
- **4.** Have a host assigned to meet the officials as they arrive. The host should do the following for the officials:
 - A) Provide a reserved parking space.
 - **B)** Meet officials and take them to the dressing room.
 - **C)** Have refreshments available for halftime and postgame.
 - **D)** Ask for any additional needs.
 - E) Introduce the officials to those game workers pertinent to the contest (i.e., scorer, announcer, chain gang, etc.).
 - F) Get the proper pronunciation of officials' names so they are correct when given by the public address announcer.
- 5. Athletic director should discuss with the officials any special events, conference rules, national anthem time, etc. that would affect the game.
- **6.** Provide the officials with the name of the adult supervisor for that contest and where that person can be found in the event a challenging situation should occur.
- 7. Make officials aware of location of an athletic trainer or other first responders during the contest. Have a doctor on site when possible (especially at football contests).
- **8.** Make sure all bench personnel are properly attired.
- **9.** Do a check on game scoreboards and lighting systems prior to the game or contest.
- 10. Make sure the playing area is properly marked and meets National Federation guidelines for that contest.
- 11. Provide appropriate secured dressing area and hot water showering facilities.



Illinois High School Association

SCHOOL'S RESPONSIBILITY TO AN OFFICIAL DURING THE CONTEST

- 1. Insist coaches display good sportsmanship and are proper examples for your players and crowd.
- 2. Have your public address announcer or cheerleader read the IHSA sportsmanship statement and remain unbiased during contest.
- 3. Make sure the event supervisor understands the duties and responsibilities pertinent to that contest.
- **4.** Make sure the playing area is maintained during halftime of each contest. For wrestling, make sure the mat is properly cleaned and washed.
- 5. Help with adverse weather conditions; monitor accordingly.
- **6.** Make sure proper crowd control is visible and in place. Good administrative control can prevent difficult situations.
- 7. Observe the crowd during the contest and prevent any disturbances that may occur.
- **8.** Work with the official during the game regarding crowd control.
- **9.** Retrieve the game ball at the end of the contest.
- **10.** Escort the officials back to the dressing room at halftime and at the conclusion of the contest.

SCHOOL'S RESPONSIBILITY TO AN OFFICIAL AFTER THE CONTEST

- 1. Escort the officials safely back to the dressing room and parking lot.
- 2. Do not allow unauthorized persons in the dressing room after the game. This includes coaches.
- **3.** Have refreshments available for the officials after the contest.
- **4.** Be sure to thank the officials for their time and effort, regardless of the outcome of the game.
- 5. Make sure arrangements for paying the officials have been completed. It is preferable to pay the official the day of contest.
- **6.** Ensure that officials are not confronted by anyone after the contest.





Do What's Right! ► Sportsmanship ←

DWR! EXPECTATIONS

- * Represent your school and community favorably through positive interaction with opposing fans and players before, during, and after the competition.
- Use positive yells, chants, songs or gestures.
- Display modesty in victory and graciousness in defeat.
- Respect and acknowledge the integrity and judgment of officials.
- Exhibit positive behavior in both personal interaction and social media comments.

Acceptable Behavior...

- During the National Anthem, students, participants and fans should remove any hats, face the flag, not talk, place the right hand on the heart, and remain still until the end of the anthem.
- Applause during introduction of players, coaches and officials.
- Players shaking hands with opponents while both sets of fans recognize player's performance with applause.
- · Accept all decisions of the game officials.
- Spirit Participants lead fans in positive support.
- Handshakes between participants and coaches at the end of contests, regardless of the outcome.
- Treat competition as a game, not a war.
- Coaches/players search out opposing participants to recognize them for outstanding performance or coaching.
- Applause at the end of the contest for performance of all participants.
- Everyone showing concern for an injured player, regardless of the team.
- Encourage surrounding people to display sportsmanlike conduct.

Unacceptable Behavior...

- Disrespectful or derogatory yells, chants, songs or gestures.
- Booing or heckling an official's decision.
- Criticizing officials in any way; displays of temper with an official's call.
- Yells that antagonize opponents.
- Refusing to shake hands or give recognition for good performances.
- Blaming the loss of the game on officials, coaches or participants.
- Laughing or name calling to distract an opponent.
- Use of profanity or displays of anger that draw attention away from the game.
- Doing own yells instead of following the lead of spirit participants.



Emergency Action Plan (EAP)

In accordance with By-law 2.150, a school shall have on file for each student that participates (including practice) in interscholastic athletics a certificate of physical fitness issued by a licensed physician, physician's assistant or nurse practitioner as set forth in the Illinois State Statues not more than 395 days preceding any date of participation in any such practice, contest or activity. As this By-law addresses pre-participation certification only, there is not a guideline or By-law in place to address release to interscholastic activity following an injury, with the exception of head injury/concussion. With the understanding that schools throughout the state have different needs and services available to them, this document was produced to provide guidelines on an athlete's return to activity following an injury.

Each school should have a written Emergency Action Plan (EAP) in place to address medical emergencies among athletes, staff, officials, and spectators, regardless of severity, occurring during a practice or competition. The plan should also address severe weather, fire, electrical failure, bomb threat, criminal behavior, or other possible emergencies. This plan should be developed to address the unique needs of the individual sport and venue.

EAP's should consist of the following components:

- Personnel
- Communication
- Equipment
- Emergency Medical Care
- Player Medical Information
- Game-day Responsibilities (includes appropriate sideline preparedness)
- Catastrophic Incident Plan

While each school's sports medicine/medical service needs and availability are different, guidelines should also be developed to assist the coaching staff on what injuries should be allowed to return to competition without a medical release. It is not practical to identify every situation or injury; however the following guidelines should assist the school/coaching staff on determining if the athlete should be allowed to return to activity without a release.

- 1. No swelling or deformity.
- 2. No headache, nausea, blurred vision, tingling, numbness or sensory changes.
- 3. Symmetrical (equal to the other side) joint range on motion and strength.
- 4. Ability to bear weight, without a limp, if injury occurs to the lower body.
- 5. Ability to complete full functional sporting activities without compensation.

Please remember that the majority of high school athletes are a minor. If there is a question as to their injury and ability to participate, the parents/guardian should be consulted.

Athletes that are unable to meet the above criteria should be encouraged to seek medical treatment prior to return to interscholastic activity. Those athletes that seek medical treatment should be required to provide a written medical release indicating their ability to participate. Without obtaining this release, the school may assume legal liability if the athlete is allowed to participate in activities not permitted by their medical provider.

A proper plan establishes accountability, should be comprehensive, yet flexible, practical, and easily understood. The written EAP must be revised, approved, distributed, and should be rehearsed regularly prior to every athletic season. The athletic department, administration, and sports medicine team share the responsibility to establish, practice, and execute the EAP.

A sample venue-specific is included as a part of this document, which was developed from portions of the third and fourth editions of National Federation of State High School Associations Sports Medicine Handbook.

Click to download and save typeable form: http://www.ihsa.org/documents/forms/current/Emergency_Action_Plan_Form.pdf

Venue-Specific Action Plan

Illinois High School Association 2715 McGraw Dr., Bloomington, IL 61704

Phone: 309-663-6377 Fax: 309-663-7479

Open access gates

Designate individual to meet EMS at entrance

nel
nent Location On-Site
od-borne pathogens:
ater and towels:
ed necessary by local ations of available personnel:
cy medical personnel:
Scene: cess to athlete) determine breathing, consciousness, pulse status) to determine extent of injury/illness) h to summon help if needed: Call Athletic Training Room or Cell: e to the sick or injured athlete
n : ea

-25-

Heat Stress and Athletic Participation

Practices are conducted in very hot and humid weather in many parts of the United States. There are no excuses for heat stroke deaths if the proper precautions are taken. During hot weather, the athlete is subject to the following:

The following is by Dr. Frederick O. Mueller, University of North Carolina

Heat Cramps - painful cramps involving abdominal muscles and extremities caused by intense, prolonged exercise in the heat and depletion of salt and water due to profuse sweating.

Heat Syncope - weakness, fatigue and fainting due to loss of salt and water in sweat and exercise in the heat. Predisposes to heatstroke.

Heat Exhaustion (Water Depletion) - excessive weight loss, reduced sweating, elevated skin and core body temperature, excessive thirst, weakness, headache and sometimes unconsciousness.

Heat Exhaustion (Salt Depletion) - exhaustion, nausea, vomiting, muscle cramps, and dizziness due to profuse sweating and inadequate replacement of body salts.

Heat Stroke - an acute medical emergency related to thermoregulatory failure. Associated with nausea, seizures, disorientation, and possible unconsciousness or coma. It may occur suddenly without being preceded by any other clinical signs. The individual is usually unconscious with a high body temperature and a hot dry skin (heatstroke victims, contrary to popular belief, may sweat profusely).

It is believed that the above mentioned heat stress problems can be controlled provided certain precautions are taken. According to the American Academy of Pediatrics Committee on Sports Medicine, heat related illnesses are all preventable. (Sports Medicine: Health Care for Young Athletes, American Academy of Pediatrics, 1991). The following practices and precautions are recommended:

- 1. Each athlete should have a physical examination with a medical history when first entering a program and an annual health history update. History of previous heat illness and type of training activities before organized practice begins should be included. State High School Association's recommendations should be followed.
- 2. It is clear that top physical performance can only be achieved by an athlete who is in top physical condition. Lack of physical fitness impairs the performance of an athlete who participates in high temperatures. Coaches should know the **physical condition** of their athletes and set practice schedules accordingly.
- 3. Along with physical conditioning, the factor of acclimatization to heat is important. Acclimatization is the process of becoming adjusted to heat and it is essential to provide for **gradual acclimatization to hot weather**. It is necessary for an athlete to exercise in the heat if he/she is to become acclimatized to it. It is suggested that a graduated physical conditioning program be used and that 80% acclimatization can be expected to occur after the first 7-10 days. Final stages of acclimatization to heat are marked by increased sweating and reduced salt concentration in the sweat.
- 4. The old idea that water should be withheld from athletes during workouts has no scientific foundation. The most important safeguard to the health of the athlete is the replacement of water. Water must be on the field and readily available to the athletes at all times. It is recommended that a minimum of 10-minutes should be scheduled for a water break every half hour of heavy exercise in the heat. Water should be available in unlimited quantities. Check and be sure athletes are drinking the water. Cold water is preferable. Drinking ample water before practice or games has also been found to aid performance in the heat.
- 5. Salt should be replaced daily. Modest salting of foods after practice or games will accomplish this purpose. Salt tablets are not recommended. Attention must be directed to replacing water fluid replacement is essential.
- 6. Cooling by evaporation is proportional to the area of the skin exposed. In extremely hot and humid weather reduce the amount of clothing covering the body as much as possible. **Never use rubberized clothing.**
- 7. Athletes should weigh each day before and after practice and **weight charts checked**. Generally a 3 percent weight loss through sweating is safe and over a 3 percent weight loss is in the danger zone. Over a 3 percent weight loss the athlete should not be allowed to practice in hot and humid conditions. Observe the athletes closely under all conditions. Do not allow athletes to practice until they have adequately replaced their weight.
- 8. Observe athletes carefully for signs of trouble, particularly athletes who lose significant weight and the eager athlete who constantly competes at his/her capacity. Some trouble signs are nausea, incoherence, fatigue, weakness, vomiting, cramps, weak rapid pulse, visual disturbance and unsteadiness.
- 9. Teams that encounter hot weather during the season through travel or following an unseasonably cool period should be physically fit but will not be environmentally fit. Coaches in this situation should follow the above recommendations and substitute more frequently during games.
- 10. Know what to do in case of an emergency and have your emergency plans written with copies to all your staff. Be familiar with immediate first aid practice and prearranged procedures for obtaining medical care, including ambulance service.

HEAT STROKE: THIS IS A MEDICAL EMERGENCY - DELAY COULD BE FATAL. Immediately cool body while waiting for transfer to a hospital. Remove clothing and place ice bags on the neck, in the axilla (armpit), and on the groin area. An increasing number of medical personnel are now using a treatment for heat illness that involves applying either alcohol or cool water to the victim's skin and vigorously fanning the body. The fanning causes evaporation and cooling. (Source - the First Aider - September 1987)

HEAT EXHAUSTION: OBTAIN MEDICAL CARE AT ONCE. Cool body as you would for heat stroke while waiting for transfer to hospital. Give fluids if athlete is able to swallow and is conscious.

SUMMARY: The main problem associated with exercising in the hot weather is water loss through sweating. Water loss is best replaced by allowing the athlete unrestricted access to water. Water breaks two or three times per hour are better than one break an hour. Probably the best method is to have water available at all times and to allow the athlete to drink water whenever he/she needs it. Never restrict the amount of water an athlete drinks, and be sure the athletes are drinking the water. The small amount of salt lost in sweat is adequately replaced by salting food at meals. Talk to your medical personnel concerning emergency treatment plans.

Managing Heat and Heat Illness

These guidelines represent minimum standards that IHSA member schools should follow for athletic competitions. Schools with more restrictive guidelines are not expected to modify any pre-existing guidelines in order to meet this policy. These guidelines will be used by managers or their designees at all IHSA state series events when the Wet Bulb Globe Temperature (WBGT) is above 80 degrees Fahrenheit. State series tournament managers will make the decisions to suspend and resume activity in accordance with these guidelines using those devices or systems usually used at the state series venue/site.

 Thirty minutes prior to the start of an activity, and again 60 minutes after the start of the activity, temperature and humidity readings will be taken at the site of the activity. Using a Wet Bulb Globe Thermometer is recommended, although a conversion to WBGT can be made from air temperature and relative humidity using chart 2. Record the readings in writing and maintain the information in files of the tournament manager and/or host school administration. Tournament managers may designate someone other than themselves to take these readings.

Use the Table 1 (see below) with an on-site WBGT reading for appropriate exercise modifications during exercising in the heat:

Table 1 (all temperature readings as measured by WBGT)

a. ≤79.9 degrees F as measured by WBGT

- i. All sports
 - 1. Provide ample amounts of water. This means that water should always be available and athletes should be able to take in as much water as they desire.
 - 2. Optional water breaks every 30 minutes for 10 minutes in duration. Coordinate breaks with assigned contest officials.
 - 3. Ice-down towels for cooling.
 - 4. Watch/monitor athletes carefully for necessary action.

b. 80.0-84.5 degrees F as measured by WBGT

- i. All sports
 - 1. Provide ample amounts of water. This means that water should always be available and athletes should be able to take in as much water as they desire.
 - 2. Optional water breaks every 30 minutes for 10 minutes in duration. Coordinate breaks with assigned contest officials
 - 3. Provide cooling stations using methods such as ice towels.
 - 4. Watch/monitor athletes carefully for necessary action
- ii. Contact sports and activities with additional protective equipment (in addition to the above measures)
 - 1. Helmets and other possible equipment removed while not involved in contact.
- iii. Reduce time of outside activity. Consider postponing activity to later in the day.
- iv. Recheck air temperature and humidity every 30 minutes to monitor for increased heat conditions or sooner if personnel on the field suspects potential heat stress.

c. 84.6-87.5 degrees F as measured by WBGT

- i. All sports
 - 1. Provide ample amounts of water. This means that water should always be available and athletes should be able to take in as much water as they desire.
 - 2. Schedule at least 4 separate 4:00 breaks within each hour, or a 10:00 break every 30:00 of training or competi-
 - 3. Coordinate breaks with assigned contest officials.
 - 4. Have cooling stations for before, during, and after exercise/training/competition.
 - 5. Watch/monitor athletes carefully for necessary action
 - 6. Reduce time of outside activity as well as indoor activity if air conditioning is unavailable.
 - 7. Consider postponing activity to later in the day or another day (with approval from IHSA Administration)
 - 8. If practicing, maximum of 2 hours of training/practice while temperature is in this range.

- ii. Contact sports and activities with additional protective equipment (in addition to the above measures)
 - 1. Helmets and other possible equipment removed if not involved in activity or necessary for safety. If necessary for safety, suspend activity.
- iii. Recheck air temperature and humidity every 30 minutes to monitor for increased heat conditions.

d. 87.6-89.9 degrees F as measured by WBGT

- . All sports
 - 1. Provide ample amounts of water. This means that water should always be available and athletes should be able to take in as much water as they desire.
 - 2. Schedule at least 4 separate 4:00 breaks within each hour, or a 10:00 break every 30:00 of training or competition.
 - 3. Coordinate breaks with assigned contest officials.
 - 4. Have cooling stations for before, during, and after exercise/training/competition.
 - 5. Watch/monitor athletes carefully for necessary action
 - 6. Reduce time of outside activity as well as indoor activity if air conditioning is unavailable.
 - 7. Consider postponing activity to later in the day or another day (with approval from IHSA Administration)
 - 8. If practicing, maximum of 1 hour of training/practice while temperature is in this range.
- Contact sports and activities with additional protective equipment (in addition to the above measures)
 - 1. Helmets and other possible equipment removed if not involved in activity or necessary for safety. If necessary for safety, suspend activity.
- iii. Recheck air temperature and humidity every 30 minutes to monitor for increased heat conditions.

e. 90 degrees F as measured by WBGT

- i. All sports
 - 1. No training/competition
 - 2. Cancel and/or postpone activity to cooler time of the day

NOTE: While most attention will be given to outdoor sports in the fall and spring, indoor venues/facilities (gymnasiums, wrestling rooms, and swimming/diving facilities) that are not air conditioned should not be neglected for the purposes of this policy. Additionally, sometimes conditions will vary for different aspects of the same competition. For example, one part of a cross-country course may be hotter or more humid than other parts. The best course of action for managers is to take a WBGT reading at the place of the most severe conditions.

Table 2. Estimate WBGT from ambient temperature and relative humidity assuming full sun conditions

								We	t Bull	o Glo	be Te	empe	ratur	e (W	BGT)	from	Temp	erat	ure a	nd Re	lative	e Hun	nidity	,								
	Temperature in Degrees Fahrenheit 68.0 69.8 71.6 73.4 75.2 77.0 78.8 80.6 82.4 84.2 86.0 87.8 89.6 91.4 93.2 95.0 96.8 98.6 100.4 102.2 104.0 105.8 107.6 109.4 111.2 113.0 114.8 116.6 118.4 120.2 1																															
		68.0	69.8	71.6	73.4	75.2	77.0	78.8	80.6	82.4	84.2	86.0	87.8	89.6	91.4	93.2	95.0	96.8	98.6	100.4	102.2	104.0	105.8	107.6	109.4	111.2	113.0	114.8	116.6	118.4	120.2	122.0
	0	59.0	60.8	60.8	62.6	64.4	64.4	66.2	66.2	68.0	68.0	69.8	71.6	71.6	73.4	73.4	75.2	75.2	77.0	77.0	78.8	80.6	80.6	82.4	82.4	84.2	84.2	86.0	87.8	87.8	89.6	89.6
	5	60.8	60.8	62.6	64.4	64.4	66.2	66.2	68.0	69.8	69.8	71.6	71.6	73.4	75.2	75.2	77.0	78.8	78.8	80.6	80.6	82.4	84.2	84.2	86.0	87.8	87.8	89.6	91.4	91.4	93.2	95.0
	10	60.8	62.6	62.6	64.4	66.2	66.2	68.0	69.8	69.8	71.6	73.4	73.4	75.2	77.0	77.0	78.8	80.6	80.6	82.4	84.2	86.0	86.0	87.8	89.6	89.6	91.4	93.2	95.0	96.8	96.8	98.6
	15	62.6	62.6	64.4	66.2	66.2	68.0	69.8	69.8	71.6	73.4	73.4	75.2	77.0	78.8	78.8	80.6	82.4	84.2	84.2	86.0	87.8	89.6	91.4	91.4	93.2	95.0	96.8	98.6	100.4	102.2	
	20	62.6	64.4	64.4	66.2	68.0	69.8	69.8	71.6	73.4	75.2	75.2	77.0	78.8	80.6	80.6	82.4	84.2	86.0	87.8	89.6	89.6	91.4	93.2	95.0	96.8	98.6	100.4	102.2			
_	25	64.4	64.4	66.2	68.0	68.0	69.8	71.6	73.4	75.2	75.2	77.0	78.8	80.6	82.4	82.4	84.2	86.0	87.8	89.6	91.4	93.2	95.0	96.8	98.6	100.4	102.2					
Relative	30	64.4	66.2	68.0	68.0	69.8	71.6	73.4	73.4	75.2	77.0	78.8	80.6	82.4	84.2	84.2	86.0	87.8	89.6	91.4	93.2	95.0	96.8	98.6	102.2							
ati	35	64.4	66.2	68.0	69.8	71.6					78.8		82.4	84.2	86.0	87.8	89.6	91.4	93.2	95.0	96.8	98.6	100.4	102.2								
<u>a</u>	40	66.2	68.0	69.8			73.4			78.8	80.6	82.4	84.2	86.0	87.8	89.6	91.4	93.2	95.0			100.4	102.2									
Ę	45	66.2	68.0		71.6		75.2	77.0		80.6	80.6	82.4	84.2	86.0	89.6	91.4	93.2	95.0	96.8		100.4											
nid.	50	68.0								80.6	82.4	84.2	86.0	87.8	91.4	93.2	95.0			102.2												
₹	55	68.0	69.8	71.6			77.0	78.8		82.4	84.2	86.0	87.8	89.6	93.2	95.0	96.8		100.4							WBGT	> 104					
Humidity (%)	60	69.8					1 01 0	80.6		84.2	86.0	87.8	89.6	91.4	95.0	96.8	98.6	100.4														
-	65	69.8		73.4			78.8	80.6	82.4	84.2	87.8	89.6	91.4	93.2	96.8		100.4															
	70	71.6	_	_	_						87.8	91.4				100.4	102.2															
	75	71.6	_	75.2			80.6	84.2		87.8	89.6	91.4	95.0	96.8		102.2																
	80	73.4		77.0	_		82.4	84.2		89.6	91.4	93.2	96.8	98.6																		
	85	73.4		77.0			84.2	86.0	-	89.6		95.0			102.2																	
	90			78.8	9.515			87.8			9.91.0		98.6	102.2																		
	95	75.2	_	78.8			86.0	87.8			95.0																					
	100	75.2	_	_	_	_	_		_	_	96.8	_				and hur	of the same		ada ta a		6 - IV	1.7	d - Make									

Cooling Methods Due to Heat Related Illness

Exertional heat stroke (EHS) is relatively uncommon among exercise associated medical conditions, but is a frequent cause of exercise related death. The majority of evidence shows that early institution of body cooling is the most effective method of decreasing mortality in EHS. The following contains recommendations regarding the methods of body cooling, including tubs, ice bags, iced towels (towels with water that have been frozen) water, fans, and shade. The recommendations are classified as essential (foundational to the implementation of treatment, should have resources and personnel directed towards implementation), and desirable (important in maximal implementation, should have resources and personnel directed towards implementation as budget and resources allow). The recommendations are only guidelines, are not intended as a standard of care, and should not be considered as such. These guidelines should only be considered in the care of athletes who can be expected to be at risk of EHS due to the sport or the environmental situation of the activity. Sports especially at risk include football with and without equipment, soccer, and long distance track. Other sports and activities, such as cycling, golf, baseball, tennis, track and field, and band, may also be at risk due to long duration exposure to extreme environmental conditions.

It is essential that member schools and school administrators/officials:

- Establish a written plan coordinated with local EMS for emergency treatment of EHS that includes transport to a hospital and conduct drills in the implementation of the plan as practicable.
- Know how to assess environmental conditions and determine when extreme conditions exist.
- Identify a specific spot at the athletic facility that has shade.
- Have immediate access to ice and bags to contain ice.
- Have access to water, and provide water breaks as outlined in the IHSA Managing Heat and Humidity Policy.
- Know the most effective sites for application of ice to the body.
- Obtain and use, when environmental conditions are determined to be extreme, a tub or pool, filled with water and ice before activity begins, to be used in body immersion for maximal cooling, and have personnel trained in this technique.

It is desirable that member schools and school administrators/officials:

- Have a certified athletic trainer (ATC) on staff, as budget and resources allow, to develop and implement these guidelines.
- Have immediate access to water.
- Provide shade breaks.
- Provide fans when environmental conditions are determined to be extreme.
- Have close access to an air conditioned room.
- Have access to and use iced towels that can be rotated to appropriate areas of the body, including the axilla, groin, and back
 of the neck.

Resources

- 1. Procedure for Avoiding Heat Injury/Illness through Analysis of Heat Index and Restructuring of Activities and Recommendations for Cooling Methods Due to Heat Related Illness. Kentucky Medical Association/Kentucky High School Athletic Association. 2010
- 2. Binkley HM et al. NATA Position statement: Exertional heat illness. J Ath Training 2002; 37: 329-343.
- 3. Casa DJ et al. Survival strategy: Acute treatment of exertional heat stroke. J Strength Conditioning Res 2006; 20: 462.
- 4. Armstrong LE et al. *ACSM position stand: Exertional heat illness during training and competition.* Med Sci Sports Exerc 2007; 41: 556-572.
- 5. Model Policy for Managing Heat & Humidity. Michigan High School Athletic Association. 2013.

IHSA Severe Weather Safety Guidelines

To be used during any IHSA state series contest

When thunder is heard, or a cloud-to-ground lightning bolt is seen, the thunderstorm is close enough to strike your location with lightning. Take shelter immediately.

Lightning is one of the most consistent and underrated causes of weather-related deaths or injury in the United States. Nearly all lightning-related injuries occur between the months of May and September and between the hours of 10:00 a.m. and 7:00 p.m. Therefore, the greatest concern for injuries in an outdoor contest appears to be during that time, though it can happen any time of year.

It is essential that local managers, competing schools, and contest officials establish dialogue in advance of contests or events to ensure that all involved are aware of what the plan will be in determining whether or when to suspend play. Local managers are encouraged to share their plan with competing schools and assigned contest officials prior to the start of the tournament/event.

If competing schools have portable devices they will be bringing to a contest/event and/or have specific policy or directions from their administration that they must follow, the school must communicate those to the tournament manager. Tournament managers must know the policies of each school assigned to their tournament or event prior to its start.

PROACTIVE PLANNING

- 1) Assign staff to monitor local weather conditions before and during practices and contests
- 2) Develop an evacuation plan, including identification of appropriate nearby safer areas and determine the amount of time needed to get everyone to a designated safer area:
 - a. A designated safer place is a substantial building with plumbing and wiring where people live or work, such as a school, gymnasium or library. An alternate safer place from the threat of lightening is a fully enclosed (not convertible or soft top) metal car or school bus.
- 3) Develop criteria for suspension and resumption of play:
 - a. When thunder is heard, or lightning is seen*, the leading edge of the thunderstorm is close enough to strike your location with lightening. Suspend play for at least 30 minutes and vacate the outdoor activity to the previously designated safer location immediately.
 - b. 30 minutes rule. Once play has been suspended, wait at least 30 minutes after the last thunder is heard or lightning is witnessed* prior to resuming play.
 - c. Any subsequent thunder or lightning* after the beginning of the 30-minute count will reset the clock and another 30-minute count should begin.
 - d. When lightning-detection devices or mobile phone apps are available, this technology could be used to assist in making a decision to suspend play if a lightning strike is noted to be within 10 miles of the event location. However, you should never depend on the reliability of these devices and, thus, hearing thunder or seeing lightning* should always take precedence over information from a mobile app or lightning-detection device.
 - *- At night, under certain atmospheric conditions, lightning flashes may be seen from distant storms. In these cases, it may be safe to continue an event. If no thunder can be heard and the flashes are low on the horizon, the storm may not pose a threat. Independently verified lightning detection information would help eliminate any uncertainty.
- 4) Review the lightning safety policy annually with all administrators, coaches and game personnel and train all personnel.
- 5) Inform student-athletes and their parents of the lightning policy at start of the season.

EVACUATION PLAN

Safe Areas: All personnel, athletes and spectators should be clearly informed of available safe structures or shelters in the event a thunderstorm approaches. A safe structure is any fully enclosed building frequently used by people. In absence of that – athletes and spectators should go to any vehicle with a hard metal roof. Roll up the windows and do not touch the sides of the vehicle. If no safe structure or vehicle is available, find a thick grove of small trees surrounded by taller trees or a dry ditch. Assume a crouched position on the ground with only the balls of your feet touching the ground. Wrap your arms around your knees and lower your head. Minimize contact to the ground since lightning often travels through the ground.

Avoid: Tall trees or objects like light poles or flagpoles, individual trees, standing pools of water and open fields. Also avoid being the highest object on the field. Do not take shelter under trees. Avoid bathrooms if another building is available, and do not use a land-line telephone. A cellular phone or portable phone is a safe alternative if in a secure shelter or vehicle.

Resuming Activity: The NSSL (National Severe Storms Laboratory) recommends that everyone should wait at least 30 minutes after the last flash of lightning or sound of thunder before returning to the field or activity.

Sports Medicine



ILLINOIS HIGH SCHOOL ASSOCIATION 2715 McGraw Drive • Bloomington, IL 61704

• www.ihsa.org • Phone: 309-663-6377 • Fax: 309-663-7479 •

IHSA Protocol for Implementation of NFHS Sports Playing Rule for Concussions

"Any athlete who exhibits signs, symptoms, or behaviors consistent with a concussion (such as loss of consciousness, headache, dizziness, confusion, or balance problems) shall be immediately removed from the contest and shall not return to play until cleared by an appropriate health care professional."

The above language, which first appeared in all National Federation sports rule books for the 2010-11 school term, reflects a strengthening of rules regarding the safety of athletes suspected of having a concussion, but not a revision in primary responsibilities in these areas. Previous rules required officials to remove any athlete from play who was "unconscious or apparently unconscious." This revised language reflects an increasing focus on safety, given that the vast majority of concussions do not involve a loss of consciousness. However, the revised language does not create a duty that officials are expected to perform a medical diagnosis. The change in rule simply calls for officials to be cognizant of athletes who display signs, symptoms, or behaviors of a concussion from the lists below and remove them from play.

NOTE: The persons who should be alert for such signs, symptoms, or behaviors consistent with a concussion in an athlete include appropriate health-care professionals, coaches, officials, parents, teammates, and, if conscious, the athlete him/herself.

Definition of a Concussion

A concussion is a traumatic brain injury that interferes with normal brain function. An athlete does not have to lose consciousness (be "knocked out") to have suffered a concussion.

Behavior or signs observed indicative of a possible concussion

- Loss of consciousness
- Appears dazed or stunned
- · Appears confused
- Forgets plays
- · Unsure of game, score, or opponent
- Moves clumsily
- · Answers questions slowly
- Shows behavior or personality changes
- · Can't recall events prior to or after the injury

Symptoms reported by a player indicative of a possible concussion

- Headache
- Nausea
- Balance problems or dizziness
- · Double or fuzzy vision
- · Sensitivity to light or noise
- Feeling sluggish
- Feeling foggy or groggy
- Concentration or memory problems
- Confusion

This protocol is intended to provide the mechanics to follow during the course of contests/matches/events when an athlete sustains an apparent concussion. In accordance with the Youth Sports Concussion Safety Act, appropriate health care professionals are defined as: physicians licensed to practice medicine in all its branches in Illinois, certified athletic trainers, advanced practice nurses (APN) and physician assistants (PA).

- 1. During the pre-game conference of coaches and officials, the official shall remind the head coaches that a school-approved appropriate health care professional (who meets the description above) will need to clear for return to play any athlete removed from a contest for an apparent head injury.
- 2. The officials will have no role in determining concussion other than the obvious situation where a player is unconscious or apparently unconscious as is provided for under the previous rule. Officials will merely point out to a coach that a player is apparently injured and advise the coach that the player should be examined by the school-approved health care provider.
- 3. If it is confirmed by the school's approved health care professional that the student did not sustain a concussion, the head coach may so advise the officials during an appropriate stoppage of play and the athlete may re-enter competition pursuant to the contest rules.
- 4. Otherwise, if an athlete cannot be cleared to return to play by a school-approved health care professional as defined in this protocol, that athlete may not be returned to competition that day and is then subject to his or her school's Return to Play (RTP) protocols before the student-athlete can return to practice or competition.
- 5. Following the contest, a Special Report shall be filed by the contest official(s) with the IHSA Office through the Officials Center.
- 6. In cases where an assigned IHSA state finals event medical professional is present, his/her decision to not allow an athlete to return to competition may not be over-ruled.

Additional information regarding concussion has been made available to IHSA member schools and licensed officials and can be accessed on the IHSA Sports Medicine website at http://www.ihsa.org/Resources/SportsMedicine.aspx.

Sports Medicine



ILLINOIS HIGH SCHOOL ASSOCIATION
2715 McGraw Drive • Bloomington, IL 61704
• www.ihsa.org • Phone: 309-663-6377 • Fax: 309-663-7479 •

Concussion Information

Return to Play (RTP) and Return to Learn (RTL)

Background: With the start of the 2010-11 school term, the National Federation of State High School Associations (NFHS) implemented a new national playing rule regarding potential head injuries. The rule requires "any player who exhibits signs, symptoms, or behaviors consistent with a concussion (such as loss of consciousness, headache, dizziness, confusion, or balance problems) shall be immediately removed from the game and shall not return to play until cleared by an appropriate health care professional." In applying that rule in Illinois, it has been determined that only certified athletic trainers, advanced practice nurses (APN), physician's assistants (PA) and physicians licensed to practice medicine in all its branches in Illinois can clear an athlete to return to play the day of a contest in which the athlete has been removed from the contest for a possible head injury.

In 2015, the Illinois General Assembly passed the Youth Sports Concussion Safety Act, and this legislation, among other items, required schools to develop Concussion Oversight Teams and create Return to Play (RTP) and Return to Learn (RTL) protocols that student-athletes must meet prior to their full return to athletic or classroom activity

Mandatory Concussion Education

Required concussion education for all athletic coaches and marching band directors is another component of the Youth Sports Concussion Safety Act passed by the Illinois General Assembly in the fall of 2015.

The IHSA program includes two video presentations and other supplementary materials that ALL high school athletic coaches, marching band directors, and Concussion Oversight Team members need to review prior to taking a required exam over the curriculum. Individuals will be required to demonstrate proficiency on the exam by scoring at least 80% in order to serve as an athletic coach or marching band director at an IHSA member school.

The program offers training in the subject matter of concussions, including evaluation, prevention, symptoms, risks, and long-term effects. Coaches will be able to access the program after logging into the IHSA Schools Center and clicking on the "CON" tab, which will be located under the 'Departments' heading on the Schools Center homepage.

For more information on the Youth Sports Concussion Safety Act, including specific requirements of the law and other concussion education providers besides IHSA, individuals can access Sports Medicine resources on the IHSA website at http://www.ihsa.org/Resources/SportsMedicine.aspx.

For those first adopters of this training, new curriculum from the IHSA/IESA is expected to be released in March of 2018 so those whose training will expire in 2018 will be able to remain in compliance with the law.



Unmanned Aerial Vehicle (Drone) Policy

For IHSA Tournaments

Effective February 18, 2015

The use of unmanned aerial vehicles ("UAV"), also known as drones, is prohibited for any purpose by any persons at IHSA tournament venues. Tournament management shall refuse admission or entry to anyone attempting to use a UAV; and if necessary, tournament management shall remove anyone attempting to use a UAV and/or confiscate the UAV until the event has been completed.

For purposes of this policy, a UAV is any aircraft without a human pilot aboard the device.

An exception to this policy may be made in specific cases for IHSA broadcast partners, provided the management of the tournament facility permits the presence of UAVs for broadcast purposes under the control of the IHSA.

IHSA Licensed Vendor



www.ihsa.org
 Phone: 309-663-6377
 Fax: 309-663-7479

School Information:

Please read the entire Trademark Use and Royalty Policy for full disclosures.

- By virtue of membership, schools are granted a license to use the IHSA Trademarks on or in connection with IHSA State Series Events. Member schools may produce their own programs or merchandise in accordance with the terms of the Trademark Use and Royalty Policy.
- Any writing or merchandise produced in connection with IHSA State Series Events must conspicuously display the IHSA name and at least one logo.
- Member schools contracting with an outside vendor to have programs or merchandise produced in connection with IHSA State Series Events are required to use IHSA licensed vendors.
- Member schools advancing to an IHSA State Final and choosing to have merchandise produced in connection with that event, must use Minerva Sportswear. The IHSA has a contract with this company to be the exclusive IHSA State Final Merchandise Vendor.
- A member school may use any IHSA Licensed Vendor. To see the approved list, visit the IHSA website at http://www.ihsa.org/Resources/Merchandise/LicensedVendors.aspx.

Vendor Information:

Please read the entire Trademark Use and Royalty Policy for full disclosures.

- Any printed material or merchandise produced in connection with IHSA State Series Events, must conspicuously display the IHSA name and at least one logo.
- IHSA marks and logos can only be utilized by those who are granted a license by the IHSA.
- Member schools contracting with an outside vendor to have programs or merchandise produced in connection with IHSA State Series Events must
 use an approved IHSA licensed vendor.
- IHSA licensed vendors can sell licensed material to any IHSA member school.
- IHSA licensed vendors cannot produce merchandise in conjunction with an IHSA State Final. The IHSA has an exclusive State Final Merchandise Vendor contract.
- Licensed publication vendors pay the IHSA a 5% royalty of gross advertising sales, and licensed merchandise vendors pay the IHSA an 8% royalty of gross merchandise sales (based on sale of the finished product) Royalty Report.
- For unlimited events, vendors can be licensed by the IHSA and utilize the IHSA name and logos for an entire year for a \$500 annual fee; or
- For limited events, vendors can be licensed by the IHSA and can utilize the IHSA name and logos for a single event, up to three events in a year, for \$50 per event or \$100 for three events.

Applying to be an IHSA Licensed Vendor (unlimited events):

- 1. Submit a completed Licensed Vendor Application for approval;
- 2. Once approved, sign the IHSA Vendor License Agreement; and
- 3. Pay the annual licensing fee of \$500.

Applying to be an IHSA Licensed Vendor (limited events):

- 1. Contact the IHSA office for approval:
- Once approved, sign the IHSA Limited Use Vendor License Agreement; and
- 3. Pay the single event fee of \$50 or \$100 for three events.

For additional information regarding Licensing and Royalty, contact Tammy Craig at 309-663-6377, or visit the IHSA website at http://www.ihsa.org/Resources/Merchandise/LicensedVendors.aspx.

Royalty Report: For a downloadable pdf of the Royalty Report go to http://www.ihsa.org/documents/forms/State_Tournament_Series_Royalty_Report.pdf

Link to typeable and printable pdf form for IHSA Pass Gate: http://www.ihsa.org/documents/forms/General_Pass_Gate_List.pdf

SAMPLE FORM



IHSA Pass Gate List

Illinois High School Association 2715 McGraw Dr., Bloomington, IL 61704 Phone: 309-663-6377

The fields in this form will accept a cursor and can be filled out prior to printing.

Fax: 309-663-7479

The following are the only persons representing a member school to be admitted free to this contest. The top eight (8) categories will be admitted for the entire tournament. Rostered players will only be admitted accompanied by the coach.

Participating schools must complete this form and return it to the tournament manager prior to the start of the event.

Sport/Activity:				
Host School:				
Level of Contes	st:			
Your School:				
The top four (4) are a	allowed to have one (1) gues	. Guests 1-3 must arrive with	administrator. Guest 4 may	arrive late.
Administration				
1.				
2.				
3.				
4. Head Vars	ity Coach		Gues	st
The remaining	coaches, etc. are allo	ed entry into the tou	rnament but are <u>not</u>	permitted a guest.
5. Assistant (Coach			
6. Assistant (
7. Assistant (
8. Assistant (
9. Manager				
10. Scorekeep	er			
11. Video/Can	nera Operator			
12. Bus Driver				
13. Athletic Tr	ainer			
14. All rostere	ed players according to	he terms and conditions		
	All other represe	tatives from your sch	ool must pay to atter	nd an IHSA tournament.
	In case of e	mergency or need to	communicate change	es to your school:
Contact Person:			Contact Person:	
Cell Phone:			Cell Phone:	
Email:			Email:	

Girls Softball Managers Checklists

REGIONAL MANAGERS ONLY **ALL MANGERS:** REGIONAL-SECTIONAL-SUPER-SECTIONAL 1. As soon as possible after receiving the Regional Assignments, please contact all of the schools in your Facilities Regional, Information provided should include the follow-Field (filled in, weeded, grass proper length, bases level), required Double First-Base (NFHS Rule 1-2-1) ing: Place and time of games Fence (checked for holes through or under) Directions to the game site Add bleachers, if needed Remind coaches to review the Terms and Conditions Check light bulbs on scoreboard Remind coaches of the IHSA adoptions which apply Check PA system for working condition Music for pre-game, between innings and between also in the state series Direct coaches to the game timeline _Contact Assigned Officials Copy required PA Announcements from IHSA Office for local announcer (downloadable) Post-Game CD Player or MP3 Player (for National Anthem and ScoreZone Report entered online on the IHSA website other uses) Clear parking area for event date immediately following the game ScoreZone and other results emailed to local media Extra garbage cans around field for spectators Financial Report completed in the IHSA Schools **Restroom Facilities** Determine infield crew Center site Remind Regional Final Winner to enter their team Press Coverage area set up data form information and upload all photos online on Secure AED the IHSA website **Sports Information SECTIONAL MANAGERS ONLY** Press Coverage Area Photographer Area and regulations Designated Media Area (NFHS rule change outside Post-Game ScoreZone Report entered online on the IHSA website playing area) immediately following the game Contact local Newspapers (pre-tournament publicity Requested results to local media and coverage needs) Financial Report completed and sent to the IHSA **Contact Schools** Contact local radio and television stations (pre-tour-Office Remind Sectional Final Winner to enter their team nament publicity and coverage needs) data form information and upload all photos online on Collect team rosters, pictures and other pertinent the IHSA website information for programs Designate person responsible to enter ScoreZone SUPER-SECTIONAL MANAGERS ONLY Reports on IHSA website immediately after game Post-Game Umpires Remind Super-Sectional Final Winner to submit Up-Locker Room Area Assignments To-Date Stats to IHSA Office by 9:00 a.m. June 2 Schedule Assignments (Class 1A & 2A), June 9 (Class 3A & 4A) Get phone numbers in case of rain Financial Report completed in the IHSA Schools Concession Stand Center site Coordinate Workers Menu

_Cash Box Garbage Cans

5.	Signs		GAME DAY
	IHSA Signs (as required or provided)		
	Ticket Price Signs	1.	Field/Equipment
	Concession Signs		Line the Field
	Team Seating Locations		Rakes Available
	Restroom Signs		Scoreboard turned on
	Parking		Scoresheets and pencils available
	-		PA System hooked up
6.	Ticket Sales (sold through 4 innings)		Baden Game balls including extra
	Workers Hired		Wet rags for balls
	Cash Box with change		Diamond Dry (or other)
	Set-up and take down schedule		Coin for flip
			Raise American Flag
7.	Trainer		Tape or CD of National Anthem
	Pre-game Schedule		Tapo of ob of National Anthoni
	Phone Number of Hospital and Ambulance Service	2.	Tournament Game Schedule (See Managers Manual)
	Training Room Open and Location	۷.	Game 1: Pre-Game Warm-up
	Training Room Services		Game 1: Time
			Field Preparation Time
8.	Other Workers		Game 2: Pre-Game Warm-up
٠.	Supervisors		Game 2: Time
	Scorer		dane 2. Time
	Scoreboard Operator	3.	Other
	Public Address Announcer	0.	Washrooms available
	Music/DJ		Tables and chairs for ticket sellers
	Ball Shaggers		Concession area prepared
	buil olluggol3		Water in dugouts
9.	Other		Water for Umpires
Э.	Licensed Merchandise sales (see Royalty Policy in		Terms and Conditions Available
	IHSA Official Handbook)		
	Direction of field and important phone number sent		NFHS Rule Book and IHSA State Adoption Rules
	to competing schools		
	Get phone number, bus times, coaches names of		
	competing schools in case of rain		
	Review Bad Weather Guidelines in Terms and		
	Conditions & Heat Policy		
	American Flag and CD of National Anthem (unless it		
	is to be played by the band)		

2019-20 Required Use of the Wilson Softball

The Wilson ball is required to be used in all girls' softball tournament series games. There can be no substitution of a ball manufactured by another company, nor can you substitute a different legal Wilson ball for this one, which incorporates the registered mark of the IHSA in its construction.

The IHSA Official Ball Game Plan for girls' softball is reproduced below.

If you have any questions regarding "official ball" use, please contact the IHSA Office.

Class 1A, 2A, 3A, 4A Girls' Softball - Wilson 9011 WTA9011BSST (Poly Core)

- 1) Semi-final and final Regional Sites: Each school hosting will be supplied with at least a dozen balls. Four new balls should be used in each game. Disposition of the balls at the end of the tournament is at the discretion of the host.
- 2) Sectional Sites: Each school hosting will be supplied with a dozen balls. Four new balls should be used in each game. Disposition of the balls at the end of the tournament is at the discretion of the host.
- 3) Super-Sectional Sites: Each host site will be supplied with eight balls. Disposition of the balls at the end of the tournament is at the discretion of the host.

ASA – Approved Label Requirement on Softball Bats

Only softball bats, that meet the NFHS Softball Rule 1-5.1d, will be legal for competition. Rule 1-5.1d - (The bat shall:) meet the 2004 ASA Bat Performance Standard, bear either the 2000 or 2004 certification mark and not be listed on the ASA non-approved bat list....





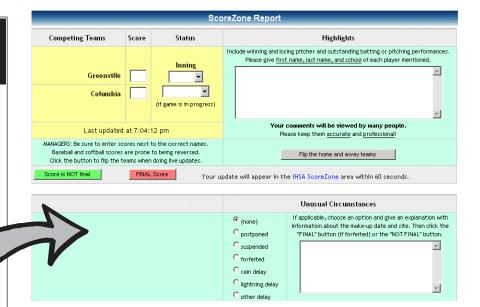
ScoreZone Reporting Procedures

Managers: Please read the following page carefully. If you have any questions, please call Scott Johnson at the IHSA Office (309-663-6377).

How to Submit ScoreZone Final Scores

- Log on to the IHSA Schools Center using your Login ID and password (www.ihsa.org).
- Look for the "IHSA State Series Hosting & ScoreZone" icon. Click on the "ScoreZone" link. You will be shown a list of state series contests hosted by your school.
- Find the game you want and click on "Edit".
- Fill out the score and other appropriate information and click the button labeled "FINAL" to submit.

<u>Please note:</u> Your score must be submitted online. It will appear on the ScoreZone page moments after you submit it.



A sample of the page in the IHSA Schools Center where you will submit Baseball and Softball scores.

It is the responsibility of each tournament manager to:

- Submit the final score of each contest you host.
- Submit the final score as soon as possible after the conclusion of each contest.

For more information, check out the ScoreZone page at www.ihsa.org/scores

Interactive ScoreZone means live updates!

Submitting scores online means being able to submit scores <u>during</u> the contest. Imagine being able to track scores from dozens of hot games around the state — as they happen. The technology is here. All we need now is your help.

How to Submit "Live Updates"

- Log on to the IHSA Schools Center and find the contest you want to report (as outlined above).
- 2. Submit the score and the status of the contest (the inning, or the time remaining in the quarter or the half).
- 3. Submit the score as often as you like (including, of course, the final score).

<u>Think it's a great idea, but need help?</u> Remember, you can give the ScoreZone password to a trusted student or adult. The ScoreZone password gives access only to the ScoreZone area of the Schools Center. Live updates can be posted from the site of the contest, or even from home while listening to the radio.

<u>No obligation</u>: You are not required to submit "live updates" — but you just might want to!

2019-20 PA Announcements

1. GENERAL VENUE/SAFETY/GAME MANAGEMENT PA'S

(ANNOUNCE BEFORE THE START OF THE GAME/SESSION)

To help insure the safest and most comfortable atmosphere the host event staff will diligently maintain established security procedures and activities. This will require complete cooperation by all competing teams, contest officials, and fans. Security will always have priority over convenience; therefore, if you are requested to cooperate with event personnel in any manner, please do so promptly. Your assistance will enable event staff to fulfill its responsibilities efficiently.

(ANNOUNCE BEFORE EACH GAME/SESSION)

The possession, distribution, and consumption of alcoholic beverages and other illegal substances are prohibited at the site and on any affiliated property of the IHSA State Series Contest. State series hosts are required to make all state series contest sites and any affiliated property, including parking lots, fan accommodation areas, and other school or event venue property, alcohol free zones on the date or dates of any IHSA event being held at the site. Event staff will enforce this policy rigorously.

• (ANNOUNCE SEVERAL TIMES BEFORE THE START OF EACH SESSION AND DURING THE FIRST FEW MINUTES OF EACH GAME EACH DAY)

We invite fans to purchase the official Tournament souvenir program, which is on sale now. The price is \$5.00. This year's official program includes rosters and pictures of the competing teams, stats, and state tournament records and scorecards.

• (ANNOUNCE TOWARD THE END OF THE GAME/MATCH/CONTEST RACE)

The IHSA and the Illinois State Police wish to remind you that texting while driving is illegal. Cell phone use while driving is responsible for over 3,000 deaths and over 30,000 injuries across United States each year.

(ANNOUNCE SEVERAL TIMES DURING THE DAY)

The IHSA and the Illinois State Police wish to remind you that drivers who use hand-held devices are four times more likely to get into crashes serious enough to injure themselves. Distractions cause infractions!

2. IHSA MISSION PA'S

(ANNOUNCE ONCE EACH DAY AND AS NEEDED)

Participation in interscholastic activities generates values that make student-athletes better citizens. Parents, coaches, and officials can reinforce the development of these students by expressing, supporting and displaying those positive values gained by participating and competing. Challenge our young people not just to go to school, but to go beyond. . . with the IHSA. The Future Plays Here!

(ANNOUNCE ONCE EACH DAY AND AS NEEDED)

For more than 100 years the I-H-S-A has provided the vehicle for recognition of students, their schools and their communities through competition in I-H-S-A sports and activities. But participation in sports and activities is a lot more than just winning and losing. Students who participate in school programs are taught valuable life lessons that will help make them better citizens. Thank you for your attendance here today, and for helping encourage and support high school participation. The Future Plays Here!

(ANNOUNCE ONCE EACH DAY AND AS NEEDED)

IHSA State Final events are celebrated by schools, competitors, coaches, communities and fans alike each year, and rightly so. But it is also important to remember that only a small percentage of IHSA participants reach this level of competition. The IHSA exists to foster participation opportunities that will develop and instill positive characteristics that will stay with students long after high school. The Future Plays Here!

(ANNOUNCE ONCE EACH DAY AND AS NEEDED)

The Illinois High School Association isn't just about sports. The IHSA is proud to be one of the few state high school associations in the country to also offer activities, including Bass Fishing, Chess, Debate, Drama, Speech, Music and Scholastic Bowl. The IHSA wants to create participation opportunities for ALL high school students, so contact them to learn more about how you can participate. The Future Plays Here!

• (ANNOUNCE ONCE EACH DAY AND AS NEEDED)

The IHSA believes in inclusion and is proud to partner with Special Olympics Illinois to promote unified sports at all IHSA member schools. Contact the IHSA to find out how your school can become a Unified Champion School!

(ANNOUNCE ONCE EACH DAY AND AS NEEDED)

The IHSA is proud to offer participation opportunities for ALL high school students in Illinois. In addition to offering a State Series in nearly 40 sports and activities, the IHSA also conducts state tournaments for athletes with disabilities in basketball, bowling, swimming and track. Contact the IHSA to learn more about how you can participate.

3. SPORTSMANSHIP/SAFETY

(READ PRIOR TO START OF EACH CONTEST)

Fans, please take note of the location of available AEDs at the venue. It would be a life-saving tool in the event of cardiac arrest. (If known) You can find AEDs located at _____

(ANNOUNCE ONCE EACH DAY AND AS NEEDED)

Player safety is the IHSA's top priority, and the Play Smart. Play Hard.™ initiative is focused on further improving the safety of Illinois' student-athletes. For more information, please visit Play Smart Play Hard Dot Org

(ANNOUNCE ONCE EACH DAY AND AS NEEDED)

Thank you for joining us for today's state final contest. The IHSA believes that high school athletics bring tremendous value to student-athletes, their schools and their communities. The IHSA is committed to ensuring that all those involved in high school athletics are educated on and equipped to address player safety concerns. For more information, visit Play Smart Play Hard Dot Org

(ANNOUNCE ONCE EACH DAY AND AS NEEDED)

Interscholastic athletics are an extension of the educational process, and the athletic field is the coach's classroom. Remember Do What's Right! Add A. Tude is for everyone.

(ANNOUNCE SEVERAL TIMES DURING THE DAY)

The IHSA is pleased to welcome you to today's IHSA State Final event. Please join us in our commitment to ensuring that all of Illinois' student-athletes play smart and play hard. For more information, please visit Play Smart Play Hard Dot Org

(Announce once per sessions or twice per day)

"The IHSA would like to recognize the Illinois Athletic Trainers Association for their dedication and commitment to IHSA sports. Athletic Trainers are Certified and Licensed Healthcare professionals provide the utmost compassion and care for Illinois High School athletes. There are over 1600 Certified Athletic Trainers throughout Illinois and they are devoted in keeping student athletes safe from injuries. For more information about Athletic Training, please visit Illinoisathletictrainers.org. Certified Athletic Trainers are HealthCare!"

(ANNOUNCE TWO OF READS BELOW PER DAY – PICK ATHLETE/SPORT SPECIFIC TO EVENT IF APPLICABLE)

Did you know that before Andre Iguodala (e-gu-doll-a) was an NBA Finals MVP and world champion with the Golden State Warriors, he was an all-state track & field athlete at Lanphier (lan-fear) High school in Springfield? With overuse injuries on the rise, it's a good reminder that special athletes don't always have to specialize in one sport. The IHSA encourages student-athletes to represent their school in as many sports or activities as their schedule allows. For more information, visit Play Smart Play Hard dot org

- Did you know that before Allie Quigley starred for the WNBA's Chicago Sky, she led Joliet Catholic Academy to an IHSA Volleyball State Championship and played on the school softball team? Overuse injuries are on the rise and many medical professionals believe that specialization can be more risk than reward. The IHSA encourages student-athletes to represent their school in as many sports or activities as their schedule allows. For more information, visit Play Smart Play Hard dot org
- Did you know that before Conor Dwyer teamed with Michael Phelps to win a gold medal at the Olympic games in Rio, the Loyola Academy alum participated in four sports for the Ramblers? Overuse injuries are on the rise and many medical professionals believe that specialization can be more risk than reward. The IHSA encourages student-athletes to represent their school in as many sports or activities as their schedule allows. For more information, visit Play Smart Play Hard dot org
- Did you know that before current Chicago Cub Ben Zobrist was a Major League Baseball All-Star, he participated in four different sports at Eureka High School? Overuse injuries are on the rise and many medical professionals believe that specialization can be more risk than reward. The IHSA encourages student-athletes to represent their school in as many sports or activities as their schedule allows. For more information, visit Play Smart Play Hard dot org
- Did you know that before LaQuon Treadwell was a first round NFL draft pick, he was a two-sport star at Crete-Monee High School in basketball and football? Overuse injuries are on the rise and many medical professionals believe that specialization can be more risk than reward. The IHSA encourages student-athletes to represent their school in as many sports or activities as their schedule allows. For more information, visit Play Smart Play Hard dot org

4. SPONSORS

(ANNOUNCE ONCE PER DAY)

COUNTRY Financial wishes the best of luck to all the athletes here today. The passion and dedication these athletes show for their sport is the same as the passion and dedication our financial representatives provide for their clients.

(ANNOUNCE ONCE PER DAY)

At COUNTRY Financial[®], we provide our clients with the same passion and dedication these outstanding athletes put into their sport. Visit COUNTRYFinancial.com to see how we can help with your insurance and financial needs.

(ANNOUNCE ONCE PER DAY)

At COUNTRY Financial® we're proud to support the exceptional athletes here today. To solve the big challenges of tomorrow, start with simple steps today. So whether you're protecting your first home, saving for your child's future or preparing for retirement – don't get overwhelmed, get started. Contact your local COUNTRY Financial representative today to find out how we can help you protect what matters most.

(ANNOUNCE SEVERAL TIMES PER SESSION)

The official I-H-S-A State Final apparel souvenirs are on sale only here at ______. Fans may choose from T-shirts, sweatshirts, shorts, hats, and a variety of State Final Apparel. Stop by the Minerva Sportswear Souvenir booth to pick up your Official IHSA State Final merchandise.

(ANNOUNCE AT START AND END OF GAME/SESSION)

Wilson Sporting Goods Co. is proud to call Illinois home and happy to be the Official softball of the IHSA. Wilson Sporting Goods Co. manufacturers the Official Ball that will be used in our Game/Match today and exclusively in all competitions leading up to crowning IHSA State Champions in 14 sports. **Wilson. MORE WIN**

(ANNOUNCE BEFORE THE START OF EACH GAME/MATCH/CONTEST)

Wilson Sporting Goods Co. is the Official Ball of the Illinois High School Association. Wilson Sporting Goods has built its reputation around manufacturing the highest quality game balls and equipment in the industry. Visit your local sporting goods retailer or go online to Wilson.com for more information. **Wilson. MORE WIN**

(ANNOUNCE BEFORE GAME/MATCH/CONTEST/RACE)

Visual Image Photography is the official photography service authorized to provide fans attending IHSA state finals with action and award photographs of the participants. You can view all of the great photos from this weekends' tournament by visiting their web site. Just go to www.V-I-P-I-S.com.

(ANNOUNCE ONE PER DAY)

- Gatorade is Fueling today. Fueling the future. Fueling the student-athletes and teams competing in all IHSA State Final events. Gatorade...win from within.
- Gatorade. For athletes who move the game forward, we're creating the fuel to do the same. Fueling today. Fueling
 the future. Fueling the student-athletes and teams competing in all IHSA State Final events. Gatorade...win from
 within.

• Gatorade. For athletes who move the game forward, we're creating the fuel to do the same. Innovating beyond hydration to create the future of sports fuel. Fueling today. Fueling the future. Fueling the student-athletes and teams competing in all IHSA State Final events. Gatorade...win from within.

5. IHSA INITIATIVES

(ANNOUNCE THROUGHOUT THE DAY)

www.ihsa.org is the address for the IHSA. Check it out anytime you want to find out immediately what's happening with high school sports & activities throughout Illinois. IHSA.org is your home for schedules, scores and more!

(ANNOUNCE ONCE PER DAY)

Did you know that the IHSA annually honors 26 of the best and brightest students in the state with its All-State Academic Team presented by Caterpillar? The event not only provides recognition through a celebratory banquet, but it is also a great accolade for students when applying for college scholarships and jobs. Contact the IHSA for more information on how to nominate a current high school senior.

(ANNOUNCE ONCE PER DAY)

Doctor, Scientist, Hollywood Producer and Foreign Affairs Officer for the State Department's European Bureau are just few of the awesome careers that recent IHSA All-State Academic Team members have gone on to become. Nominate the best and brightest seniors from your high school for this amazing award presented by Caterpillar by contacting the IHSA.

• (ANNOUNCE ONCE EACH GAME, UNLESS THERE IS A LACK OF STUDENT SECTIONS)

Attention student sections...it's time for you to get recognized for being loud and proud. The IHSA Student Advisory Committee is holding its fourth annual Student Section Showdown right now to crown the two best student sections in the state based on sportsmanship and spirit. To compete, all you need to do is submit a video of your student section in action. Click the Student Section Showdown button on the front page of IHSA.org for more information.

(ANNOUNCE THROUGHOUT THE DAY)

Nearly 10,000 young people in Illinois High School Association member schools annually earn the I-H-S-A Scholastic Achievement Award presented by Country Financial. This unique program helps accentuate the interscholastic experience by highlighting the academic success of individual players and teams. Contact the IHSA office to find out more about how an individual high school athlete or team can be recognized by Country Financial for their academic achievements.

(ANNOUNCE THROUGHOUT THE DAY)

If you love high school sports in Illinois, then the IHSA State webpage is for you. Click the green IHSA State street sign on IHSA.org for great stories on sportsmanship, history, school nicknames, state final previews and much more!

(ANNOUNCE THROUGHOUT THE DAY)

Attention fans, it's time for you to make the call!...No, this isn't an in-game promotion, it's time for you to get involved as an IHSA official, and literally start making the calls. Contact the IHSA today so we can walk you through the steps for becoming an official and you can begin enjoying the camaraderie and extra income that goes along with working the sports you already love.

(ANNOUNCE THROUGHOUT THE DAY)

Think you know the game as well as the officials on the field? Prove it to yourself by becoming an IHSA official. Contact the IHSA today so we can walk you through the process for becoming an official and you can begin enjoying the camaraderie and extra income that goes along with working the sports you already love.

(ANNOUNCE THROUGHOUT THE DAY)

What do you participate in, coach, officiate or support high school sports and activities? We all have a reason why and the National Federation of State High School Associations and IHSA want to know yours. The *My Reason Why* campaign is highlighting high school participation across the country. Tell us yours at MyReasonWhy.com and then share it on social media by using the hashtag My Reason Why.

6. BROADCAST

(ANNOUNCE TWICE PER DAY)

The N F H S Network is your home to watch high school sports live on the internet. If you can't make it to the big game, including IHSA State Championships, then stream it live on your phone, tablet or TV via the Apple TV app. The N F H S Network...High School Happens Here.

(ANNOUNCE ONCE PER GAME IF GAME IS STREAMING LIVE)

• The N F H S Network is streaming this game live at www.IHSA.tv so text or call friends and family who aren't here and invite them to watch. Just log on to www.IHSA.tv, setup account and watch live on phone, tablet, computer or TV via the Apple TV app. The N F H S Network...High School Happens Here.

(ANNOUNCE ONCE PER GAME AT STATE FOOTBALL & BASKETBALL)

Country Financial is the presenting sponsor of IHSA broadcasts on the NFHS Network and the IHSA TV Network.
 Watch live IHSA State Series and State Final action on the N F H S Network at www.IHSA.tv and check local listings to find out how to watch the IHSA TV Network powered by Quincy Media Inc. in your area.

(ANNOUNCE SEVERAL TIMES EACH SESSION)

Looking to match this event on-demand? Visit www.IHSA.tv to order and download a digital copy any time. The IHSA.TV broadcast of every (game/match/event/contest) from the 2020 IHSA Girls Softball State Finals is available at www.IHSA.tv.

(ANNOUNCE THROUGHOUT THE DAY)

Do you love reliving great moments in IHSA history? Then the IHSA Archives YouTube page is for you. Visit YouTube.com Backslash IHSA Archives to see a growing library of nearly 1,000 classic IHSA contests in multiple sports, including some of the oldest high school basketball footage in the world.



IHSA State Series Press Box Priority List

IHSA State Series hosts that utilize a Press Box for its contests will need to follow the IHSA State Series Press Box Priority List Policy (Policy 37-C-1) for postseason contests, including football playoff games. Please note that this is a new procedure for the 2010-11 school term that was passed by the IHSA Board of Directors via a recommendation from the IHSA News Media Advisory Committee.

The order below is the preference that should be given when allowing entry and seating to the Press Box for IHSA postseason contests, including football playoff games:

IHSA Press Box Priority List

- Official Timer
- 2. Scoreboard Operator
- Public Address Announcer
- 4. Public Address Spotter
- 5. Official Scorer (if applicable)
- 6. Coaches
- 7. Home Radio (priority given to season-long coverage or # of games covered 2 individuals per station unless space allows for more)
- 8. Visitor Radio (priority given to season-long coverage or # of games covered) 2 individuals per station unless space allows for more)
- 9. Television/Internet Streaming (if approved by IHSA/host)
- 10. Other radio (2 individuals per station unless space allows for more)
- 11. Print Media
- 12. VIPs, fans, boosters, parents, etc.
- * Schools may provide media of any kind who have covered their team for all contests throughout the season priority after Coaches (6) and ahead of Home Radio (7). In these instances, home and visiting radio must still be offered press box access, although they can then be limited to one member per station if space dictates.
- **Special areas adjacent or connected to the press box that have been built or functioned specifically as seating for booster clubs or other fans can continue to be used as such. An area in the working press box cannot be designated as a booster/fan area if all of the other members of the Press Box Priority List have not yet been accommodated.
- ***The IHSA Press Box Priority List is not applicable for regular-season contests.

Please contact IHSA Media Relations liaison Matt Troha (mtroha@ihsa.org) with any questions.

Internet Video Broadcasting Information



Contact: Matt Troha • mtroha@ihsa.org • Phone: 309-663-6377 • Fax: 309-663-7479

IHSA Tournament Managers/Hosts,

The advent of greater broadcasting technology over the past few years has brought about many new potential broadcasters and many new broadcasting platforms and mediums, especially as it pertains to broadcasting video over on the internet. It is important to remember that most internet video streams of IHSA State Series (Regionals, Sectionals, Super-Sectionals, Football Playoffs) events will require that a broadcast rights fee be paid by the broadcasting individual/company. A new internet video broadcasting fee schedule has been developed and is located below, but first please read these reminders on how to determine if a fee is necessary should you be approached about a video webcast of the State Series event you are hosting. If at any time you ever have questions on the fees or any other matters related to broadcasting or media, please call Matt Troha at the IHSA office (309-663-6377).

BROADCAST RIGHTS FEE PAYMENT REQUIRED

There is an IHSA broadcast rights fee required with the broadcast if any one of the options below is applicable...

- 1) The internet video webcast is originated and accessible to viewers on any third-party website (i.e. media website, IHIGH, UStream, High School Cube, fan site, etc.).
- 2) If the crew producing the internet video webcast is not affiliated with the high school or not composed entirely of high school students and/or high school personnel.

BROADCAST RIGHTS FEE PAYMENT NOT REQUIRED

There is no IHSA broadcast rights fee required if both guidelines below are met...

- The internet video webcast is produced and the crew populated entirely by high school students and high school personnel as a part of a high school tv station, AV Club, etc.
- 2) The internet video webcast is originated on and accessed by viewers on the high school website, the website of the city or on the school's IHSA.tv website (www.IHSA.tv/schoolname).

Internet Video Broadcast Rights Fee Schedule

BOYS BASKETBALL

Per Regional Game-\$125 Per Sectional Game-\$150 Per Super-Sectional Game-\$225

GIRLS BASKETBALL

Per Regional Game-\$125 Per Sectional Game-\$150 Per Super-Sectional Game-\$225

FOOTBALL

Per 1st Round Playoff Game-\$250 Per 2nd Round Playoff Game-\$325 Per Quarterfinal Playoff Game-\$400 Per Semifinal Playoff Game-\$475

ALL OTHER SPORTS

Per Regional Game/Meet-\$75 Per Sectional Game/Meet-\$100 Per Super-Sectional Game/Meet-\$150



Awards Delivery Information

To Managers of All IHSA Tournaments:

In an effort to better serve our tournament sites and the suppliers of our awards, we would like to have you read this bulletin carefully and then do what you can to expedite the instructions:

1. Be advised that at **Regional and Sectional Tournaments**, medals and plaques may be shipped separately and may not arrive at your tournament site on the same day. Please open boxes immediately to check contents, as medals **CAN** be in plaque boxes. **NOTE**: There are no medals given at Regional and/or Sectional levels in the team sports of baseball, basketball, competitive cheerleading, football, soccer, softball and volleyball, and in the activities of Drama/Group Interpretation and Scholastic Bowl.

Our awards supplier, A and M Products of Princeton, IL, often ships Regional and/or Sectional medals in the box with the plaque. PLEASE CHECK THE PLAQUE BOXES CAREFULLY AND DO NOT DISCARD THEM UNTIL YOU HAVE DETERMINED THE MEDALS ARE NOT THERE!!

At State Final Tournaments, medallions and trophies may be shipped separately and may not arrive at your tournament site on the same day. Please open boxes immediately to check contents, as medallions <u>can</u> be in trophy boxes.

- 2. Awards will be shipped to the school sites directly from A & M Products via United Parcel Service.
- 3. Please inform whoever receives your United Parcel deliveries to expect awards to arrive up to two weeks prior to the tournament, and ask them to deliver the packages directly to you when they arrive.
- 4. It is very likely that some awards (particularly trophies) will arrive in two or more boxes. They may not arrive on the same day, but should be opened as they arrive.
- 5. Please check all trophies, plaques, etc., to see that they are in good condition and not damaged in any way. You should note that they are engraved with the proper sport/activity, tournament level, year, etc.

If, after doing all of this, a problem develops, please contact Cheryl Lowery at the IHSA office at (309) 663-6377.

Thank you very much for your cooperation.

Kraig Garber W. Marbn

Asst. Executive Director

State Final Trophy Assembly Instructions

English: Champion tops are 18-1/2" high. Tops and trophy bases are marked champion and need to be attached accordingly. All other trophy parts are interchangeable. Do not use Windex or other vinegar based cleaners for the acrylic piece. Soap and water or rubbing alcohol with a soft cloth will remove fingerprints if needed. Please call A&M Products immediately at 815-875-2667 if you see any damages or shortages so we can get pieces to you.

Spanish (Español): Las tapas de los campeones tienen una altura de 18-1 / 2 ". Las tapas y las bases de los trofeos están marcadas como campeonas y deben colocarse como corresponde. Todas las demás partes del trofeo son intercambiables. No use Windex ni otros limpiadores a base de vinagre para la pieza de acrílico. agua o alcohol con un paño suave eliminará las huellas dactilares si es necesario. Llame a productos de A & M inmediatamente al 815-875-2667 si ve algún daño o escasez para que podamos obtener piezas para usted.

French (Français): Les sommets des champions ont une hauteur de 18-1 / 2 po Les sommets et les trophées sont marqués champions et doivent être attachés en conséquence Toutes les autres parties du trophée sont interchangeables N'utilisez pas Windex ou d'autres nettoyants à base de vinaigre pour la pièce acrylique. De l'eau ou de l'alcool à friction avec un chiffon doux enlèvera les empreintes digitales si nécessaire. S'il vous plaît appelez A & M Products immédiatement au 815-875-2667 si vous voyez des dommages ou des pénuries afin que nous puissions vous obtenir des pièces.

German (Deutsch): Champion Tops sind 18-1 / 2 "hoch. Tops und Trophäenbasen sind als Champion gekennzeichnet und müssen entsprechend angebracht werden. Alle anderen Trophäenteile sind austauschbar. Verwenden Sie keine Windex oder andere auf Essig basierende Reiniger für das Acrylstück. Seife und Wasser oder Reinigungsalkohol mit einem weichen Tuch entfernen Fingerabdrücke, falls erforderlich. Wenn Sie irgendwelche Schäden oder Engpässe sehen, rufen Sie bitte sofort bei 815-875-2667 A & M Products an.

Polish (Polskie): Czapki z najwyższej półki mają wysokość 18-1 / 2 ".Temki i podstawki do trofeum są oznaczone jako" mistrz "i muszą być odpowiednio przymocowane Wszystkie inne części trofeowe są wymienne.Nie używaj środków czyszczących na bazie akrylu ani innych środków na bazie octu. woda lub alkohol wycierający miękką szmatką usunie odciski palców w razie potrzeby. Zadzwoń do A & M Products natychmiast pod numerem 815-875-2667, jeśli zauważysz jakiekolwiek uszkodzenia lub braki, abyśmy mogli dostać ci kawałki.

Russian (Русский): Чемпионские вершины высотой 18-1 / 2 дюйма, верхние и трофейные базы отмечены чемпионом и должны быть соответствующим образом привязаны. Все остальные трофейные части взаимозаменяемы. Не используйте Windex или другие уксусные чистящие средства для акрилового куска. вода или трение спиртом мягкой тканью при необходимости удаляют отпечатки пальцев. Пожалуйста, немедленно позвоните в А & M Products по телефону 815-875-2667, если вы видите какие-либо повреждения или недостатки, чтобы мы могли получить кусочки вам.

Manager Awards Order Form for Ties

TOURNAMENT MANAGERS: This form must be completed to order tie awards earned during your Regional or Sectional Tournament. Immediately following the **Regional and/or Sectional** tournament, please **fax this completed order form** to **A & M Products (815) 879-0400**. Upon receipt, A&M Products will mail orders for "Ties" directly to the School(s) indicated below.

Please return unused medals to A & M Produc	cts, 575 Elm Place, Princeton, IL 61356.
Tournament Location:	Competition Level:RegSect
Sport/Activity:	Gender : Girls Boys Co-ed
Tournament Manager's Name:	
Tournament Manager's Phone Number:	
Tournament Manager's Email address:	
Classification (circle one): A AA 1A 2A 3A 4A 5A	6A 7A 8A Unclassified
TEAM PLA	AQUE
Recipient Town/School (Must supply both):	· · · · · · · · · · · · · · · · · · ·
Name of Recipient:	Place:
Individual Event M	edal Tie Requests
	r, Singles, Doubles, 102 lb.; Speech: IE, etc.)
(*Pole Vault, Discus, Diving, 100 yd. Butterfly	, Singles, Doubles, 102 lb.; Speech: IE, etc.)
(*Pole Vault, Discus, Diving, 100 yd. Butterfly Recipient Town & School:	, Singles, Doubles, 102 lb.; Speech: IE, etc.)
(*Pole Vault, Discus, Diving, 100 yd. Butterfly Recipient Town & School: Name of Recipient:	Place:
(*Pole Vault, Discus, Diving, 100 yd. Butterfly Recipient Town & School: Name of Recipient: Event Name*	Place:
(*Pole Vault, Discus, Diving, 100 yd. Butterfly Recipient Town & School: Name of Recipient: Event Name*	Place:
(*Pole Vault, Discus, Diving, 100 yd. Butterfly Recipient Town & School: Name of Recipient: Event Name*	Place:
(*Pole Vault, Discus, Diving, 100 yd. Butterfly Recipient Town & School: Name of Recipient: Event Name* Recipient Town & School: Name of Recipient: Event Name*	Place: Place:
(*Pole Vault, Discus, Diving, 100 yd. Butterfly Recipient Town & School: Name of Recipient: Event Name* Recipient Town & School: Name of Recipient: Event Name*	Place:
(*Pole Vault, Discus, Diving, 100 yd. Butterfly Recipient Town & School: Name of Recipient: Event Name* Recipient Town & School: Name of Recipient: Event Name* Event Name*	Place: Place:
(*Pole Vault, Discus, Diving, 100 yd. Butterfly Recipient Town & School: Name of Recipient: Event Name* Recipient Town & School: Name of Recipient: Event Name* Recipient Town & School: Event Name Recipient Town & School: Event Name Recipient Town & School: Name of Recipient: Event Name*	Place: Place: Place:
(*Pole Vault, Discus, Diving, 100 yd. Butterfly Recipient Town & School: Name of Recipient: Event Name* Recipient Town & School: Name of Recipient: Event Name* Recipient Town & School: Event Name Recipient Town & School: Event Name Recipient Town & School: Name of Recipient: Event Name*	Place: Place: Place:
(*Pole Vault, Discus, Diving, 100 yd. Butterfly Recipient Town & School:	Place: Place: Place: Place:





Financial Reports Must Be Filed Online

The final phase of your hosting responsibilities is to file a financial report with the IHSA. The financial report forms are available in the password-protected Schools Center area of the IHSA Web site.

Log in to the Schools Center with your school ID and an administrator password. On the Schools Center home page, Select the H-IHSA State Series Hosting & ScoreZone. Next select the Financial Report link. Please fill out the one-page form and press the submit button to file your report.