# HSA gh School Association

#### Official Basketball Box Score - Final **Minonk (Fieldcrest) at Winnebago** 03/03/22 Redbird Arena, Normal. IL 2A Semifinal #2

Officials:

| Minonk (Fieldcrest) - 47 | Re    | cord: 3 | 4-3  |     |    |     |      |           |    |    |    |    |    |     |      |     |
|--------------------------|-------|---------|------|-----|----|-----|------|-----------|----|----|----|----|----|-----|------|-----|
|                          |       | FG      | 3P   | FT  | Re | bou | Inds | nds Fouls |    | ΤР | 10 | то | ет | Blo | ocks | +/- |
| NO. Name                 | Min   | M-A     | M-A  | M-A | OR | DR  | тот  | PF        | FD | 15 | AS | 10 | 51 | BS  | BA   | -/- |
| 1 Kaitlin White          | 32:00 | 8-17    | 4-7  | 0-0 | 3  | 3   | 6    | 1         | 3  | 20 | 2  | 2  | 3  | 1   | 2    | -4  |
| 10 Carolyn Megow         | 31:35 | 1-5     | 0-0  | 0-0 | 4  | 1   | 5    | 3         | 0  | 2  | 1  | 3  | 5  | 0   | 3    | -4  |
| 12 Haley Carver          | 31:29 | 3-9     | 3-6  | 0-0 | 0  | 2   | 2    | 0         | 0  | 9  | 2  | 1  | 1  | 0   | 1    | -3  |
| 24 Ashlyn May            | 29:29 | 4-11    | 1-2  | 1-2 | 0  | 3   | 3    | 2         | 1  | 10 | 3  | 4  | 1  | 0   | 1    | 0   |
| 34 Ella Goodrich         | 32:00 | 1-10    | 0-4  | 4-6 | 3  | 2   | 5    | 4         | 6  | 6  | 1  | 4  | 2  | 1   | 0    | -4  |
| 30 Aliah Celis           | 03:27 | 0-0     | 0-0  | 0-0 | 0  | 1   | 1    | 0         | 0  | 0  | 0  | 0  | 0  | 0   | 0    | -5  |
| Team                     |       |         |      |     | 5  | 1   | 6    |           |    | 0  |    | 0  |    |     |      |     |
| Totals                   |       | 17-52   | 8-19 | 5-8 | 15 | 13  | 28   | 10        | 10 | 47 | 9  | 14 | 12 | 2   | 7    | -4  |
| Technical Fouls: NONE    |       |         |      |     |    |     |      |           |    |    |    |    |    |     |      |     |

| ,   | Shooti              | ng By Po | eriod |
|-----|---------------------|----------|-------|
| -/- | 1 <sup>st</sup> FG% | 1-9      | 11.1% |
| 4   | 3PT%                | 0-1      | 0.0%  |
| 4   | FT%                 | 4-6      | 66.7% |
| 3   | 2 <sup>nd</sup> FG% | 2-9      | 22.2% |
| )   | 3PT%                | 2-4      | 50.0% |
| 4   | FT%                 | 0-0      | 0%    |
| 5   | 3 <sup>rd</sup> FG% | 6-18     | 33.3% |
| Ŭ   | 3PT%                | 4-7      | 57.1% |
| 4   | FT%                 | 0-0      | 0%    |
|     | 4 <sup>th</sup> FG% | 8-16     | 50.0% |
| ١E  | 3PT%                | 2-7      | 28.6% |
|     | FT%                 | 1-2      | 50%   |
|     | GM FG%              | 17-52    | 32.7% |
|     | 3PT%                | 8-19     | 42.1% |
|     | FT%                 | 5-8      | 62.5% |

| Winn | ebago - 51       | Re    | cord: 3 | 5-2  |     |    |     |      |    |     |    |    |    |    |     |     |     |
|------|------------------|-------|---------|------|-----|----|-----|------|----|-----|----|----|----|----|-----|-----|-----|
|      |                  |       | FG      | 3P   | FT  | Re | bou | Inds | Fo | uls | тр | 10 | то | ет | Blo | cks | +/- |
| NO.  | Name             | Min   | M-A     | M-A  | M-A | OR | DR  | тот  | PF | FD  | IF | AS | 10 | 31 | BS  | BA  | -/- |
| 1    | Miyah Brown      | 32:00 | 2-6     | 0-0  | 0-0 | 3  | 3   | 6    | 4  | 0   | 4  | 1  | 8  | 1  | 4   | 0   | 4   |
| 3    | Annika Bielskis  | 27:28 | 4-8     | 4-8  | 0-0 | 0  | 2   | 2    | 1  | 0   | 12 | 1  | 1  | 3  | 0   | 0   | 12  |
| 5    | Renee Rittmeyer  | 31:08 | 5-9     | 1-1  | 1-1 | 4  | 5   | 9    | 0  | 4   | 12 | 4  | 5  | 1  | 2   | 0   | 7   |
| 15   | Campbell Schrank | 28:29 | 8-15    | 0-2  | 2-2 | 3  | 5   | 8    | 3  | 3   | 18 | 3  | 4  | 1  | 0   | 0   | -2  |
| 25   | Sarah Seger      | 15:03 | 1-7     | 0-0  | 0-0 | 5  | 4   | 9    | 1  | 0   | 2  | 0  | 1  | 0  | 0   | 2   | 6   |
| 11   | Ella Provi       | 16:49 | 1-5     | 1-3  | 0-0 | 0  | 0   | 0    | 0  | 1   | 3  | 2  | 0  | 1  | 1   | 0   | -2  |
| 12   | llaina Intravaia | 09:03 | 0-2     | 0-0  | 0-0 | 0  | 1   | 1    | 1  | 2   | 0  | 0  | 0  | 0  | 0   | 0   | -5  |
| Tear | n                |       |         |      |     | 2  | 2   | 4    |    |     | 0  |    | 0  |    |     |     |     |
| Tota | ls               |       | 21-52   | 6-14 | 3-3 | 17 | 22  | 39   | 10 | 10  | 51 | 11 | 19 | 7  | 7   | 2   | 4   |

Technical Fouls: NONE

| _ |                     |         |        |
|---|---------------------|---------|--------|
| _ | Shootii             | ng By P | eriod  |
| - | 1 <sup>st</sup> FG% | 8-16    | 50.0%  |
|   | 3PT%                | 2-6     | 33.3%  |
| ) | FT%                 | 0-0     | 0%     |
| 2 | 2 <sup>nd</sup> FG% | 5-9     | 55.6%  |
|   | 3PT%                | 3-4     | 75.0%  |
|   | FT%                 | 3-3     | 100%   |
|   | 3 <sup>rd</sup> FG% | 4-17    | 23.5%  |
|   | 3PT%                | 0-3     | 0.0%   |
|   | FT%                 | 0-0     | 0%     |
|   | 4 <sup>th</sup> FG% | 4-10    | 40.0%  |
| _ | 3PT%                | 1-1     | 100.0% |
| E | FT%                 | 0-0     | 0%     |
|   | GMFG%               | 21-52   | 40.4%  |
|   | 3PT%                | 6-14    | 42.9%  |
|   | FT%                 | 3-3     | 100.0% |

Dead Ball Rebounds: 1,0

|                  | MIN                       | WN                        |  |  |  |  |
|------------------|---------------------------|---------------------------|--|--|--|--|
| Biggest lead     | 0 (1 <sup>st</sup> 8:00)  | 22 (2 <sup>nd</sup> 0:50) |  |  |  |  |
| Best Scoring Run | 10 (4 <sup>th</sup> 0:40) | 12 (2 <sup>nd</sup> 6:35) |  |  |  |  |
| Lead Changes     | 0                         |                           |  |  |  |  |
| Times Tied       |                           | 1                         |  |  |  |  |
| Time with Lead   | 00:00                     | 30:52                     |  |  |  |  |

| Points from   | MIN | WN |
|---------------|-----|----|
| Turnovers     | 18  | 17 |
| Paint         | 12  | 30 |
| Second Chance | 10  | 16 |
| Fast Breaks   | 3   | 14 |
| Bench         | 0   | 3  |

| Period by Period Scoring<br>1st 2nd 3rd 4th TOT |     |     |     |     |     |  |  |  |  |  |  |  |
|---|-----|-----|-----|-----|-----|--|--|--|--|--|--|--|
|   | 1st | 2nd | 3rd | 4th | TOT |  |  |  |  |  |  |  |
| MIN   | 6   | 6   | 16  | 19  | 47  |  |  |  |  |  |  |  |
| WN  | 18  | 16  | 8   | 9   | 51  |  |  |  |  |  |  |  |



Game Time: 4:30 PM Game Duration: 1:29

Officials:

| WIN       | 1 Brown M 3 Bielskis A  | 5 Rittmeyer | R     | 15 Schrank C                                     | 25 Seger S                             |
|-----------|---|-------------|-------|--|--|
| MIN       | 1 White K 10 Megow C  | 12 Carver H | ł     | 24 May A   | 34 Goodrich E                          |
| Game Time | WIN   | Score       | Diff  |  | MIN                                    |
| 08:00     | 1 BROWN Mjumpball won   |             |       | 34 GOODRICH E jump                               | ball lost                              |
| 07:55     | 15 SCHRANK C 2pt FG fast break in the paint, layup made (2)         | 2-0         | 2     |  |  |
| 07:55     | 5 RITTMEYER R assist (1)  |             |       |  |  |
| 07:36     |   |             |       | 10 MEGOW C 2pt FG in                             | the paint, layup blocked               |
| 07:36     | 1 BROWN Mblock (1)  |             |       |  |  |
| 07:35     | 15 SCHRANK C defensive rebound (1)                                  |             |       |  |  |
| 07:35     | 15 SCHRANK C foul drawn (1)   |             |       | 24 MAY A foul personal                           | (1 - 1)                                |
| 07:18     | 3 BIELSKIS A 3pt FG , jump shot missed                              |             |       |  |  |
| 07:14     | 25 SEGER S offensive rebound (1)                                    |             |       |  |  |
| 07:05     | 25 SEGER S 2pt FG second chance in the paint, layup missed          |             |       |  |  |
| 07:02     |   |             |       | 12 CARVER H defensiv                             | e rebound (1)                          |
| 06:33     |   |             |       | 24 MAY A 2pt FG in the                           | paint, driving layup missed            |
| 06:31     | 1 BROWN Mdefensive rebound (1)                                      |             |       |  |  |
| 06:15     | 15 SCHRANK C 3pt FG, jump shot missed                               |             |       |  |  |
| 06:13     |   |             |       | defensive rebound (2)                            |  |
| 06:05     | 1 BROWN Mfoul personal (1 - 1)                                      |             |       | 1 WHITE K foul drawn (                           | 1)                                     |
| 06:02     | 15 SCHRANK C foul shooting (1 - 2)                                  |             |       | 34 GOODRICH E foul d                             | rawn (1)                               |
| 06:02     |   | 2-1         | 1     | 34 GOODRICH E free t                             | nrow 1 - 2 made (1)                    |
| 06:02     |   | 2-2         | 0     | 34 GOODRICH E free t                             | nrow 2 - 2 made (2)                    |
| 05:42     | 15 SCHRANK C 3pt FG , jump shot missed                              |             |       |  |  |
| 05:39     | 1 BROWN Moffensive rebound (2)                                      |             |       |  |  |
| 05:37     | 1 BROWN M2pt FG second chance in the paint, layup missed            |             |       |  |  |
| 05:34     | 1 BROWN Moffensive rebound (3)                                      |             |       |  |  |
| 05:32     | 1 BROWN Mturnover bad pass (1)                                      |             |       | 12 CARVER H steal (1)                            |  |
| 05:06     |   |             |       | 12 CARVER H 2pt FG fr<br>floating jump shot miss | rom turnover outside the paint,<br>sed |
| 05:02     | 1 BROWN M defensive rebound (4)                                     |             |       |  |  |
| 04:59     | 15 SCHRANK C 2pt FG fast break in the paint, driving layup made (4) | 4-2         | 2     |  |  |
| 04:43     |   |             |       | 1 WHITE K 3pt FG, jum                            | p shot missed                          |
| 04:40     | 5 RITTMEYER R defensive rebound (1)                                 |             |       |  |  |
| 04:35     | 1 BROWN M2pt FG fast break in the paint, driving layup made (2)     | 6-2         | 4     |  |  |
| 04:35     | 5 RITTMEYER R assist (2)  |             |       |  |  |
| 04:06     |   |             |       | 34 GOODRICH E 2pt F                              | G in the paint, layup missed           |
| 04:01     | 15 SCHRANK C defensive rebound (2)                                  |             |       |  |  |
| 03:56     | 5 RITTMEYER R 3pt FG, jump shot made (3)                            | 9-2         | 7     |  |  |
| 03:56     | 15 SCHRANK C assist (1)   |             |       |  |  |
| 03:54     |   |             |       | Timeout 30 Sec                                   |  |
| 03:54     |   | Timeout     | media |  |  |
| 03:45     | 25 SEGER S foul shooting (1 - 3)                                    |             |       | 24 MAY A foul drawn (1)                          | )                                      |
| 03:45     |   | 9-3         | 6     | 24 MAY A free throw 1 -                          | 2 made (1)                             |





# Official Basketball Play by Play- 1st Period **Minonk (Fieldcrest) at Winnebago** 03/03/22 Redbird Arena, Normal. IL 2A Semifinal #2

| Game Time | WIN  | Score        | Diff | MIN   |
|-----------|--|--------------|------|---|
| 03:45     |  |              |      | 24 MAY A free throw 2 - 2 missed                                      |
| 03:42     |  |              |      | 34 GOODRICH E offensive rebound (1)                                   |
| 03:26     | 3 BIELSKIS A foul shooting (1 - 4)   |              |      | 34 GOODRICH E foul drawn (2)  |
| 03:26     |  | 9-4          | 5    | 34 GOODRICH E free throw 1 - 2 made (3)                               |
| 03:26     |  |              |      | 34 GOODRICH E free throw 2 - 2 missed                                 |
| 03:24     |  |              |      | 1 WHITE K offensive rebound (1)                                       |
| 03:22     | 25 SEGER S substitution out  |              |      |   |
| 03:22     | 11 PROM E substitution in  |              |      |   |
| 03:13     |  |              |      | 1 WHITE K 2pt FG second chance in the paint, pull up jump shot missed |
| 03:08     | 3 BIELSKIS A defensive rebound (1)   |              |      |   |
| 02:57     | 11 PROM E 3pt FG , jump shot missed  |              |      |   |
| 02:53     | 15 SCHRANK C offensive rebound (3)   |              |      |   |
| 02:52     | 15 SCHRANK C 2pt FG second chance in the paint, layup missed                     |              |      |   |
| 02:49     | 5 RITTMEYER R offensive rebound (2)  |              |      |   |
| 02:48     | 5 RITTMEYER R 2pt FG second chance in the paint, layup made (5)                  | 11-4         | 7    |   |
| 02:37     |  |              |      | 1 WHITE K turnover bad pass (1)                                       |
| 02:17     | 3 BIELSKIS A 3pt FG from turnover, jump shot made (3)                            | 14-4         | 10   |   |
| 02:17     | 11 PROM E assist (1)   |              |      |   |
| 02:12     |  |              |      | Timeout 60 Sec  |
| 01:51     |  |              |      | 1 WHITE K 2pt FG in the paint, driving layup blocked                  |
| 01:51     | 5 RITTMEYER R block (1)  |              |      |   |
| 01:51     |  |              |      | offensive rebound (5)   |
| 01:31     |  | 14-6         | 8    | 24 MAY A 2pt FG second chance in the paint, driving layup made (3)    |
| 01:18     | 5 RITTMEYER R 2pt FG in the paint, layup made (7)                                | 16-6         | 10   |   |
| 01:18     | 3 BIELSKIS Aassist (1)   |              |      |   |
| 00:55     |  |              |      | 24 MAY A 2pt FG in the paint, turnaround jump shot blocked            |
| 00:55     | 1 BROWN Mblock (2)   |              |      |   |
| 00:49     |  |              |      | 1 WHITE K offensive rebound (2)                                       |
| 00:38     | 5 RITTMEYER R steal (1)  |              |      | 34 GOODRICH E turnover lost ball (1)                                  |
| 00:30     | 11 PROVIE 2pt FG from turnover outside the paint, jump shot missed               |              |      |   |
| 00:22     |  |              |      | 12 CARVER H defensive rebound (2)                                     |
| 00:11     | 1 BROWN Msteal (1)   |              |      | 24 MAY A turnover lost ball (1)                                       |
| 00:05     | 1 BROWN M2pt FG fast break from turnover in the paint,<br>driving layup made (4) | 18-6         | 12   |   |
|           | BN   | ID OF PERIOD |      |   |
|           | V  | VIN 18-6 MIN |      |   |



#### Official Basketball Box Score - 1st Period **Minonk (Fieldcrest) at Winnebago** 03/03/22 Redbird Arena, Normal. IL 2A Semifinal #2

#### Officials:

## Minonk (Fieldcrest) - 6

|                  |       | FG  | 3P  | FT  | Re | bou | Inds | Fo | uls | ТР | 10 | то   | ет   | Blo   | cks    | +/-  |  |
|------------------|-------|-----|-----|-----|----|-----|------|----|-----|----|----|------|------|-------|--------|------|--|
| NO. Name         | Min   | M-A | M-A | M-A | OR | DR  | тот  | PF | FD  | 16 | AS | 10   | 51   | BS    | BA     | -/-  |  |
| 1 Kaitlin White  | 08:00 | 0-3 | 0-1 | 0-0 | 2  | 0   | 2    | 0  | 1   | 0  | 0  | 1    | 0    | 0     | 1      | -12  |  |
| 10 Carolyn Megow | 08:00 | 0-1 | 0-0 | 0-0 | 0  | 0   | 0    | 0  | 0   | 0  | 0  | 0    | 0    | 0     | 1      | -12  |  |
| 12 Haley Carver  | 08:00 | 0-1 | 0-0 | 0-0 | 0  | 2   | 2    | 0  | 0   | 0  | 0  | 0    | 1    | 0     | 0      | -12  |  |
| 24 Ashlyn May    | 08:00 | 1-3 | 0-0 | 1-2 | 0  | 0   | 0    | 1  | 1   | 3  | 0  | 1    | 0    | 0     | 1      | -12  |  |
| 34 Ella Goodrich | 08:00 | 0-1 | 0-0 | 3-4 | 1  | 0   | 1    | 0  | 2   | 3  | 0  | 1    | 0    | 0     | 0      | -12  |  |
| Team             |       |     |     |     | 1  | 1   | 2    |    |     | 0  |    | 0    |      |       |        |      |  |
| Totals           |       | 1-9 | 0-1 | 4-6 | 4  | 3   | 7    | 1  | 4   | 6  | 0  | 3    | 1    | 0     | 3      | -12  |  |
|                  |       |     |     |     |    |     |      |    |     |    | ٦  | Геch | nica | l Foi | ıls: N | IONE |  |

| /- | Shootin             | g By P   | eriod       |
|----|---------------------|----------|-------------|
| -  | 1 <sup>st</sup> FG% | 1-9      | 11.1%       |
| 2  | 3PT%                | 0-1      | 0.0%        |
| 2  | FT%                 | 4-6      | 66.7%       |
| 2  | GMFG%               | 1-9      | 11.1%       |
| 2  | 3PT%                | 0-1      | 0.0%        |
| 2  | FT%                 | 4-6      | 66.7%       |
| ~  | Dead Ba             | all Rebo | ounds: 0, 0 |

# Winnebago - 18

|      |                  |       | FG   | 3P  | FT  | Re | bou | nds | Fouls |    | тр | 10 | то | ет | Blocks |    | +/- |
|------|------------------|-------|------|-----|-----|----|-----|-----|-------|----|----|----|----|----|--------|----|-----|
| NO.  | Name             | Min   | M-A  | M-A | M-A | OR | DR  | тот | PF    | FD | IF | 2  | 10 | 31 | BS     | BA | -/- |
| 1    | Miyah Brown      | 08:00 | 2-3  | 0-0 | 0-0 | 2  | 2   | 4   | 1     | 0  | 4  | 0  | 1  | 1  | 2      | 0  | 12  |
| 3    | Annika Bielskis  | 08:00 | 1-2  | 1-2 | 0-0 | 0  | 1   | 1   | 1     | 0  | 3  | 1  | 0  | 0  | 0      | 0  | 12  |
| 5    | Renee Rittmeyer  | 08:00 | 3-3  | 1-1 | 0-0 | 1  | 1   | 2   | 0     | 0  | 7  | 2  | 0  | 1  | 1      | 0  | 12  |
| 15   | Campbell Schrank | 08:00 | 2-5  | 0-2 | 0-0 | 1  | 2   | 3   | 1     | 1  | 4  | 1  | 0  | 0  | 0      | 0  | 12  |
| 25   | Sarah Seger      | 04:38 | 0-1  | 0-0 | 0-0 | 1  | 0   | 1   | 1     | 0  | 0  | 0  | 0  | 0  | 0      | 0  | 5   |
| 11   | Ella Provi       | 03:22 | 0-2  | 0-1 | 0-0 | 0  | 0   | 0   | 0     | 0  | 0  | 1  | 0  | 0  | 0      | 0  | 7   |
| Tear | Team             |       |      |     |     | 0  | 0   | 0   |       |    | 0  |    | 0  |    |        |    |     |
| Tota | lls              |       | 8-16 | 2-6 | 0-0 | 5  | 6   | 11  | 4     | 1  | 18 | 5  | 1  | 2  | 3      | 0  | 12  |

Shooting By Period -/-2 2 2 2 1<sup>st</sup> FG% 8-16 50.0% **3PT%** 2-6 33.3% 0-0 0% FT% GM FG% 8-16 50.0% 3PT% 2-6 33.3% FT% 0-0 0.0%

Dead Ball Rebounds: 0, 0

|                  | MIN                      | WN                        |  |  |  |  |
|------------------|--------------------------|---------------------------|--|--|--|--|
| Biggest lead     | 0 (1 <sup>st</sup> 8:00) | 12 (1 <sup>st</sup> 0:05) |  |  |  |  |
| Best Scoring Run | 2 (1 <sup>st</sup> 6:02) | 7 (1 <sup>st</sup> 3:56)  |  |  |  |  |
| Lead Changes     |                          | 0                         |  |  |  |  |
| Times Tied       | 1                        |                           |  |  |  |  |
| Time with Lead   | 00:00                    | 06:52                     |  |  |  |  |

| Points from   | MIN | WN |
|---------------|-----|----|
| Turnovers     | 0   | 5  |
| Paint         | 2   | 12 |
| Second Chance | 3   | 2  |
| Fast Breaks   | 0   | 8  |
| Bench         | 0   | 0  |

| Те | chr | ica | Fo | ouls: | NON | IE |
|----|-----|-----|----|-------|-----|----|
|    |     |     |    |       |     |    |

| Peri | Period by Period Scoring |     |                   |    |    |  |  |  |  |  |
|------|--------------------------|-----|-------------------|----|----|--|--|--|--|--|
|      | 1st                      | 2nd | <b>3rd 4th</b> TC |    |    |  |  |  |  |  |
| MIN  | 6                        | 6   | 16                | 19 | 47 |  |  |  |  |  |
| ΜN   | 18                       | 16  | 8                 | 9  | 51 |  |  |  |  |  |



Officials:

| WIN       | 1 Brown M 3                                       | Bielskis A     | 5 Rittm | eyer R        | 11 Provi E                            | 15 Schrank C                      |
|-----------|---|----------------|---------|---------------|---------------------------------------|-----------------------------------|
| MIN       | 1 White K 10                                      | ) Megow C      | 12 Car  | <i>i</i> er H | 24 May A                              | 34 Goodrich E                     |
| Game Time | WIN   |                | Score   | Diff          |                                       | MIN                               |
| 07:44     |   |                |         |               | 24 MAY A 2pt FG in the p              | paint, driving layup missed       |
| 07:41     | 5 RITTMEYER R defensive rebound (3)               |                |         |               |                                       |                                   |
| 07:34     | 11 PROM E 3pt FG , jump shot made (3)             |                | 21-6    | 15            |                                       |                                   |
| 07:34     | 5 RITTMEYER R assist (3)                          |                |         |               |                                       |                                   |
| 07:13     | 3 BIELSKIS Asteal (1)                             |                |         |               | 10 MEGOW C turnover b                 | oad pass (1)                      |
| 07:08     | 15 SCHRANK C foul drawn (2)                       |                |         |               | 34 GOODRICH E foul sl                 | hooting (1 - 1)                   |
| 07:08     | 15 SCHRANK C free throw fast break 1 - 2 r        | made (5)       | 22-6    | 16            |                                       |                                   |
| 07:08     | 15 SCHRANK C free throw fast break 2 - 2 r        | made (6)       | 23-6    | 17            |                                       |                                   |
| 06:57     | jump ball situation                               |                |         |               |                                       |                                   |
| 06:57     | 3 BIELSKIS Asteal (2)                             |                |         |               | 24 MAY A turnover lost b              | all (2)                           |
| 06:35     | 3 BIELSKIS A 3pt FG from turnover, jump sh        | not made (6)   | 26-6    | 20            |                                       |                                   |
| 06:35     | 15 SCHRANK C assist (2)                           |                |         |               |                                       |                                   |
| 06:28     |   |                |         |               | Timeout 60 Sec                        |                                   |
| 06:15     |   |                | 26-9    | 17            | 12 CARVER H 3pt FG, j                 | ump shot made (3)                 |
| 06:15     |   |                |         |               | 1 WHITE K assist (1)                  |                                   |
| 06:02     | jump ball situation                               |                |         |               |                                       |                                   |
| 06:02     | 1 BROWN M turnover lost ball (2)                  |                |         |               | 10 MEGOW C steal (1)                  |                                   |
| 05:37     |   |                |         |               | 12 CARVER H turnover                  | bad pass (1)                      |
| 05:37     | 3 BIELSKIS A substitution out                     |                |         |               |                                       |                                   |
| 05:37     | 12 INTRAVAIA I substitution in                    |                |         |               |                                       |                                   |
| 05:18     | 11 PROM E foul drawn (1)                          |                |         |               | 10 MEGOW C foul perso                 | onal (1 - 2)                      |
| 05:15     | 15 SCHRANK C 2pt FG from turnover in the made (8) | paint, layup   | 28-9    | 19            |                                       |                                   |
| 05:15     | 1 BROWN Massist (1)                               |                |         |               |                                       |                                   |
| 04:41     |   |                |         |               | 34 GOODRICH E 2pt FC                  | G in the paint, jump shot missed  |
| 04:39     |   |                |         |               | 10 MEGOW C offensive                  | rebound (1)                       |
| 04:37     |   |                |         |               | 10 MEGOW C 2pt FG se<br>layup blocked | cond chance in the paint, driving |
| 04:37     | 1 BROWN Mblock (3)                                |                |         |               |                                       |                                   |
| 04:37     |   |                |         |               | offensive rebound (9)                 |                                   |
| 04:34     |   |                |         |               | 24 MAY A turnover travel              | (3)                               |
| 04:22     | 15 SCHRANK C turnover bad pass (1)                |                |         |               | 1 WHITE K steal (1)                   |                                   |
| 04:09     |   |                | 28-12   | 16            | 1 WHITE K 3pt FG from                 | turnover, jump shot made (3)      |
| 04:09     |   |                |         |               | 34 GOODRICH E assist                  | t (1)                             |
| 03:50     | 1 BROWN M2pt FG in the paint, pull up jum         | np shot missed |         |               |                                       |                                   |
| 03:47     |   |                |         |               | 34 GOODRICH E defens                  | sive rebound (2)                  |
| 03:38     | 11 PROM E steal (1)                               |                |         |               | 34 GOODRICH E turnov                  | er bad pass (2)                   |
| 03:31     | 15 SCHRANK C turnover lost ball (2)               |                |         |               | 34 GOODRICH E steal (                 | (1)                               |
| 03:31     | 11 PROM E substitution out                        |                |         |               |                                       |                                   |
| 03:31     | 3 BIELSKIS A substitution in                      |                |         |               |                                       |                                   |
| 03:31     |   |                | Timeou  | media         |                                       |                                   |
| 03:31     | 15 SCHRANK C substitution out                     |                |         |               |                                       |                                   |
| 03:31     | 25 SEGER S substitution in                        |                |         |               |                                       |                                   |
| 03:20     |   |                |         |               | 1 WHITE K turnover drib               | bling violation (2)               |



# K) (S/:

# Official Basketball Play by Play - 2nd Period **Minonk (Fieldcrest) at Winnebago** 03/03/22 Redbird Arena, Normal. IL 2A Semifinal #2

| Game Time | WIN   | Score     | Diff | MIN  |
|-----------|---|-----------|------|--|
| 03:04     | 25 SEGER S 2pt FG from turnover in the paint, turnaround jump shot blocked    |           |      |  |
| 03:04     |   |           |      | 34 GOODRICH E block (1)  |
| 02:59     | 5 RITTMEYER R offensive rebound (4)   |           |      |  |
| 02:58     | 5 RITTMEYER R 2pt FG from turnover second chance in the paint, layup made (9) | 30-12     | 18   |  |
| 02:47     |   |           |      | 12 CARVER H 2pt FG outside the paint, pull up jump shot missed |
| 02:44     | 1 BROWN M defensive rebound (5)   |           |      |  |
| 02:08     | 5 RITTMEYER R turnover bad pass (1)   |           |      |  |
| 02:08     |   |           |      | 12 CARVER H substitution out                                   |
| 02:08     |   |           |      | 30 CELIS A substitution in                                     |
| 01:47     |   |           |      | 34 GOODRICH E 3pt FG from turnover, jump shot missed           |
| 01:43     | 25 SEGER S defensive rebound (2)  |           |      |  |
| 01:37     | 5 RITTMEYER R foul drawn (1)  |           |      | 24 MAY A foul shooting (2 - 3)                                 |
| 01:37     | 5 RITTMEYER R free throw 1 - 1 made (10)                                      | 31-12     | 19   |  |
| 01:37     |   |           |      | 10 MEGOW C substitution out                                    |
| 01:37     |   |           |      | 12 CARVER H substitution in                                    |
| 01:37     | 5 RITTMEYER R turnover lane violation (2)                                     |           |      |  |
| 01:12     | jump ball situation   |           |      |  |
| 01:12     | 3 BIELSKIS Asteal (3)   |           |      | 34 GOODRICH E turnover lost ball (3)                           |
| 01:12     |   |           |      | 24 MAY A substitution out                                      |
| 01:12     |   |           |      | 10 MEGOW C substitution in                                     |
| 00:56     | 12 INTRAVAIA I 2pt FG from turnover in the paint, layup missed                |           |      |  |
| 00:53     | 25 SEGER S offensive rebound (3)  |           |      |  |
| 00:50     | 3 BIELSKIS A 3pt FG from turnover second chance, jump shot made (9)           | 34-12     | 22   |  |
| 00:50     | 5 RITTMEYER R assist (4)  |           |      |  |
| 00:29     |   |           |      | 34 GOODRICH E 3pt FG, step back jump shot missed               |
| 00:24     | 25 SEGER S defensive rebound (4)  |           |      |  |
| 00:19     | 3 BIELSKIS A 3pt FG , jump shot missed  |           |      |  |
| 00:16     |   |           |      | 30 CELIS A defensive rebound (1)                               |
| 00:00     |   |           |      | 1 WHITE K 2pt FG outside the paint, jump shot missed           |
| 00:00     |   |           |      | offensive dead ball rebound (1)                                |
|           | ENC   | OF PERIOD |      |  |



#### Official Basketball Box Score - 2nd Period **Minonk (Fieldcrest) at Winnebago** 03/03/22 Redbird Arena, Normal. IL 2A Semifinal #2

#### Officials:

#### Minonk (Fieldcrest) - 6

|      |               |       | FG  | 3P  | FT  | Re | bou | nds | Fo | uls | ТР | 46 | то          | ет   | Blo   | cks    | +/-        |
|------|---------------|-------|-----|-----|-----|----|-----|-----|----|-----|----|----|-------------|------|-------|--------|------------|
| NO.  | Name          | Min   | M-A | M-A | M-A | OR | DR  | тот | PF | FD  | 16 | AS | 10          | 31   | BS    | BA     | <b>T/-</b> |
| 1    | Kaitlin White | 08:00 | 1-2 | 1-1 | 0-0 | 0  | 0   | 0   | 0  | 0   | 3  | 1  | 1           | 1    | 0     | 0      | -10        |
| 10   | Carolyn Megow | 07:35 | 0-1 | 0-0 | 0-0 | 1  | 0   | 1   | 1  | 0   | 0  | 0  | 1           | 1    | 0     | 1      | -10        |
| 12   | Haley Carver  | 07:29 | 1-2 | 1-1 | 0-0 | 0  | 0   | 0   | 0  | 0   | 3  | 0  | 1           | 0    | 0     | 0      | -9         |
| 24   | Ashlyn May    | 06:48 | 0-1 | 0-0 | 0-0 | 0  | 0   | 0   | 1  | 0   | 0  | 0  | 2           | 0    | 0     | 0      | -7         |
| 34   | Ella Goodrich | 08:00 | 0-3 | 0-2 | 0-0 | 0  | 1   | 1   | 1  | 0   | 0  | 1  | 2           | 1    | 1     | 0      | -10        |
| 30   | Aliah Celis   | 02:08 | 0-0 | 0-0 | 0-0 | 0  | 1   | 1   | 0  | 0   | 0  | 0  | 0           | 0    | 0     | 0      | -4         |
| Tean | n             |       |     |     |     | 1  | 0   | 1   |    |     | 0  |    | 0           |      |       |        |            |
| Tota | ls            |       | 2-9 | 2-4 | 0-0 | 2  | 2   | 4   | 3  | 0   | 6  | 2  | 7           | 3    | 1     | 1      | -10        |
|      |               |       |     |     |     |    |     |     |    |     |    | ٦  | <b>Tech</b> | nica | l Fou | IIS: N | IONE       |

| ,   | Shootin             | g By P | eriod    |  |  |  |  |
|-----|---------------------|--------|----------|--|--|--|--|
| -/- | 2 <sup>nd</sup> FG% | 2-9    | 22.2%    |  |  |  |  |
| 10  | 3PT%                | 2-4    | 50.0%    |  |  |  |  |
| 10  | FT%                 | 0-0    | 0%       |  |  |  |  |
| .9  | GMFG%               | 2-9    | 22.2%    |  |  |  |  |
| .7  | 3PT%                | 2-4    | 50.0%    |  |  |  |  |
| 10  | FT%                 | 0-0    | 0.0%     |  |  |  |  |
|     | Dead B              |        | unde 1 0 |  |  |  |  |

Dead Ball Rebounds: 1, 0

## Winnebago - 16

|      |                      |       | FG  | 3P  | FT  | Re | bou | nds | Fo | uls | ΤР  | 10 | то | ет | Blo | cks | +/- |
|------|----------------------|-------|-----|-----|-----|----|-----|-----|----|-----|-----|----|----|----|-----|-----|-----|
| NO.  | Name                 | Min   | M-A | M-A | M-A | OR | DR  | тот | PF | FD  | IF  | AS | 10 | 31 | BS  | BA  | +/- |
| 1    | Miyah Brown          | 08:00 | 0-1 | 0-0 | 0-0 | 0  | 1   | 1   | 0  | 0   | 0   | 1  | 1  | 0  | 1   | 0   | 10  |
| 3    | Annika Bielskis      | 05:54 | 2-3 | 2-3 | 0-0 | 0  | 0   | 0   | 0  | 0   | 6   | 0  | 0  | 3  | 0   | 0   | 11  |
| 5    | Renee Rittmeyer      | 08:00 | 1-1 | 0-0 | 1-1 | 1  | 1   | 2   | 0  | 1   | 3   | 2  | 2  | 0  | 0   | 0   | 10  |
| 15   | Campbell Schrank     | 04:29 | 1-1 | 0-0 | 2-2 | 0  | 0   | 0   | 0  | 1   | 4   | 1  | 2  | 0  | 0   | 0   | 4   |
| 25   | Sarah Seger          | 03:31 | 0-1 | 0-0 | 0-0 | 1  | 2   | 3   | 0  | 0   | 0   | 0  | 0  | 0  | 0   | 1   | 6   |
| 11   | Ella Provi           | 04:29 | 1-1 | 1-1 | 0-0 | 0  | 0   | 0   | 0  | 1   | 3   | 0  | 0  | 1  | 0   | 0   | 4   |
| 12   | llaina Intravaia     | 05:37 | 0-1 | 0-0 | 0-0 | 0  | 0   | 0   | 0  | 0   | 0   | 0  | 0  | 0  | 0   | 0   | 5   |
| Tear | n                    |       |     |     |     | 0  | 0   | 0   |    |     | 0   |    | 0  |    |     |     |     |
| Tota | ls                   |       | 5-9 | 3-4 | 3-3 | 2  | 4   | 6   | 0  | 3   | 16  | 4  | 5  | 4  | 1   | 1   | 10  |
|      | Technical Fouls: NON |       |     |     |     |    |     |     |    |     | ONE |    |    |    |     |     |     |

Shooting By Period +/-2<sup>nd</sup> FG% 5-9 55.6% **3PT%** 3-4 75.0% 100% FT% 3-3 GM FG% 5-9 55.6% 75.0% 3PT% 3-4 FT% 3-3 100.0%

Dead Ball Rebounds: 0, 0

|                  | MIN WN                   |                           |  |  |  |  |  |  |
|------------------|--------------------------|---------------------------|--|--|--|--|--|--|
| Biggest lead     | 0 (1 <sup>st</sup> 8:00) | 22 (2 <sup>nd</sup> 0:50) |  |  |  |  |  |  |
| Best Scoring Run | 3 (2 <sup>nd</sup> 6:15) | 8 (2 <sup>nd</sup> 6:35)  |  |  |  |  |  |  |
| Lead Changes     |                          | 0                         |  |  |  |  |  |  |
| Times Tied       | 0                        |                           |  |  |  |  |  |  |
| Time with Lead   | 00:00                    | 07:44                     |  |  |  |  |  |  |

| Points from   | MIN | ΜN |
|---------------|-----|----|
| Turnovers     | 3   | 12 |
| Paint         | 0   | 4  |
| Second Chance | 0   | 5  |
| Fast Breaks   | 0   | 2  |
| Bench         | 0   | 3  |

| Peri | Period by Period Scoring |     |     |     |     |  |  |  |  |  |
|------|--------------------------|-----|-----|-----|-----|--|--|--|--|--|
|      | 1st                      | 2nd | 3rd | 4th | TOT |  |  |  |  |  |
| ΜΙΝ  | 6                        | 6   | 16  | 19  | 47  |  |  |  |  |  |
| ΜN   | 18                       | 16  | 8   | 9   | 51  |  |  |  |  |  |



#### Official Basketball Box Score - First Half Minonk (Fieldcrest) at Winnebago 03/03/22 Redbird Arena, Normal. IL 2A Semifinal #2

Officials:

#### Minonk (Fieldcrest) - 12

|                  |       | FG   | 3P  | FT  | Re | bou | Inds | Fo | uls | ТР | 10 | то  | ет    | Blo | cks            | +/-        | Shootin             | g By Pe          |
|------------------|-------|------|-----|-----|----|-----|------|----|-----|----|----|-----|-------|-----|----------------|------------|---------------------|------------------|
| NO. Name         | Min   | M-A  | M-A | M-A | OR | DR  | тот  | PF | FD  |    | AS | 10  | 31    | BS  | BA             | <b>+/-</b> | 1 <sup>st</sup> FG% | 1-9              |
| 1 Kaitlin White  | 16:00 | 1-5  | 1-2 | 0-0 | 2  | 0   | 2    | 0  | 1   | 3  | 1  | 2   | 1     | 0   | 1              | -22        | 3PT%                | 0-1              |
| 10 Carolyn Megow | 15:35 | 0-2  | 0-0 | 0-0 | 1  | 0   | 1    | 1  | 0   | 0  | 0  | 1   | 1     | 0   | 2              | -22        | FT%                 | 4-6              |
| 12 Haley Carver  | 15:29 | 1-3  | 1-1 | 0-0 | 0  | 2   | 2    | 0  | 0   | 3  | 0  | 1   | 1     | 0   | 0              | -21        | 2 <sup>nd</sup> FG% | 2-9              |
| 24 Ashlyn May    | 14:48 | 1-4  | 0-0 | 1-2 | 0  | 0   | 0    | 2  | 1   | 3  | 0  | 3   | 0     | 0   | 1              | -19        | 3PT%                | 2-4              |
| 34 Ella Goodrich | 16:00 | 0-4  | 0-2 | 3-4 | 1  | 1   | 2    | 1  | 2   | 3  | 1  | 3   | 1     | 1   | 0              | -22        | FT%                 | 0-0              |
| 30 Aliah Celis   | 02:08 | 0-0  | 0-0 | 0-0 | 0  | 1   | 1    | 0  | 0   | 0  | 0  | 0   | 0     | 0   | 0              | -4         | GMFG%               | 3-18             |
| Team             |       |      |     |     | 2  | 1   | 3    |    |     | 0  |    | 0   |       |     |                |            | 3PT%<br>FT%         | 2-5<br>4-6       |
| Totals           |       | 3-18 | 2-5 | 4-6 | 6  | 5   | 11   | 4  | 4   | 12 | 2  | 10  | 4     | 1   | 4              | -22        |                     | 4-0<br>all Rebou |
|                  |       |      |     |     |    |     |      |    |     |    | ٦  | ech | nical | Fou | I <b>IS:</b> N | IONE       | Dead De             |                  |

Winnebago - 34

Rebounds FG 3P FT Fouls Blocks TΡ AS то ST +/-NO. Name Min OR DR TOT PF FD BS BA M-A M-A M-A 1 Miyah Brown 16:00 2-4 0-0 0-0 2 3 5 1 0 4 1 2 1 3 0 22 3 Annika Bielskis 13:54 3-5 3-5 0-0 0 1 1 1 0 9 1 0 3 0 0 23 16:00 2 2 10 2 22 5 Renee Rittmeyer 0 1 4 0 4-4 1-1 1-1 4 1 1 15 Campbell Schrank 12:29 3-6 0-2 2-2 1 2 3 1 2 8 2 2 0 0 0 16 25 Sarah Seger 08:09 0-2 0-0 0-0 2 2 4 0 0 0 0 0 0 11 1 1 11 Ella Provi 07:51 1-3 0-0 0 0 0 0 3 0 11 1-2 1 1 1 0 0 12 Ilaina Intravaia 05:37 0-1 0-0 0-0 0 0 0 0 0 0 0 0 0 0 0 5 0 0 0 0 0 Team 4 34 13-25 5-10 3-3 7 10 17 6 22 **Totals** 4 9 6 4 1

Shooting By Period 1<sup>st</sup> FG% 8-16 50.0% 33.3% 3PT% 2-6 FT% 0-0 0% 2<sup>nd</sup> FG% 5-9 55.6% 3PT% 3-4 75.0% 3-3 100% FT% GMFG% 13-25 52.0% 3PT% 5-10 50.0% FT% 3-3 100.0% Dead Ball Rebounds: 0, 0

|                  | MIN                      | WIN                       |
|------------------|--------------------------|---------------------------|
| Biggest lead     | 0 (1 <sup>st</sup> 8:00) | 22 (2 <sup>nd</sup> 0:50) |
| Best Scoring Run | 3 (2 <sup>nd</sup> 6:15) | 12 (2 <sup>nd</sup> 6:35) |
| Lead Changes     |                          | 0                         |
| Times Tied       |                          | 1                         |
| Time with Lead   | 00:00                    | 14:52                     |

| Points from   | MIN | WN |
|---------------|-----|----|
| Turnovers     | 3   | 17 |
| Paint         | 2   | 16 |
| Second Chance | 3   | 7  |
| Fast Breaks   | 0   | 10 |
| Bench         | 0   | 3  |

Technical Fouls: NONE

| Peri | od k | oy Pe | erioc | Sc  | oring |
|------|------|-------|-------|-----|-------|
|      | 1st  | 2nd   | 3rd   | 4th | TOT   |
| MIN  | 6    | 6     | 16    | 19  | 47    |
| ΜN   | 18   | 16    | 8     | 9   | 51    |

## eriod 11.1% 0.0% 66.7% 22.2%

50.0% 0% 16.7% 40.0% 66.7%

ounds: 1, 0



Game Time: 4:30 PM Game Duration: 1:29

Officials:

| WIN       | 1 Brown M 3 Bielskis A  | 5 Rittmeye          | er R | 15 Schrank C                               | 25 Seger S                         |
|-----------|---|---------------------|------|--|------------------------------------|
| MIN       | 1 White K 10 Megow C  | 12 Carver           | Н    | 24 May A                                   | 34 Goodrich E                      |
| Game Time | WIN   | Score               | Diff |  | MIN                                |
| 08:00     | 12 INTRAVAIA I substitution out                                     |                     |      |  |                                    |
| 08:00     | 15 SCHRANK C substitution in  |                     |      |  |                                    |
| 08:00     |   |                     |      | 30 CELIS A substitution                    | n out                              |
| 08:00     |   |                     |      | 24 MAY A substitution in                   | n                                  |
| 07:49     |   | 34-15               | 19   | 1 WHITE K 3pt FG, jurr                     | np shot made (6)                   |
| 07:49     |   |                     |      | 12 CARVER H assist (*                      | 1)                                 |
| 07:13     | 15 SCHRANK C 2pt FG in the paint, driving layup missed              |                     |      |  |                                    |
| 07:09     | 25 SEGER S offensive rebound (5)                                    |                     |      |  |                                    |
| 07:09     | 25 SEGER S 2pt FG second chance in the paint, layup missed          |                     |      |  |                                    |
| 07:09     | 25 SEGER S offensive rebound (6)                                    |                     |      |  |                                    |
| 07:09     | 25 SEGER S 2pt FG second chance in the paint, layup blocked         |                     |      |  |                                    |
| 07:09     |   |                     |      | 1 WHITE K block (1)                        |                                    |
| 07:09     | offensive rebound (20)  |                     |      |  |                                    |
| 07:03     | 25 SEGER S turnover lost ball (1)                                   |                     |      | 24 MAY A steal (1)                         |                                    |
| 06:56     |   | 34-18               | 16   | 1 WHITE K 3pt FG fast<br>(9)               | break from turnover, jump shot mad |
| 06:56     |   |                     |      | 24 MAY Aassist (1)                         |                                    |
| 06:45     | 3 BIELSKIS Aturnover bad pass (1)                                   |                     |      | 1 WHITE K steal (2)                        |                                    |
| 06:39     |   |                     |      | 12 CARVER H 3pt FG fi                      | rom turnover, jump shot blocked    |
| 06:39     | 5 RITTMEYER R block (2)   |                     |      |  |                                    |
| 06:33     |   |                     |      | 34 GOODRICH E offen                        | sive rebound (3)                   |
| 06:32     |   |                     |      | 34 GOODRICH E 2pt F<br>paint, layup missed | G from turnover second chance in t |
| 06:30     | 5 RITTMEYER R defensive rebound (5)                                 |                     |      |  |                                    |
| 06:29     | 5 RITTMEYER R 2pt FG fast break in the paint, driving layumade (12) | <sup>ip</sup> 36-18 | 18   |  |                                    |
| 06:19     |   |                     |      | 24 MAY A 2pt FG in the                     | paint, layup missed                |
| 06:16     | 25 SEGER S defensive rebound (7)                                    |                     |      |  |                                    |
| 05:57     | 25 SEGER S 2pt FG in the paint, layup missed                        |                     |      |  |                                    |
| 05:57     | offensive rebound (23)  |                     |      |  |                                    |
| 05:55     | 3 BIELSKIS A 3pt FG second chance, jump shot missed                 |                     |      |  |                                    |
| 05:52     |   |                     |      | 1 WHITE K defensive re                     | ebound (3)                         |
| 05:31     |   |                     |      | 24 MAY A 2pt FG in the                     | paint, driving layup missed        |
| 05:27     | 25 SEGER S defensive rebound (8)                                    |                     |      |  |                                    |
| 05:11     | 1 BROWN M2pt FG in the paint, pull up jump shot missed              | 1                   |      |  |                                    |
| 05:08     | 5 RITTMEYER R offensive rebound (6)                                 |                     |      |  |                                    |
| 05:07     | 5 RITTMEYER R 2pt FG second chance in the paint, layup missed       |                     |      |  |                                    |
| 05:04     | 5 RITTMEYER R offensive rebound (7)                                 |                     |      |  |                                    |
| 04:55     | 1 BROWN M turnover travel (3)                                       |                     |      |  |                                    |
| 04:55     | 25 SEGER S substitution out   |                     |      |  |                                    |
| 04:55     | 11 PROVIE substitution in   |                     |      |  |                                    |
| 04:43     |   |                     |      | 24 MAY A 3nt FG from t                     | urnover, jump shot missed          |





# Official Basketball Play by Play - 3rd Period **Minonk (Fieldcrest) at Winnebago** 03/03/22 Redbird Arena, Normal. IL 2A Semifinal #2

| Game Time | WIN  | Score  | Diff    | MIN  |
|-----------|--|--------|---------|--|
| 04:40     |  |        |         | 1 WHITE K offensive rebound (4)  |
| 04:35     |  |        |         | 10 MEGOW C 2pt FG from turnover second chance in the paint, driving layup blocked      |
| 04:35     | 1 BROWN Mblock (4)   |        |         |  |
| 04:34     |  |        |         | 34 GOODRICH E offensive rebound (4)  |
| 04:34     | 15 SCHRANK C foul personal (2 - 1)                                   |        |         | 34 GOODRICH E foul drawn (3)   |
| 04:30     |  |        |         | 24 MAY A 2pt FG from turnover second chance in the paint<br>jump shot missed           |
| 04:26     | 15 SCHRANK C defensive rebound (4)                                   |        |         |  |
| 04:03     | 5 RITTMEYER R 2pt FG outside the paint, pull up jump shot missed     |        |         |  |
| 03:59     |  |        |         | 24 MAY A defensive rebound (1)   |
| 03:55     |  | Timeou | t media |  |
| 03:47     |  | 36-21  | 15      | 12 CARVER H 3pt FG, jump shot made (6)   |
| 03:47     |  |        |         | 24 MAY Aassist (2)   |
| 03:28     | 5 RITTMEYER R turnover bad pass (3)                                  |        |         | 10 MEGOW C steal (2)   |
| 03:19     |  |        |         | 1 WHITE K 2pt FG from turnover in the paint, jump shot missed                          |
| 03:16     |  |        |         | 10 MEGOW C offensive rebound (2)   |
| 03:14     |  | 36-23  | 13      | 24 MAY A 2pt FG from turnover second chance in the pain<br>floating jump shot made (5) |
| 03:00     | 15 SCHRANK C 2pt FG in the paint, driving layup missed               |        |         |  |
| 02:58     | 15 SCHRANK C offensive rebound (5)                                   |        |         |  |
| 02:57     | 15 SCHRANK C 2pt FG second chance in the paint, layup made (10)      | 38-23  | 15      |  |
| 02:52     |  |        |         | 24 MAY A substitution out  |
| 02:52     |  |        |         | 30 CELIS A substitution in   |
| 02:44     |  |        |         | 34 GOODRICH E 2pt FG in the paint, driving layup missed                                |
| 02:40     | 15 SCHRANK C defensive rebound (6)                                   |        |         |  |
| 02:38     | 15 SCHRANK C 2pt FG fast break in the paint, driving layup made (12) | 40-23  | 17      |  |
| 02:25     | 15 SCHRANK C foul personal (3 - 2)                                   |        |         | 34 GOODRICH E foul drawn (4)   |
| 02:23     |  |        |         | 10 MEGOW C 2pt FG in the paint, layup missed   |
| 02:20     | 15 SCHRANK C defensive rebound (7)                                   |        |         |  |
| 02:14     | 3 BIELSKIS A 3pt FG , jump shot missed                               |        |         |  |
| 02:11     | 1 BROWN Moffensive rebound (6)                                       |        |         |  |
| 02:05     | 15 SCHRANK C 2pt FG second chance in the paint, layup made (14)      | 42-23  | 19      |  |
| 02:05     | 11 PROM E assist (2)   |        |         |  |
| 01:47     |  | 42-26  | 16      | 1 WHITE K 3pt FG, step back jump shot made (12)  |
| 01:34     | 1 BROWN M turnover lost ball (4)                                     |        |         | 34 GOODRICH E steal (2)  |
| 01:34     | 1 BROWN Mfoul personal (2 - 3)                                       |        |         | 34 GOODRICH E foul drawn (5)   |
| 01:33     |  |        |         | Timeout 60 Sec   |
| 01:33     |  |        |         | 30 CELIS A substitution out  |
| 01:33     |  |        |         | 24 MAY A substitution in   |
| 01:19     |  | 42-28  | 14      | 1 WHITE K 2pt FG from turnover outside the paint, floating jump shot made (14)         |
| 01:07     | 11 PROM E 3pt FG , jump shot missed                                  |        |         |  |
| 01:03     |  |        |         | 1 WHITE K defensive rebound (5)  |
| 00:34     |  |        |         | 12 CARVER H 3pt FG , jump shot missed  |
| 00:31     |  |        |         | 10 MEGOW C offensive rebound (3)   |
| 00:26     |  |        |         | 10 MEGOW C turnover bad pass (2)   |



# Official Basketball Play by Play - 3rd Period **Minonk (Fieldcrest) at Winnebago** 03/03/22 Redbird Arena, Normal. IL 2A Semifinal #2

| Game Time | WIN  | Score       | Diff | MIN  |
|-----------|--|-------------|------|--|
| 00:17     | 15 SCHRANK C 2pt FG from turnover in the paint, driving layup missed |             |      |  |
| 00:11     |  |             |      | 34 GOODRICH E defensive rebound (5)                      |
| 00:08     |  |             |      | 1 WHITE K 2pt FG in the paint, floating jump shot missed |
| 00:05     | 3 BIELSKIS A defensive rebound (2)                                   |             |      |  |
| 00:00     | 5 RITTMEYER R 2pt FG outside the paint, jump shot missed             |             |      |  |
| 00:00     | offensive dead ball rebound (1)                                      |             |      |  |
|           | ENI  | OF PERIOD   |      |  |
|           | W  | N 42-28 MIN |      |  |



#### Official Basketball Box Score - 3rd Period Minonk (Fieldcrest) at Winnebago 03/03/22 Redbird Arena, Normal. IL 2A Semifinal #2

Officials:

#### Minonk (Fieldcrest) - 16

|          |            |       | FG   | 3P  | FT  | Re | bou | nds | Fo | uls | ΤР | 10 | то   | ет    | Blo  | cks   | +/-        |
|----------|------------|-------|------|-----|-----|----|-----|-----|----|-----|----|----|------|-------|------|-------|------------|
| NO. Nan  | ne         | Min   | M-A  | M-A | M-A | OR | DR  | тот | PF | FD  | 16 | Æ  | 10   | 31    | BS   | BA    | <b>+/-</b> |
| 1 Kaitl  | lin White  | 08:00 | 4-6  | 3-3 | 0-0 | 1  | 2   | 3   | 0  | 0   | 11 | 0  | 0    | 1     | 1    | 0     | 8          |
| 10 Card  | olyn Megow | 08:00 | 0-2  | 0-0 | 0-0 | 2  | 0   | 2   | 0  | 0   | 0  | 0  | 1    | 1     | 0    | 1     | 8          |
| 12 Hale  | ey Carver  | 08:00 | 1-3  | 1-3 | 0-0 | 0  | 0   | 0   | 0  | 0   | 3  | 1  | 0    | 0     | 0    | 1     | 8          |
| 24 Ashl  | lyn May    | 06:41 | 1-5  | 0-1 | 0-0 | 0  | 1   | 1   | 0  | 0   | 2  | 2  | 0    | 1     | 0    | 0     | 9          |
| 34 Ella  | Goodrich   | 08:00 | 0-2  | 0-0 | 0-0 | 2  | 1   | 3   | 0  | 3   | 0  | 0  | 0    | 1     | 0    | 0     | 8          |
| 30 Aliah | h Celis    | 01:19 | 0-0  | 0-0 | 0-0 | 0  | 0   | 0   | 0  | 0   | 0  | 0  | 0    | 0     | 0    | 0     | -1         |
| Team     |            |       |      |     |     | 0  | 0   | 0   |    |     | 0  |    | 0    |       |      |       |            |
| Totals   |            |       | 6-18 | 4-7 | 0-0 | 5  | 4   | 9   | 0  | 3   | 16 | 3  | 1    | 4     | 1    | 2     | 8          |
|          |            |       |      |     |     |    |     |     |    |     |    | Т  | echr | nical | Foul | Is: N | ONE        |

Shooting By Period 3<sup>rd</sup> FG% 6-18 33.3% 3PT% 4-7 57.1% 0-0 0% FT% GMFG% 6-18 33.3% 3PT% 4-7 57.1% 0-0 0.0% FT%

Dead Ball Rebounds: 0, 0

# Winnebago - 8

|      |                  |       | FG   | 3P  | FT  | Re | eboι | Inds | Fo | uls | ΤР | ٨٩ | то | ст | Blo | cks | +/- |
|------|------------------|-------|------|-----|-----|----|------|------|----|-----|----|----|----|----|-----|-----|-----|
| NO.  | Name             | Min   | M-A  | M-A | M-A | OR | DR   | тот  | PF | FD  | 16 | 2  | 10 | 31 | BS  | BA  | -/- |
| 1    | Miyah Brown      | 08:00 | 0-1  | 0-0 | 0-0 | 1  | 0    | 1    | 1  | 0   | 0  | 0  | 2  | 0  | 1   | 0   | -8  |
| 3    | Annika Bielskis  | 08:00 | 0-2  | 0-2 | 0-0 | 0  | 1    | 1    | 0  | 0   | 0  | 0  | 1  | 0  | 0   | 0   | -8  |
| 5    | Renee Rittmeyer  | 08:00 | 1-4  | 0-0 | 0-0 | 2  | 1    | 3    | 0  | 0   | 2  | 0  | 1  | 0  | 1   | 0   | -8  |
| 15   | Campbell Schrank | 08:00 | 3-6  | 0-0 | 0-0 | 1  | 3    | 4    | 2  | 0   | 6  | 0  | 0  | 0  | 0   | 0   | -8  |
| 25   | Sarah Seger      | 03:05 | 0-3  | 0-0 | 0-0 | 2  | 2    | 4    | 0  | 0   | 0  | 0  | 1  | 0  | 0   | 1   | -4  |
| 12   | llaina Intravaia | 00:00 | 0-0  | 0-0 | 0-0 | 0  | 0    | 0    | 0  | 0   | 0  | 0  | 0  | 0  | 0   | 0   | 0   |
| 11   | Ella Provi       | 04:55 | 0-1  | 0-1 | 0-0 | 0  | 0    | 0    | 0  | 0   | 0  | 1  | 0  | 0  | 0   | 0   | -4  |
| Tear | n                |       |      |     |     | 2  | 0    | 2    |    |     | 0  |    | 0  |    |     |     |     |
| Tota | ls               |       | 4-17 | 0-3 | 0-0 | 8  | 7    | 15   | 3  | 0   | 8  | 1  | 5  | 0  | 2   | 1   | -8  |

Shooting By Period 3<sup>rd</sup> FG% 4-17 23.5% 0.0% 3PT% 0-3 FT% 0-0 0% GMFG% 4-17 23.5% 3PT% 0-3 0.0% FT% 0-0 0.0%

Dead Ball Rebounds: 1, 0

|                  | MIN                      | WIN                       |
|------------------|--------------------------|---------------------------|
| Biggest lead     | 0 (1 <sup>st</sup> 8:00) | 19 (3 <sup>rd</sup> 7:49) |
| Best Scoring Run | 6 (3 <sup>rd</sup> 6:56) | 6 (3 <sup>rd</sup> 2:05)  |
| Lead Changes     |                          | 0                         |
| Times Tied       |                          | 0                         |
| Time with Lead   | 00:00                    | 07:49                     |

| Points from   | MIN | WN |
|---------------|-----|----|
| Turnovers     | 7   | 0  |
| Paint         | 2   | 8  |
| Second Chance | 2   | 4  |
| Fast Breaks   | 3   | 4  |
| Bench         | 0   | 0  |

| Technical Fouls: NONE |
|-----------------------|
|-----------------------|

| Period by Period Scoring |                   |    |    |    |    |  |  |  |  |  |  |  |  |
|--------------------------|-------------------|----|----|----|----|--|--|--|--|--|--|--|--|
|                          | 1st 2nd 3rd 4th ⊺ |    |    |    |    |  |  |  |  |  |  |  |  |
| MIN                      | 6                 | 6  | 16 | 19 | 47 |  |  |  |  |  |  |  |  |
| ΜN                       | 18                | 16 | 8  | 9  | 51 |  |  |  |  |  |  |  |  |



Game Time: 4:30 PM Game Duration: 1:29

Officials:

| WIN       | 1 Brown M 3 Bielskis A                                       | 5 Rittr | neyer R  | 11 Provi E                                   | 15 Schrank C                         |  |  |  |  |
|-----------|--|---------|----------|--|--------------------------------------|--|--|--|--|
| MIN       | 1 White K 10 Megow C   | 12 Ca   | ver H    | 24 May A                                     | 34 Goodrich E                        |  |  |  |  |
| Game Time | WIN  | Score   | Diff     | MIN  |                                      |  |  |  |  |
| 07:37     | 15 SCHRANK C foul drawn (3)                                  |         |          | 10 MEGOW C foul perso                        | onal (2 - 1)                         |  |  |  |  |
| 07:35     | 5 RITTMEYER R turnover travel (4)                            |         |          |  |                                      |  |  |  |  |
| 07:18     | 1 BROWN M foul shooting (3 - 1)                              |         |          | 34 GOODRICH E foul d                         | rawn (6)                             |  |  |  |  |
| 07:18     |  | 42-29   | 13       | 34 GOODRICH E free th                        | nrow 1 - 2 made (4)                  |  |  |  |  |
| 07:17     |  |         |          | 34 GOODRICH E free th                        | nrow 2 - 2 missed                    |  |  |  |  |
| 07:16     | 5 RITTMEYER R defensive rebound (8)                          |         |          |  |                                      |  |  |  |  |
| 07:02     | 15 SCHRANK C 2pt FG in the paint, driving layup made (16)    | 44-29   | 15       |  |                                      |  |  |  |  |
| 06:40     |  | 44-31   | 13       | 1 WHITE K 2pt FG in the                      | e paint, driving layup made (16)     |  |  |  |  |
| 06:38     | 5 RITTMEYER R turnover travel (5)                            |         |          |  |                                      |  |  |  |  |
| 06:38     | 11 PROM E substitution out                                   |         |          |  |                                      |  |  |  |  |
| 06:38     | 25 SEGER S substitution in                                   |         |          |  |                                      |  |  |  |  |
| 06:30     |  | 44-33   | 11       | 34 GOODRICH E 2pt F0<br>jump shot made (6)   | G from turnover outside the paint,   |  |  |  |  |
| 06:30     |  |         |          | 12 CARVER Hassist (2                         | 2)                                   |  |  |  |  |
| 06:15     | 15 SCHRANK C 2pt FG in the paint, driving layup missed       |         |          |  |                                      |  |  |  |  |
| 06:09     | 15 SCHRANK C offensive rebound (8)                           |         |          |  |                                      |  |  |  |  |
| 06:08     | 3 BIELSKIS A 3pt FG second chance, jump shot made (12)       | 47-33   | 14       |  |                                      |  |  |  |  |
| 06:08     | 15 SCHRANK C assist (3)                                      |         |          |  |                                      |  |  |  |  |
| 05:43     |  | 47-35   | 12       | 1 WHITE K 2pt FG in the                      | e paint, floating jump shot made (1  |  |  |  |  |
| 05:19     | 5 RITTMEYER R 2pt FG in the paint, driving layup missed      |         |          |  |                                      |  |  |  |  |
| 05:17     | 25 SEGER S offensive rebound (9)                             |         |          |  |                                      |  |  |  |  |
| 05:17     | 25 SEGER S 2pt FG second chance in the paint, layup made (2) | 49-35   | 14       |  |                                      |  |  |  |  |
| 05:03     |  | 49-37   | 12       | 24 MAY A 2pt FG outside                      | e the paint, jump shot made (7)      |  |  |  |  |
| 05:03     |  |         |          | 10 MEGOW C assist (1)                        | )                                    |  |  |  |  |
| 04:31     | 15 SCHRANK C 2pt FG in the paint, driving layup made (18)    | 51-37   | 14       |  |                                      |  |  |  |  |
| 04:13     | 15 SCHRANK C steal (1)                                       |         |          | 24 MAY A turnover lost b                     | oall (4)                             |  |  |  |  |
| 04:07     | 1 BROWN Mfoul offensive (4 - 2)                              |         |          | 1 WHITE K foul drawn (2                      | 2)                                   |  |  |  |  |
| 04:07     | 1 BROWN Mturnover offensive (5)                              |         |          |  |                                      |  |  |  |  |
| 04:06     | 3 BIELSKIS A substitution out                                |         |          |  |                                      |  |  |  |  |
| 04:06     | 12 INTRAVAIA I substitution in                               |         |          |  |                                      |  |  |  |  |
| 03:53     |  |         |          | 12 CARVER H 2pt FG fr<br>up jump shot missed | om turnover outside the paint, pull  |  |  |  |  |
| 03:52     | defensive rebound (36)                                       |         |          |  |                                      |  |  |  |  |
| 03:52     |  | Timeou  | ıt media |  |                                      |  |  |  |  |
| 03:37     | 1 BROWN Mturnover bad pass (6)                               |         |          |  |                                      |  |  |  |  |
| 03:21     |  | 51-39   | 12       | 1 WHITE K 2pt FG from made (20)              | turnover in the paint, driving layup |  |  |  |  |
| 03:11     | 25 SEGER S 2pt FG in the paint, layup missed                 |         |          |  |                                      |  |  |  |  |
| 03:08     |  |         |          | 10 MEGOW C defensive                         | e rebound (4)                        |  |  |  |  |
| 02:51     |  |         |          | 34 GOODRICH E 3pt FO                         | G, jump shot missed                  |  |  |  |  |
| 02:49     | 5 RITTMEYER R defensive rebound (9)                          |         |          |  |                                      |  |  |  |  |
| 02:49     | 5 RITTMEYER R foul drawn (2)                                 |         |          | 34 GOODRICH E foul p                         | ersonal (2 - 2)                      |  |  |  |  |
| 02:49     | 25 SEGER S substitution out                                  |         |          |  |                                      |  |  |  |  |





# Official Basketball Play by Play- 4th Period **Minonk (Fieldcrest) at Winnebago** 03/03/22 Redbird Arena, Normal. IL 2A Semifinal #2

| Game Time | WIN  | Score | Diff | MIN  |
|-----------|--|-------|------|--|
| 02:49     | 11 PROM E substitution in                                |       |      |  |
| 02:39     | 1 BROWN M2pt FG in the paint, driving layup missed       |       |      |  |
| 02:36     |  |       |      | 24 MAY A defensive rebound (2)                                   |
| 02:33     |  |       |      | 1 WHITE K 3pt FG , jump shot missed                              |
| 02:30     |  |       |      | offensive rebound (23)   |
| 02:23     |  |       |      | 1 WHITE K 3pt FG second chance, jump shot missed                 |
| 02:20     |  |       |      | 10 MEGOW C offensive rebound (5)                                 |
| 02:19     |  | 51-41 | 10   | 10 MEGOW C 2pt FG second chance in the paint, layup made (2)     |
| 02:05     | 12 INTRAVAIA I 2pt FG in the paint, driving layup missed |       |      |  |
| 02:01     |  |       |      | 24 MAY A defensive rebound (3)                                   |
| 01:46     |  | 51-44 | 7    | 12 CARVER H 3pt FG , jump shot made (9)                          |
| 01:46     |  |       |      | 24 MAY Aassist (3)   |
| 01:40     | Timeout 60 Sec   |       |      |  |
| 01:40     | 12 INTRAVAIA I substitution out                          |       |      |  |
| 01:40     | 3 BIELSKIS A substitution in                             |       |      |  |
| 01:32     | 5 RITTMEYER R foul drawn (3)                             |       |      | 1 WHITE K foul personal (1 - 3)                                  |
| 01:30     | 15 SCHRANK C turnover bad pass (3)                       |       |      | 10 MEGOW C steal (3)   |
| 01:27     |  |       |      | 10 MEGOW C turnover travel (3)                                   |
| 01:26     | Timeout 30 Sec   |       |      |  |
| 01:04     | 5 RITTMEYER R foul drawn (4)                             |       |      | 34 GOODRICH E foul personal (3 - 4)                              |
| 01:00     | 15 SCHRANK C turnover bad pass (4)                       |       |      | 1 WHITE K steal (3)  |
| 01:00     | 5 RITTMEYER R substitution out                           |       |      |  |
| 01:00     | 12 INTRAVAIA I substitution in                           |       |      |  |
| 00:54     |  |       |      | 1 WHITE K 2pt FG from turnover in the paint, layup blocked       |
| 00:54     | 11 PROM E block (1)                                      |       |      | here is the second second  |
| 00:53     | defensive rebound (38)                                   |       |      |  |
| 00:53     | 12 INTRAVAIA I foul drawn (1)                            |       |      | 10 MEGOW C foul personal (3 - 5)                                 |
| 00:48     | jump ball situation                                      |       |      |  |
| 00:48     | 1 BROWN Mturnover lost ball (7)                          |       |      | 10 MEGOW C steal (4)   |
| 00:46     |  |       |      | 34 GOODRICH E 3pt FG from turnover, jump shot missed             |
| 00:44     |  |       |      | offensive rebound (26)   |
| 00:40     |  | 51-47 | 4    | 24 MAY A 3pt FG from turnover second chance, jump shot made (10) |
| 00:40     |  |       |      | 1 WHITE K assist (2)   |
| 00:36     |  |       |      | Timeout 30 Sec   |
| 00:28     | 11 PROM E 2pt FG in the paint, driving layup missed      |       |      |  |
| 00:27     |  |       |      | 1 WHITE K defensive rebound (6)                                  |
| 00:27     | 12 INTRAVAIA I foul personal (1 - 3)                     |       |      | 1 WHITE K foul drawn (3)   |
| 00:27     | 11 PROM E substitution out                               |       |      |  |
| 00:27     | 5 RITTMEYER R substitution in                            |       |      |  |
| 00:18     |  |       |      | 34 GOODRICH E turnover bad pass (4)                              |
| 00:18     | Timeout 60 Sec   |       |      |  |
| 00:18     | 5 RITTMEYER R substitution out                           |       |      |  |
| 00:18     | 11 PROM E substitution in                                |       |      |  |
| 00:15     | 1 BROWN Mturnover lost ball (8)                          |       |      | 10 MEGOW C steal (5)   |
| 00:12     |  |       |      | 34 GOODRICH E 2pt FG from turnover in the paint, layup missed    |
| 00:12     |  |       |      | offensive rebound (28)   |
|           | •  |       | •    | -  |



# Official Basketball Play by Play - 4th Period **Minonk (Fieldcrest) at Winnebago** 03/03/22 Redbird Arena, Normal. IL 2A Semifinal #2

| Game Time | WIN                                  | Diff        | MIN |  |  |  |  |  |  |  |  |
|-----------|--------------------------------------|-------------|-----|--|--|--|--|--|--|--|--|
| 00:07     |                                      |             |     | 12 CARVER H 3pt FG from turnover second chance, step back jump shot missed |  |  |  |  |  |  |  |
| 00:02     | 12 INTRAVAIA I defensive rebound (1) |             |     |  |  |  |  |  |  |  |  |
| 00:02     | jump ball situation                  |             |     |  |  |  |  |  |  |  |  |
| 00:01     | 12 INTRAVAIA I foul drawn (2)        |             |     | 34 GOODRICH E foul personal (4 - 6)  |  |  |  |  |  |  |  |
|           |                                      | END OF GAME |     |  |  |  |  |  |  |  |  |
|           | WIN 51-47 MIN                        |             |     |  |  |  |  |  |  |  |  |



#### Official Basketball Box Score - 4th Period **Minonk (Fieldcrest) at Winnebago** 03/03/22 Redbird Arena, Normal. IL 2A Semifinal #2

#### Officials:

# Minonk (Fieldcrest) - 19

|                       |       | FG   | 3P  | FT  | Re | bou | nds | Fo | uls | тр | 76 | то | ет  | Blo | cks | +/-        |
|-----------------------|-------|------|-----|-----|----|-----|-----|----|-----|----|----|----|-----|-----|-----|------------|
| NO. Name              | Min   | M-A  | M-A | M-A | OR | DR  | тот | PF | FD  | 16 | AS | 10 | 31  | BS  | BA  | <b>+/-</b> |
| 1 Kaitlin White       | 08:00 | 3-6  | 0-2 | 0-0 | 0  | 1   | 1   | 1  | 2   | 6  | 1  | 0  | 1   | 0   | 1   | 10         |
| 10 Carolyn Megow      | 08:00 | 1-1  | 0-0 | 0-0 | 1  | 1   | 2   | 2  | 0   | 2  | 1  | 1  | 3   | 0   | 0   | 10         |
| 12 Haley Carver       | 08:00 | 1-3  | 1-2 | 0-0 | 0  | 0   | 0   | 0  | 0   | 3  | 1  | 0  | 0   | 0   | 0   | 10         |
| 24 Ashlyn May         | 08:00 | 2-2  | 1-1 | 0-0 | 0  | 2   | 2   | 0  | 0   | 5  | 1  | 1  | 0   | 0   | 0   | 10         |
| 34 Ella Goodrich      | 08:00 | 1-4  | 0-2 | 1-2 | 0  | 0   | 0   | 3  | 1   | 3  | 0  | 1  | 0   | 0   | 0   | 10         |
| Team                  |       |      |     |     | 3  | 0   | 3   |    |     | 0  |    | 0  |     |     |     |            |
| Totals                |       | 8-16 | 2-7 | 1-2 | 4  | 4   | 8   | 6  | 3   | 19 | 4  | 3  | 4   | 0   | 1   | 10         |
| Technical Fouls: NONE |       |      |     |     |    |     |     |    |     |    |    |    | ONE |     |     |            |

| ·/- | Shootin             | ig By P  | eriod    |
|-----|---------------------|----------|----------|
| ·/- | 4 <sup>th</sup> FG% | 8-16     | 50.0%    |
| 0   | 3PT%                | 2-7      | 28.6%    |
| 0   | FT%                 | 1-2      | 50%      |
| 0   | GMFG%               | 8-16     | 50.0%    |
| 0   | 3PT%                | 2-7      | 28.6%    |
| 0   | FT%                 | 1-2      | 50.0%    |
| Ŭ   | Dead Ba             | all Rebo | unds:0,0 |

# Winnebago - 9

Technical Fouls: NONE

|      | ebayu - 9        |       |      |     |     |    |     |     |    |     |    |    |    |    |     |     |     |
|------|------------------|-------|------|-----|-----|----|-----|-----|----|-----|----|----|----|----|-----|-----|-----|
|      |                  |       | FG   | 3P  | FT  | Re | bou | nds | Fo | uls | ΤР | 10 | то | ет | Blo | cks | +/- |
| NO.  | Name             | Min   | M-A  | M-A | M-A | OR | DR  | тот | PF | FD  | IF | AS | 10 | 31 | BS  | BA  | -/- |
| 1    | Miyah Brown      | 08:00 | 0-1  | 0-0 | 0-0 | 0  | 0   | 0   | 2  | 0   | 0  | 0  | 4  | 0  | 0   | 0   | -10 |
| 3    | Annika Bielskis  | 05:34 | 1-1  | 1-1 | 0-0 | 0  | 0   | 0   | 0  | 0   | 3  | 0  | 0  | 0  | 0   | 0   | -3  |
| 5    | Renee Rittmeyer  | 07:08 | 0-1  | 0-0 | 0-0 | 0  | 2   | 2   | 0  | 3   | 0  | 0  | 2  | 0  | 0   | 0   | -7  |
| 15   | Campbell Schrank | 08:00 | 2-3  | 0-0 | 0-0 | 1  | 0   | 1   | 0  | 1   | 4  | 1  | 2  | 1  | 0   | 0   | -10 |
| 25   | Sarah Seger      | 03:49 | 1-2  | 0-0 | 0-0 | 1  | 0   | 1   | 0  | 0   | 2  | 0  | 0  | 0  | 0   | 0   | -1  |
| 12   | llaina Intravaia | 03:26 | 0-1  | 0-0 | 0-0 | 0  | 1   | 1   | 1  | 2   | 0  | 0  | 0  | 0  | 0   | 0   | -10 |
| 11   | Ella Provi       | 04:03 | 0-1  | 0-0 | 0-0 | 0  | 0   | 0   | 0  | 0   | 0  | 0  | 0  | 0  | 1   | 0   | -9  |
| Team |                  |       |      |     |     | 0  | 2   | 2   |    |     | 0  |    | 0  |    |     |     |     |
| Tota | ls               |       | 4-10 | 1-1 | 0-0 | 2  | 5   | 7   | 3  | 6   | 9  | 1  | 8  | 1  | 1   | 0   | -10 |

| . / | Shootin             | ng By P | Period |
|-----|---------------------|---------|--------|
| +/- | 4 <sup>th</sup> FG% | 4-10    | 40.0%  |
| -10 | 3PT%                | 1-1     | 100.0% |
| -3  | FT%                 | 0-0     | 0%     |
| -7  | GMFG%               | 4-10    | 40.0%  |
| -10 | 3PT%                | 1-1     | 100.0% |
| -1  | FT%                 | 0-0     | 0.0%   |
|     |                     |         |        |

Dead Ball Rebounds: 0, 0

|                  | MIN                       | WIN                       |
|------------------|---------------------------|---------------------------|
| Biggest lead     | 0 (1 <sup>st</sup> 8:00)  | 15 (4 <sup>th</sup> 7:02) |
| Best Scoring Run | 10 (4 <sup>th</sup> 0:40) | 3 (4 <sup>th</sup> 6:08)  |
| Lead Changes     | (                         | )                         |
| Times Tied       | (                         | )                         |
| Time with Lead   | 00:00                     | 07:18                     |

| Points from   | MIN | WN | Ī |
|---------------|-----|----|---|
| Turnovers     | 8   | 0  |   |
| Paint         | 8   | 6  |   |
| Second Chance | 5   | 5  |   |
| Fast Breaks   | 0   | 0  |   |
| Bench         | 0   | 0  | ľ |

| Peri | Period by Period Scoring |    |    |    |    |  |  |  |  |  |  |  |  |  |
|------|--------------------------|----|----|----|----|--|--|--|--|--|--|--|--|--|
|      | 1st 2nd 3rd 4th TOT      |    |    |    |    |  |  |  |  |  |  |  |  |  |
| MIN  | 6                        | 6  | 16 | 19 | 47 |  |  |  |  |  |  |  |  |  |
| ΜN   | 18                       | 16 | 8  | 9  | 51 |  |  |  |  |  |  |  |  |  |

Technical Fouls: NONE



#### Official Basketball Box Score - Second Half **Minonk (Fieldcrest) at Winnebago** 03/03/22 Redbird Arena, Normal. IL 2A Semifinal #2

#### Officials:

#### Minonk (Fieldcrest) - 35

|      |               |       | FG    | 3P   | FT  | Re | bou | Inds | Fo | uls | тр | ٨C | то   | ет   | Blo | cks   | +/- | Sh                |
|------|---------------|-------|-------|------|-----|----|-----|------|----|-----|----|----|------|------|-----|-------|-----|-------------------|
| NO.  | Name          | Min   | M-A   | M-A  | M-A | OR | DR  | тот  | PF | FD  | IF | AS | 10   | 31   | BS  | BA    | -/- | 3 <sup>rd</sup> F |
| 1    | Kaitlin White | 16:00 | 7-12  | 3-5  | 0-0 | 1  | 3   | 4    | 1  | 2   | 17 | 1  | 0    | 2    | 1   | 1     | 18  | 31                |
| 10   | Carolyn Megow | 16:00 | 1-3   | 0-0  | 0-0 | 3  | 1   | 4    | 2  | 0   | 2  | 1  | 2    | 4    | 0   | 1     | 18  | F                 |
| 12   | Haley Carver  | 16:00 | 2-6   | 2-5  | 0-0 | 0  | 0   | 0    | 0  | 0   | 6  | 2  | 0    | 0    | 0   | 1     | 18  | 4 <sup>th</sup> F |
| 24   | Ashlyn May    | 14:41 | 3-7   | 1-2  | 0-0 | 0  | 3   | 3    | 0  | 0   | 7  | 3  | 1    | 1    | 0   | 0     | 19  | 3                 |
| 34   | Ella Goodrich | 16:00 | 1-6   | 0-2  | 1-2 | 2  | 1   | 3    | 3  | 4   | 3  | 0  | 1    | 1    | 0   | 0     | 18  | F                 |
| 30   | Aliah Celis   | 01:19 | 0-0   | 0-0  | 0-0 | 0  | 0   | 0    | 0  | 0   | 0  | 0  | 0    | 0    | 0   | 0     | -1  | GMF               |
| Tear | n             |       |       |      |     | 3  | 0   | 3    |    |     | 0  |    | 0    |      |     |       |     | 3 <br>F           |
| Tota | ls            |       | 14-34 | 6-14 | 1-2 | 9  | 8   | 17   | 6  | 6   | 35 | 7  | 4    | 8    | 1   | 3     | 18  | D                 |
|      |               |       | •     | •    |     | •  |     |      |    |     |    | Te | echn | ical | Fou | ls: N | ONE |                   |

nooting By Period G% 6-18 33.3% PT% 4-7 57.1% 0-0 0% Т% G% 8-16 50.0% PT% 2-7 28.6% Т% 1-2 50% G% 14-34 41.2% PT% 42.9% 6-14 50.0% Т% 1-2

Dead Ball Rebounds: 0, 0

### Winnebago - 17

|      |                  |       | FG   | 3P  | FT  | Re | bou | Inds | Fo | uls | ΤР | ٨٩ | то | ет | Blo | cks | +/- |
|------|------------------|-------|------|-----|-----|----|-----|------|----|-----|----|----|----|----|-----|-----|-----|
| NO.  | Name             | Min   | M-A  | M-A | M-A | OR | DR  | тот  | PF | FD  | 16 | 2  | 10 | 31 | BS  | BA  | -7- |
| 1    | Miyah Brown      | 16:00 | 0-2  | 0-0 | 0-0 | 1  | 0   | 1    | 3  | 0   | 0  | 0  | 6  | 0  | 1   | 0   | -18 |
| 3    | Annika Bielskis  | 13:34 | 1-3  | 1-3 | 0-0 | 0  | 1   | 1    | 0  | 0   | 3  | 0  | 1  | 0  | 0   | 0   | -11 |
| 5    | Renee Rittmeyer  | 15:08 | 1-5  | 0-0 | 0-0 | 2  | 3   | 5    | 0  | 3   | 2  | 0  | 3  | 0  | 1   | 0   | -15 |
| 15   | Campbell Schrank | 16:00 | 5-9  | 0-0 | 0-0 | 2  | 3   | 5    | 2  | 1   | 10 | 1  | 2  | 1  | 0   | 0   | -18 |
| 25   | Sarah Seger      | 06:54 | 1-5  | 0-0 | 0-0 | 3  | 2   | 5    | 0  | 0   | 2  | 0  | 1  | 0  | 0   | 1   | -5  |
| 11   | Ella Provi       | 08:58 | 0-2  | 0-1 | 0-0 | 0  | 0   | 0    | 0  | 0   | 0  | 1  | 0  | 0  | 1   | 0   | -13 |
| 12   | llaina Intravaia | 03:26 | 0-1  | 0-0 | 0-0 | 0  | 1   | 1    | 1  | 2   | 0  | 0  | 0  | 0  | 0   | 0   | -10 |
| Tear | n                |       |      |     |     | 2  | 2   | 4    |    |     | 0  |    | 0  |    |     |     |     |
| Tota | ls               |       | 8-27 | 1-4 | 0-0 | 10 | 12  | 22   | 6  | 6   | 17 | 2  | 13 | 1  | 3   | 1   | -18 |

Shooting By Period +/-3<sup>rd</sup> FG% 4-17 23.5% -18 0.0% **3PT%** 0-3 FT% 0-0 0% -11 4<sup>th</sup> FG% 4-10 40.0% -15 **3PT%** 1-1 100.0% -18 0-0 0% FT% -5 GMFG% 8-27 29.6% -13 -10 3PT% 1-4 25.0% FT% 0-0 0.0% Dead Ball Rebounds: 1,0

 MIN
 WIN

 Biggest lead
 0 (1 <sup>st</sup> 8:00)
 19 (3 <sup>rd</sup> 7:49)

 Best Scoring Run
 10 (4 <sup>th</sup> 0:40)
 6 (3 <sup>rd</sup> 2:05)

 Lead Changes
 0

 Times Tied
 0

 Time with Lead
 00:00
 15:49

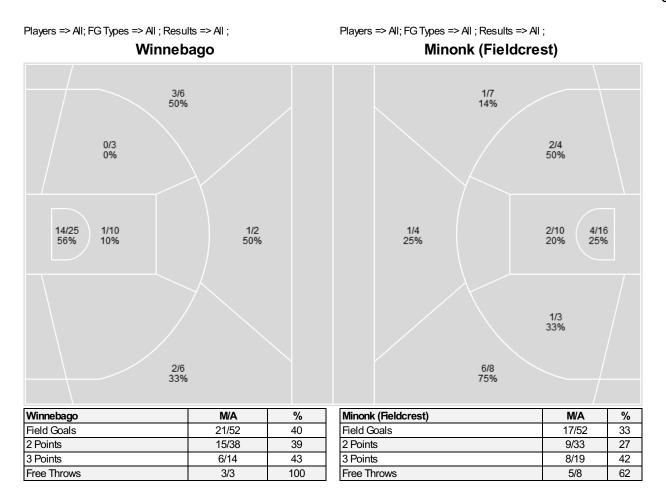
| Points from   | MIN | WN |
|---------------|-----|----|
| Turnovers     | 15  | 0  |
| Paint         | 10  | 14 |
| Second Chance | 7   | 9  |
| Fast Breaks   | 3   | 4  |
| Bench         | 0   | 0  |

Technical Fouls: NONE

| Peri | od k | oy Pe | riod | I Sc | oring |
|------|------|-------|------|------|-------|
|      | 1st  | 2nd   | 3rd  | 4th  | TOT   |
| MIN  | 6    | 6     | 16   | 19   | 47    |
| WN   | 18   | 16    | 8    | 9    | 51    |



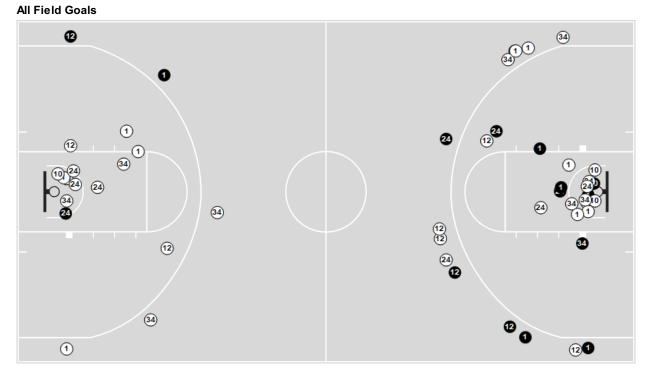
### Official Basketball Shot Areas - Final **Minonk (Fieldcrest) at Winnebago** 03/03/22 Redbird Arena, Normal. IL 2A Semifinal #2



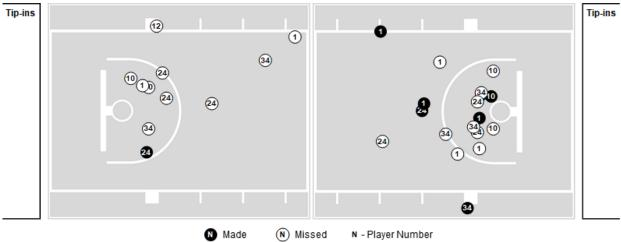


Officials:

# Players => All ; FG Types => All ; Results => All ; **Minonk (Fieldcrest)**



### Shots in the Paint



| Made (N) Missed N - Play | Made | (N) Missed | N - Playe |
|--------------------------|------|------------|-----------|
|--------------------------|------|------------|-----------|

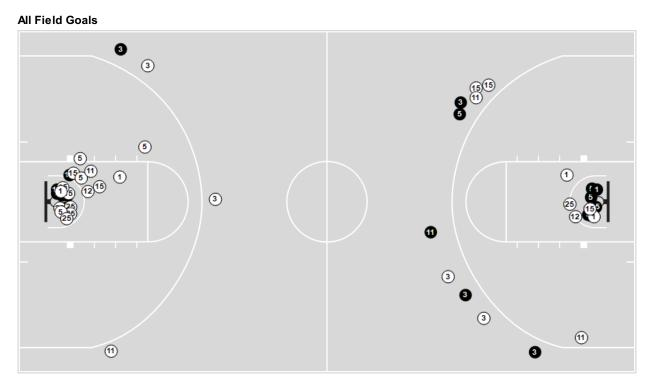
er Number

| Minonk (Fieldcrest) | M/A   | %  | Minonk (Fieldcrest)  | M/A       | %   |
|---------------------|-------|----|----------------------|-----------|-----|
| Field Goals         | 17/52 | 33 | Points in the Paint  | 12 (6/26) | 23  |
| 2 Points            | 9/33  | 27 | Fast Break Points    | 3 (1/1)   | 100 |
| 3 Points            | 8/19  | 42 | Second Chance Points | 10 (5/13) | 38  |
| Free Throws         | 5/8   | 62 | Effective FG%        | 40        |     |

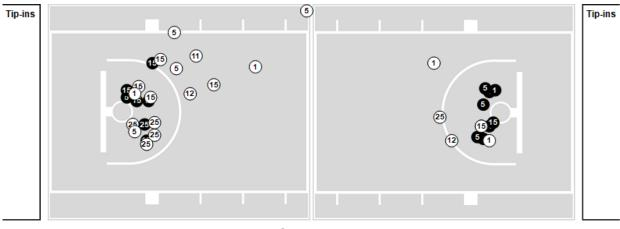


Officials:

Players => All ; FG Types => All ; Results => All ; Winnebago



### Shots in the Paint



🛚 Made 🛛 Nissed

N - Player Number

| Winnebago   | M/A   | %   |
|-------------|-------|-----|
| Field Goals | 21/52 | 40  |
| 2 Points    | 15/38 | 39  |
| 3 Points    | 6/14  | 43  |
| Free Throws | 3/3   | 100 |

| Winnebago            | M/A        | %   |
|----------------------|------------|-----|
| Points in the Paint  | 30 (15/35) | 43  |
| Fast Break Points    | 14 (8/8)   | 100 |
| Second Chance Points | 16 (7/14)  | 50  |
| Effective FG%        | 46         |     |