

2013-14 IHSA Girls Volleyball State Finals

On behalf of the Illinois High School Association Board of Directors, the Volleyball Advisory Committee, and our member schools, it is my pleasure to congratulate you for qualifying for the 2013 IHSA Girls Volleyball State Finals. It is our hope that you are able to enjoy the tournament, and we appreciate all of the work that you have put forth to be here today. No other state in the country conducts interscholastic competition for schools like we do here in Illinois, and we are thrilled that you are able to be a part of the opportunity.

A special welcome and congratulations are extended to all the participants of this year's state tournament. You should be commended for your hard work, practice and dedication which have enabled you and your school to achieve success. I also want to welcome and congratulate the coaches of all of our competing schools who have trained and prepared these students to reach this level of performance. Here students have a chance to demonstrate the fruits of their hard work and dedication. As a participant you proudly represent your families, schools and communities in a very visible forum. Thank you for exhibiting what is best in the youth of our society.

The IHSA believes that interscholastic activities enrich the educational experience. Regardless of the outcome of events we ask that you do your best and strive to display the best in sportsmanship and embrace all that can be learned through performance. You have spent many long hours preparing, and we wish you the very best and hope you enjoy your time at the IHSA Girls Volleyball State Finals. You should be able to find in this communication the information necessary to make your trip to State as smooth as possible. Feel free to call our office if you have any questions. Thank you for your support of IHSA and for being a part of the IHSA state experience.

Sincerely,

Stacy Familiet

Stacey Lambert Assistant Executive Director Illinois High School Association

U:Volleyball/Girls Volleyball/State Final Qualifiers/2013-14 Girls Volleyball State Qualifier Mailing/welcome letter.doc



2013-14 IHSA GIRLS STATE VOLLEYBALL Qualifying School Information



This is your final information prior to coming to the state finals. No other information will be sent. <u>http://www.ihsa.org/activity/vbg/index.htm</u>

This material will enable you to make preparations for your trip to Redbird Arena in Normal and I encourage you to share pertinent information with your parents and fans.

State Final Checklist Did you...

1.	Receive 500 tickets from your Super-Sectional Manager	
2.	Confirm your pre-assigned housing (need housing code)	
3.	Complete the online up-to-date statistics	
4.	Upload your team, school administrator and coaches photos	
5.	Update cell phone numbers of Head Coach, A.D., Principal on School Center	
6.	Send your request for an athletic trainer pass	
7.	Check your Thursday practice time	
8.	Send your request for Student Media Credentials to Matt Troha	
9.	All coaches on staff must meet IHSA Coaching by-law requirements and have taken their PES exam.	

Phone numbers

IHSA Office: Stacey Lambert, Assistant Executive Director; Linda Muxfeld, Administrative Assistant, phone: (309) 663-6377, fax (309) 663-7479, email: slambert@ihsa.org Imuxfeld@ihsa.org

Tournament Inquiries: Leslie Van Dyke, State Final Manager, can be contacted between 8:00 a.m. and 3:00 p.m. at (309) 438-3637

Extra Tickets Contact Sara Hogan, Ticket Manager: Ticket Box Office, Redbird Arena (309) 438-8000, can be contacted with questions regarding the handling of tickets. Also tickets can be ordered online through the girls' volleyball menu page.

Emergency Calls during the tournament Redbird Arena: (309) 438-2000 or (309) 438-8000

ISU Police -- (309) 438-8631

Bloomington Normal Area Convention and Visitor's Bureau – (800) 433-8226. IHSA has a link to the Visitors Bureau. It can be accessed through the IHSA girls' volleyball web page <u>www.ihsa.org</u>

Press Credentials/Information – Matt Troha, Assistant Executive Director, IHSA Office (309) 663-6377 mtroha@ihsa.org

Map of ISU Campus – IHSA has a link to the Map of Campus Parking for IHSA Visitors on the IHSA girls' volleyball menu page.

Hotel Information

Pre-Tournament Information

Your hotel housing code was included in with your ticket information. Your super-sectional manager gave that to you right after the Super-Sectional match. You must use the code to release the rooms that IHSA has booked for your team. In addition, the housing letter will identify the hotels closest to your team's hotel so your fans can be close by.

Fan housing

Fans can contact the Bloomington Normal Area Visitors Bureau either by phone or by Internet. On Line hotel reservations links can be accessed through the IHSA girl's volleyball web site.

Team Host

Your school team has been assigned a team host. A representative from ISU will be contacting your school to assist you with your trip to the Arena. They will be with you both days to make you feel welcome and make sure your experience at ISU is a good one. Your host will meet your team at the pass gate and will be with you for the remainder of the tournament.

State Final Merchandise – Schools can order ahead of time their merchandise. A link is provided to our vendor's website.

T-shirts and Merchandise

Schools are prohibited from selling or distributing merchandise in Redbird Arena or the parking lots. IHSA has an exclusive contract with Minerva Sportswear as our official vendor.

Team Reimbursements

Competing teams will be reimbursed after the state tournament by the following rate:1-150 miles round trip:\$5.00 per mile, plus \$750.00 per team151-300 miles round trip:\$5.00 per mile, plus \$1,850.00 per team301-over miles round trip:\$5.00 per mile, plus \$2,700.00 per teamA team reimbursement check will be sent to your school following the state finals.

"Up to date Statistics"

Final stats from the super-sectional match are to be updated by Monday, following your super-sectional no later than 9:00 am.

Student Media Credentials

You are entitled to have up to three student credentials to cover this event as official media members. To apply for student media credentials, please have your Athletic Director or an individual involved with the aforementioned programs email Matt Troha (<u>mtroha@ihsa.org</u>) at the IHSA with the following information: 1) the names of individuals attending, 2) whether they are students or adults, 3) if the attending individuals will serve as reporters, photographers, videographers, etc. Please see the Girls Volleyball Manual for Schools, for more information.

Trainer Pass for School Certified Trainer

If a school is bringing an athletic trainer who is a <u>certified athletic trainer</u>, the principal/athletic director may also request an additional pass for one trainer.

Cheerleaders and Mascots

Cheerleaders or school mascots in the school uniforms that accompany the team will be provided 12 passes. Cheerleaders may cheer at the Northeast or Southwest ends on the concrete. (In the red and behind the end lines of the court.) Cheerleaders may also cheer on the playing court between games or during timeouts. Keep school flags and mascots on your side of the arena at all times.

Thursday Pre-Tournament Practice Information

Teams should bring their uniform to this practice session. Team pictures and individual pictures will be taken on Thursday. **NOTE: Please instruct your players to change in the restrooms on the concourse, not in the stands.**

Team Bus/Van Parking and Unloading

Team vehicles will unload at the Loading Dock Area located at the South End of the Arena. After unloading, proceed to the designated parking area. Team buses should place the sign (included in the super-sectional packet) in their front window.

Fan Bus

Fan buses will unload in the North Circle Drive of the Redbird Arena. It will be important that fan buses unload quickly and proceed immediately to the designated bus parking area. A tournament management representative will be at the fan bus unloading area to give additional instructions for the fan bus parking.

Handicap Parking

Parking is available in the lot east of Redbird Arena. A state-issued parking sticker is required. Handicap Seating areas are located in Sections H, Q and T, and on the concourse.

Team and Administrator Passes

22 passes will be issued to the teams. The school's team packet should be picked up at the pass gate. In addition, if a school requested a trainer pass it will be included in the team packet. Administrator passes will be found in the Super-Sectional box. Each school will receive three administrator passes.

Pass Gate

The Pass Gate is located at the lower Southwest Corner of Redbird Arena. All tournament teams must enter Redbird Arena at the Pass Gate. Anyone with a pass can enter through the pass gate.

Team Seating in Arena

A special seating area for participants will be located at South end of the playing court. Only persons with passes will be allowed in this area.

Hospitality Room

Administrators and coaches of schools competing are invited to relax and enjoy our hospitality area. Show the attendant your pass and sign in. The hospitality area is located in the Redbird Room.

Team Information

Practice Balls

IHSA will furnish practice balls. Please do not bring any volleyballs into Redbird Arena.

Locker Rooms

The locker rooms will be locked whenever they are not occupied. Neither Redbird Arena, nor the IHSA will assume responsibility for any losses while on the premises. For reasons of safety and security, only players, coaches and team personnel with the Participant Passes or Coaches passes will be allowed in the team locker room during their designated matches. **NOTE: Due to fire hazards, no candles or other flammable items may be used in the locker rooms.**

Locks

Participants are required to furnish their own locks for lockers.

Towels

Towels will be furnished by ISU.

Event Security

Please disseminate the "Information for Participants Attending the IHSA Girls Volleyball State Finals," to all of your participants.

Match Information

Home and Away The team listed on the top line of the playing bracket is the Home team; the team listed on the bottom line of the playing bracket is the Visiting team.

Coin Toss

The Visiting team captain shall call the toss on the coin toss. The coin toss will take place in the tunnel outside the locker rooms prior to warm-ups after the first game of the match has been played.

Time Schedule

In order to get all 16 games in, please note that all game times are estimates. Games will be played back-to-back. It is the team's responsibility to be ready when warm-ups begin for their match.

Team Bench

Only the players and team personnel who have been issued one of the Participant Passes are allowed to sit on the team bench. <u>Only 15 girls shall be in uniform</u> and be on the team roster for any match of the tournament. <u>A maximum of 22 players/coaches/managers</u> from the participating school will be allowed on the "bench." In addition, one certified athletic trainer will also be allowed in the team area.

Up-to-Date Stats during the State Finals Matches

A member of the IHSA Publicity Staff will make contact with the head coach prior to each match to obtain final information or changes. In addition, they will review post-game interview procedures.

Player Introductions for Match

The head coaches will be announced first for both teams. When the head coaches are announced, the head coaches shall go out to center court and shake hands. After shaking hands, the coaches will turn and face their team's bench.

When the players on the teams are announced, each player is to go out onto the court as her name is announced, shake hands with the opposing player being announced, and turn and face the team bench. Starting lineup will be announced last.

The session will begin with the National Anthem, followed by the announcement and recognition of both teams.

Awards Ceremony and Photographs

On Saturday following each Consolation and Championship match, an awards ceremony will take place which will include all 4 teams. If a team plays in the consolation game, they will need to be prepared to participate in their awards ceremony immediately following the championship game. A seating area will be reserved for them for the championship match.

Fans will not be allowed on the floor for photographs. Schools, parents and fans will have access to professional photos taken during the tournament. They can be viewed through the IHSA website and VIP link.

Post Match

Press Interviews

A press conference involving the head coach of each of the participating teams, as well as players from both teams who played well in the match and/or figured prominently in the outcome of the match, will be interviewed.

Interview Procedures

The head coach and players from both teams have an obligation to "meet the press" in the Press Interview Room following each match. It is expected that even if a team loses a match, the head coach and players from that team will remain in Redbird Arena and carry through with their time to "meet the press" in the Press Interview Room at the scheduled time.

A member of the IHSA Publicity Staff will escort the head coach and players from each team to the Press Interview Room at the appropriate time. A member of the IHSA Publicity Staff will indicate when the coach and players from each team are to report to the Press Interview Room.

The winning team head coach and players will meet the press first.

This formal session will last approximately ten (10) minutes. During this time, the Team Hostess/Host will escort the losing team back to the team locker room for a "cooling down" time.

The non-winning team head coach and players will meet the press second.

This formal session will last approximately ten (10) minutes. A member of the IHSA Publicity Staff will indicate to the head coach and players from the losing team when to report to the Press Interview Room. (Note: Please be patient in case of a delay! Your cooperation will be appreciated.)

Coaches are advised that news media representatives may want a one-on-one interview with them and/or specific players following the formal press conferences.

Exiting Locker Room

Team locker rooms are to be vacated no later than 30 minutes after a team's match is finished. Each team is asked to make sure the locker rooms are straightened up before leaving the locker room. These locker rooms will be used again.

School Recognition Promotions

The IESA 7th grade volleyball state champions.

Officials' Day Recognition

Officials who worked a state series this year will also be recognized on Saturday. Forms must be submitted by the school for the captains to be recognized.

Sportsmanship Award – Each team and their fans will be rated by a sportsmanship team during both days of competition. Every school is eligible for a sportsmanship award, if they have registered their conference.

Tickets

All checks for tickets should be made payable to: **ISU ATHLETICS.**

Session Tickets

Checks

The sale of tickets may begin immediately. Ticket price is \$8.00 for children and adults. There is no charge for a baby in arms. No discounted tickets are sold.

Unsold Tickets and Money

The school will be responsible for delivering all unsold semi-final session tickets and the money for tickets that have been sold, to the Ticket Manager at the ticket office in the Redbird Arena, not later than the starting time of the session indicated on the tickets. This deadline must be adhered to so unsold tickets may be given to the ticket sellers to go on sale to the general public. Session 1 tickets will be due no later than 8:30 a.m. on Friday. Session 2 is due no later than 8:30 p.m. on Friday. Session 3 and 4 are due no later than 8:30 a.m. on Saturday.

Ticket Report

A ticket Report Form (included in the Super-Sectional packet) should be completed and given to the Ticket Manager together with the unsold tickets and a check for the total amount of tickets sold. This should be done no later than the starting time of the SESSION indicated on the tickets.

General Public Tickets

Tickets for any session will go on sale at the Box Office to the general public beginning 60 minutes before the start of the first match of each session. Tickets are also sold online through the volleyball website. The price at the door will also be \$8.00 per session.

Saturday's Consolation and Championship Session Tickets

All schools will play on Saturday. Schools may sell tickets for the Semifinal and Final sessions (500 tickets). Tables will be set up in the Southeast Corner of the arena for those schools who sell tickets to students and fans for the Consolation and Final matches. Announcements will be made over the P.A.

U:Volleyball/Girls Volleyball/Super-Sectional Boxes/Special Instructions

REDBIRD ATHLETIC TRAINING

IHSA ATHLETIC TRAINING SERVICES PROVIDED

Thursday, November 14

On Thursday, November 14 during the practice sessions: Ice and water will be provided and available behind the team benches. An athletic trainer will be on call for emergencies only. No treatment or services will be available.

Friday and Saturday, November 15 and 16

On Friday and Saturday, November 15 and 16 during tournament games: For all tournament sessions two athletic trainers will be present. Treatments other than ice or moist hot packs require a written prescription. This prescription must come from a medical provider, licensed in their state of practice, to prescribe such treatments. There will be no exceptions.

U:Volleyball/Girls Volleyball/ISU Training for Team Packets

MANAGERS' SAFETY INFORMATION

Healthy Volleyball Environment

School administrators, coaches and officials share a very important responsibility to the student-athletes that are participating in the state series matches, to provide equipment, facilities and an environment that is as free of risk as possible. The concern for the health of our high school volleyball players in our programs should be primary.

Responsibility

Crowd supervision is critical. Administrators and other supervisors should observe the crowd and react quickly and reasonably when conduct becomes negative and drops below the level of expected behavior. To ignore inappropriate behavior by any spectator will only enable a person or people to continue in the same fashion. The role of an official in this regard is with the game. The role of the host school management is outside the lines. Any act dangerous to others, is an unsafe behavior, incites participants or spectators to violent or abusive action, exhibits obscene gestures, or yells profanity and/or provocative type language toward an official, student- athlete, coach, spectator, bench and/or score table personnel is considered unsportsmanlike. Such undesirable behavior requires immediate attention by the officials and/or the host school.

Procedure

If a situation occurs outside the lines, therefore outside the jurisdiction of the rulebook, the official shall instruct the host manager to take care of the problem. If possible this should be done without stopping the match. (i.e. between a game or during a time out) If not possible, the official should stop play until the host management takes care of the situation. If the Manager, Athletic Director and/or local school Principal is not in the gym, it becomes the responsibility of the host school coach to handle if her/his team is playing. The posting of the expected behavior at the gymnasium entrance clarifies to everyone the IHSA's expectation of all participants.

Preventative

Host School: Whenever possible, the competing teams should be seated so that the crowd is not behind them. If that is not possible and fans must be seated behind a bench, that area should be carefully monitored. In situations of this kind, the IHSA suggests the first couple rows can be reserved for senior citizen, handicapped seating, press or other teams. Officials: Officials should use the pre-game conference to do preventative officiating and make sure the line judges and scorers are trained. In addition, the official should consider any negative history between schools or teams, coaches, or fans. If there is, then the officials should discuss with her/his partner and choose a plan of action. Whenever possible, cover the expectation and consequences at the pre-game conference with captains and coaches.

U:Volleyball/Girls Volleyball/Manual/Managers' Safety Information

Sports Medicine



www.ihsa.org • general@ihsa.org • Phone: 309-663-6377 • Fax: 309-663-7479

Drug Testing Notice

Congratulations on your school's qualification for the Girls' Volleyball State Finals, which will be held this weekend. This is a tremendous accomplishment, and one of which your school should be proud.

Please note that, in accordance with the policy adopted by the IHSA Board of Directors, performanceenhancing drug testing may take place at the state finals this weekend. Any student-athlete who competes this weekend is eligible for testing. When testing occurs during any IHSA state series competition, schools will need to provide assistance to IHSA and Drug-Free Sport staff and ensure that any student(s) from your school selected for testing reports to the test site by established time. Additional notification regarding testing will be provided to those schools whom have student-athletes selected for testing. School officials and coaches are encouraged to keep that notification confidential and not inform those selected student-athletes prior to their competition in the state finals.

As a reminder, selected individuals who fail to report for post-competition testing will be found to have violated the IHSA's Performance-Enhancing Drug Testing Policy and be subject to the appropriate penalties.

2013-14 Safety Information IHSA Girls Volleyball State Finals

School	Class		
Submitter	Position		
The following designated school administra This individual(s) will check in at the bench	tor will be our IHSA contact person during the state area prior to the start of the match.	finals.	
Friday Session 1			
Friday Session 2			
Saturday Session 3			
Saturday Session 4			
Participants Information			
s there a long-standing rivalry with any of the	he teams you may play at the state finals?	Yes	No
Have there been any past incidents with an	y of the teams you may play at the state finals?	Yes	No
Will your school be providing cheerleaders	and a sponsor?	Yes	No
What additional security will your school pro	ovide besides the identified administrator?		
Spectator Information			
What is your perception of the reputation of	your adult crowd and student body?		
What are other perceptions regarding the re	eputation of your adult crowd and student body?		
Any special reports filed on any coach, play	er or fan?		
SPORTSMANSHIP BANNERS WILL BE AV			

SPORTSMANSHIP BANNERS WILL BE AWARDED TO ALL TEAMS THAT MEET THE CRITERIA FOR BOTH DAYS. A SPORTSMANSHIP TEAM WILL BE IN THE AUDIENCE BOTH DAYS EVALUATING YOUR SCHOOL TEAMS AND FANS. THE AWARD WINNERS WILL BE ANNOUNCED AND BANNERS SENT TO THE SCHOOL.

Email to: Linda Muxfeld <u>Imuxfeld@ihsa.org</u> or Fax, 309-663-7479 by

Due By: Tuesday, November 12

Congratulations!

U:Volleyball/Girls Volleyball/Super-Sectional Boxes/Special Instructions

2013-14 IHSA Girls Volleyball State Finals Practice Schedule at Redbird Arena General Time Schedule

Class 1A, 2A, 3A and 4A

Format: 20 minutes shared time. 25 minutes alone on court. 25 minutes photo shoot. Teams will be assigned to practice based on the tournament bracket. Wear or bring uniforms for pictures.

Time	Team	Photo Shoot	Class		per-Sectional tes	State Final School
8:30-8:50 8:50-9:15 9:15-9:40	A/B A B	B A	1A	A B	<u>Mt. Pulaski</u> Nokomis	
9:40-10:00 10:00-10:25 10:25-10:50	C/D C D	D C	1A	C D	<u>Elgin (Westminster Christian)</u> Marissa	
10:50-11:10 11:10-11:35 11:35-12:00	E/F E F	F E	2A	E F	<u>Warrensburg (WLatham)</u> Manlius (Bureau Valley)	
12:00-12:20 12:20-12:45 12:45-1:10	G/H G H	H G	2A	G H	Lisle (Sr.) McLeansboro (Hamilton County)	
1:10-1:30 1:30-1:55 1:55-2:20	I/J I J	J I	ЗA	l J	Washington Joliet (Catholic Academy)	
2:20-2:40 2:40-3:05 3:05-3:30	K/L K L	L K	3A	K L	<u>Effingham (H.S.)</u> Antioch	
3:30-3:50 3:50-4;15	M/N M	Ν	4A	M N	Normal (Community) LaGrange (Lyons)	
4:15-4:40	Ν	М				
4:40-5:00 5:00-5:25 5:25-5:50	O/P O P	P O	4A	O P	<u>St. Charles (East)</u> Huntley	

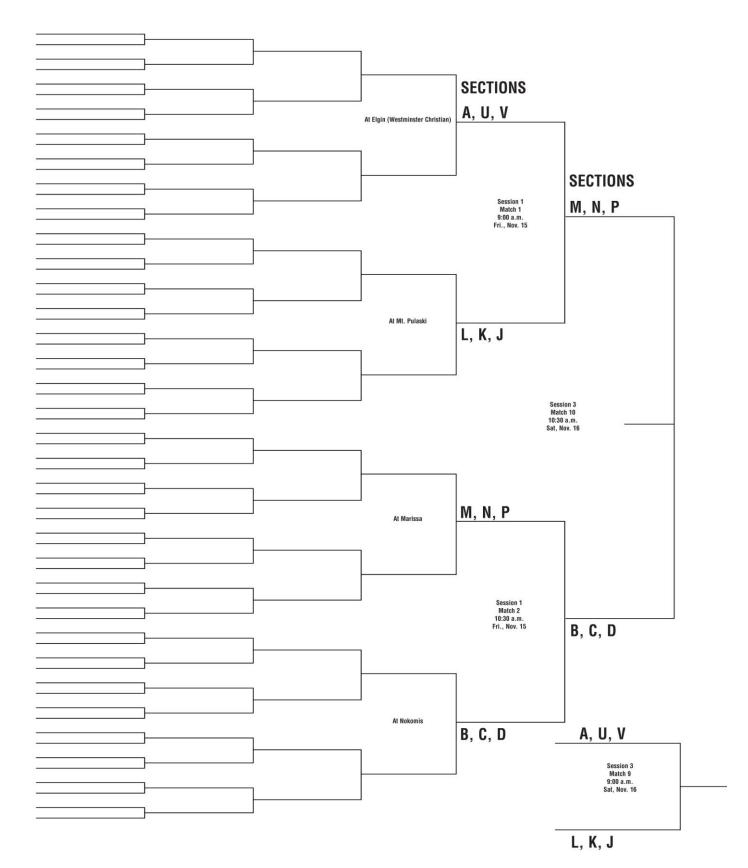
U:Volleyball/Girls Volleyball/School Manual/ practice schedule at redbird



Regional Finals October 31 Sectional Semifinals November 5

Sectional Finals November 7 Super Sectionals November 9 State Final @ Normal (Redbird Arena, ISU) November 15 and 16

DESIGNATED SEATING AREAS

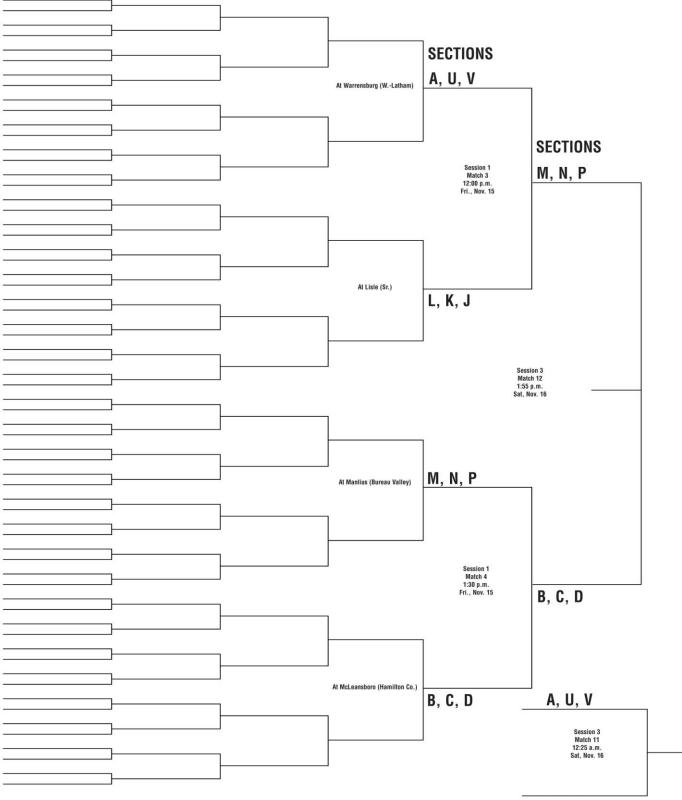




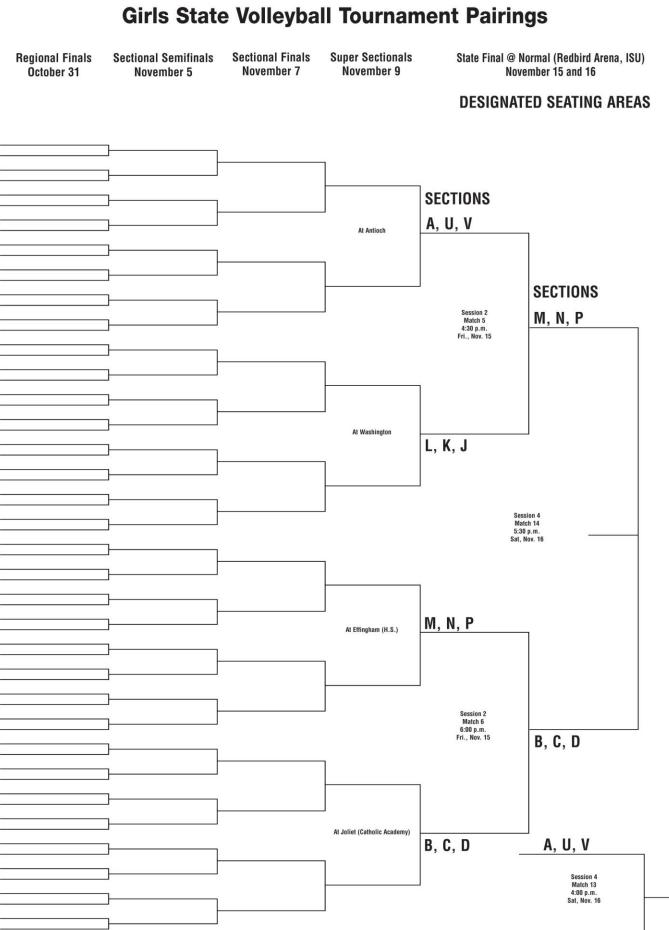
Regional Finals October 31 Sectional Semifinals November 5

Sectional Finals November 7 Super Sectionals November 9 State Final @ Normal (Redbird Arena, ISU) November 15 and 16

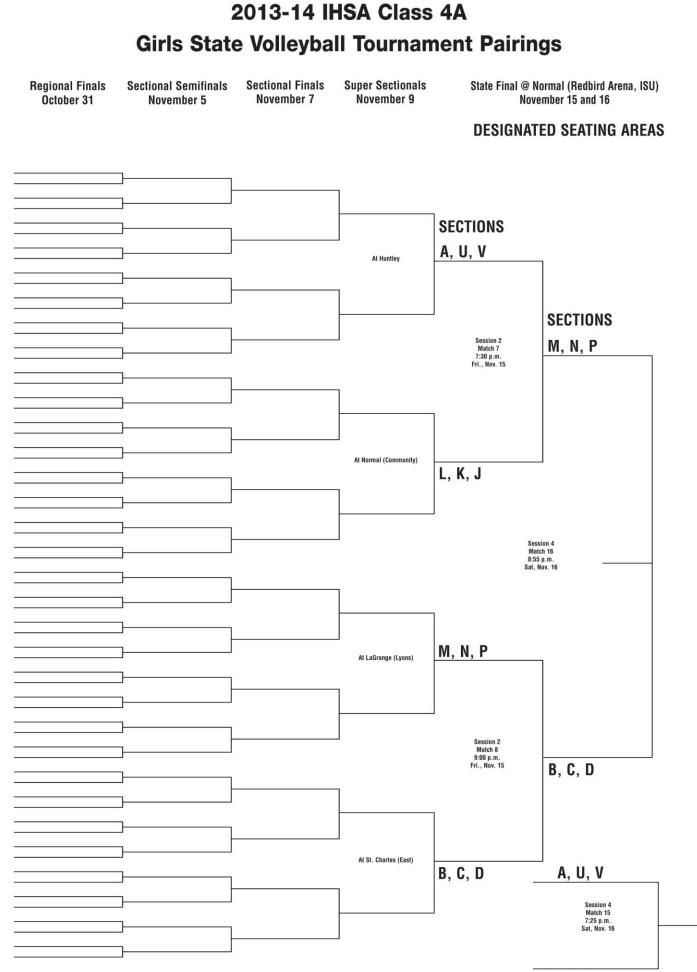
DESIGNATED SEATING AREAS







2013-14 IHSA Class 3A





2013-14 IHSA GIRLS VOLLEYBALL STATE FINALS

THURSDAY TIME SCHEDULE

8:309:40 am	Group 1 practice and photo shoot
9:4010:50 am	Group 2 practice and photo shoot
10:5012:00 am	Group 3 practice and photo shoot
12:001:10 pm	Group 4 practice and photo shoot
1:102:20 pm	Group 5 practice and photo shoot
2:203:30 pm	Group 6 practice and photo shoot
3:304:40 pm	Group 7 practice and photo shoot
4:405:50 pm	Group 8 practice and photo shoot
5:00 pm	Officials meeting at Redbird Room

Please note <u>ALL</u> State Final Game times are estimates. Games will be played continuously.

FRIDAY TIME SCHEDULE

1A-2A Semi-finals
Session One

	9:00 am 10:00 am 1A Mat	ch 1
7:00 8:00	Bench Officials and Teams Check-in	
8:00	Sportsmanship committee meets in Redbird Room with Beth Sauser	
8:00	Doors open and tickets go on sale at Box Office	
8:15	Coin Toss for teams playing in match 1	
8:30	Team Host escorts teams from locker room to playing court	
8:32	Pre-Match Warm-ups Begin (2-6-6)	
8:46	Welcome by Announcer National Anthem	
	Team Introductions	
	Introduction of Floor Officials/Line Judges/Officials Coordinator	
9:00	Match 1 begins	
10:00	Match 1 ends	
After Match	Winning Team to Press Room	
	Non-winning teams to locker room, 5 minute cooling off	
	Officials/Line Judges Meet with Officials Coordinator	
	Approx. 10:30 am – 11:30 am 1A Mat	<u>ch 2</u>
After match 1	Coin Toss for match 2 at the beginning of the 2 nd game of match 1	
10:07	Teams escorted from locker room to playing court after the previous match is done Pre-match warm-ups begin (2-6-6)	
10:21	Introduction of complete teams, floor officials, line judges and coordinators	
10:21	Match 2 begins	
11:30	Match 2 ends	
After Match	Winning Team to Press Room	
	Non-winning teams to locker room, 5 minute cooling off	
	Officials/Line Judges Meet with Officials Coordinator	
	Approx. 12:00 pm – 1:00 pm 2A Mat	<u>ch 3</u>
	Coin Toss for match 3 at the beginning of the 2 nd game of match 2	
11:37	Teams escorted from locker room to playing court after the previous match is done Pre-match warm-ups begin (2-6-6)	
11:51	Introduction of complete teams, floor officials, line judges and coordinators	
12:00	Match 3 begins	
1:00	Match 3 ends	
After Match	Winning Team to Press Room	
	Non-winning teams to locker room, 5 minute cooling off	
	Officials/Line Judges Meet with Officials Coordinator	
12:45	1A-4A 7 th grade IESA Champions assembled in northeast tunnel.	

atch 3
revious match is done
l coordinators
r

2013-14 IHSA GIRLS VOLLEYBALL STATE FINALS FRIDAY TIME SCHEDULE

3A-4A Semi-finals Session Two

4:30 pm -- 5:30 pm 3A -- Match 5

3:00 3:45 3:50 4:05 4:07 4:21 4:30 5:30 After Match	Bench Officials and Teams Check-in Coin Toss for match 5 Team Host escort teams from locker room to playing court Pre-match warm-ups begin (2-6-6) Welcome by Announcer National Anthem Team Introductions Introduction of Floor Officials/Line Judges/Officials Coordinator Match 5 begins Match 5 ends Winning Team to Press Room Non-winning teams to locker room, 5 minute cooling off Officials/Line Judges Meet with Officials Coordinator
	Approx. 6:00 pm – 7:00 pm 3A Match 6
5:30 5:37 5:51 6:00 7:00 After Match	Coin Toss for match 6 at the beginning of the 2 nd game of match 5 Teams escorted from locker room to playing court after the previous match is done Pre-match warm-ups begin (2-6-6) Introduction of complete teams, floor officials, line judges and coordinators Match 6 begins Match 6 ends Winning Team to Press Room Non-winning teams to locker room, 5 minute cooling off Officials/Line Judges Meet with Officials Coordinator
	Approx. 7:30 – 8:30 pm 4A Match 7
7:00 7:07 7:21 7:30 8:30 After Match	Coin Toss for match 7 at the beginning of the 2 nd game of match 6 Teams escorted from locker room to playing court after the previous match is done Pre-match warm-ups begin (2-6-6) Introduction of complete teams, floor officials, line judges and coordinators Match 7 begins Match 7 ends Winning Team to Press Room Non-winning teams to locker room, 5 minute cooling off
	Approx. 9:00 – 10:00 pm 4A Match 8
8:30 8:37 8:51 9:00 10:00 After Match	Coin Toss for match 8 at the beginning of the 2 nd game of match 7 Teams escorted from locker room to playing court after the previous match is done Pre-match warm-ups begin (2-6-6) Introduction of complete teams, floor officials, line judges and coordinators Match 8 begins Match 8 ends Winning Team to Press Room Non-winning teams to locker room, 5 minute cooling off Officials/Line Judges Meet with Officials Coordinator Sportsmanship Committee meet in Redbird Room

2013-14 GIRLS VOLLEYBALL STATE FINALS SATURDAY TIME SCHEDULE

Session Three – Consolation/Championship

1A Consolation 9:00 am -- 10:00 am Match 9

7:00 8:00 8:00 8:15 8:30 8:32 8:46 9:00 10:00 After Match	Bench Official Check-in Doors open and tickets go on sale at Box Office Coin Toss for Match 9 Team Host escorts teams from locker room to play Pre-match warm-ups begin (2-6-6) Welcome by Announcer National Anthem Introduction starting line-ups Introduction of Floor Officials/Line Judges/Officials Match 9 begins Match 9 – 1A Consolation Winning Team to Press Room Non-winning teams to locker room, 5 minute cooli	s Coordir			
	Officials/Line Judges Meet with Officials Coordina				
	Approx	4	0.20 11.20 -		mpionship
	Approx.	1	0:30 11:30 a	IM	Match 10
10:07 10:21 10:30 11:30 Immediately following– After Awards	Coin Toss for match 10 at the beginning of the 2 ^{nc} Teams escorted from locker room to playing court Pre-match warm-ups begin (2-6-6) Introduction of starting line-ups, floor officials, line Match 10 begins Match 10 – 1A Championship ends 12:00 1A Consolation and Championship Award Winning Team to Press Room Non-winning teams to locker room, 5 minute cooli Officials/Line Judges Meet with Officials Coordina	t after the judges a ds Cerem	e previous mato		IE
				2A Con	solation
	Approx.	1	2:25 am – 1:2		Match 11
	T for recognition after the match. Participants will	l assemb	ole in the Northe	əast Tun	nel just before
the recognition. 12:02 12:16 12:25 1:25 Immediately following (a	Coin Toss for match 11 at the beginning of the 2 nd Teams escorted from locker room to playing court Pre-match warm-ups begin (2-6-6) Introduction of starting line-ups, floor officials, line Match 11 begins Match 11 – 2A Consolation ends approx 1:25) Official Day Recognition followed w	t after aw 9 judges a	vard ceremony and coordinato		Room
After Match	Winning Team to Press Room Non-winning teams to locker room, 5 minute cooli Officials/Line Judges Meet with Officials Coordina				

	2A Championship Approx. 1:55 – 2:55 pm Match 1 <u>2</u>
	Coin Toss for match 12 at the beginning of the 2 nd game of match 11
	Teams escorted from locker room to playing court after the previous match is done
1:32	Pre-match warm-ups begin (2-6-6)
1:46	Introduction of starting line-ups, floor officials, line judges and coordinators
1:55	Match 12 begins
2:55	Match 12 – 2A Championship ends
Immediately following -	- 3:25 2A Consolation and Championship Awards Ceremony
After Awards	Winning Team to Press Room/Non winning teams to locker room, 5 minute cooling off
	Officials/Line Judges Meet with Officials Coordinator
3:30 pm	Coaches' Round Table in Redbird Room

3:30 pm

2013-14 GIRLS VOLLEYBALL STATE FINALS SATURDAY TIME SCHEDULE

Session Four – Consolation/Championship

3A Consolation 4:00 pm-- 5:00 pm Match 13

2:45 – 3:15	Bench Official Check-in
3:25	Coin Toss for match 13
3:35	Team Host escort teams from locker room to playing court
3:37	Pre-match warm-ups begin (2-6-6)
3:51	Welcome by Announcer
	National Anthem
	Introduction of starting line-ups
	Introduction of Floor Officials/Line Judges/Officials Coordinator
4:00	Match 13 begins
5:00	Match 13 3A Consolation Match ends
	Winning Team to Press Room/Non winning teams to locker room, 5 minute cooling off

	3A	Championship
Approx.	5:30 6:30 pm	Match 14

Coin Toss for match 12 at the beginning of the 2nd game of match 13

Teams escorted from locker room to playing court after the previous match is done					
Pre-match warm-ups begin (2-6-6)					
Introduction of starting line-ups, floor officials, line judges and coordinators					
Match 14 begins					
Match 14 – 3A Championship ends					
Immediately following- 7:00 3A Consolation/Championship Awards Ceremony					
Winning Team to Press Room/Non winning teams to locker room, 5 minute cooling off					

	4A Consolation	
Approx.	7:25 8:25 pm	Match 15

Coin Toss for match 15 at the beginning of the 2^{nd} game of match 14

	Teams escorted from locker room to playing court after award ceremony
7:02	Pre-match warm-ups begin (2-6-6)
7:16	Introduction of starting line-ups, floor officials, line judges and coordinators
7:25	Match 15 begins
8:25	Match 15 – 4A Consolation ends
After Match	Winning Team to Press Room/ Non winning teams to locker room, 5 minute cooling off

			4A (Championship	
		Approx.	8:55 9:55 pm	Match 16	
Coin Toss for match 16 at the beginning of the 2 nd game of match 15					
	Teams escorted from locker room to playing court after the previous match is done				
8:32	Pre-match warm-ups begin (2-6-6)	, ,	•		
8:46	Introduction of starting line-ups, floor	officials/line judg	jes		
8:55	Match 16 begins				
9:55	Match 16 – 4A Championship ends				
Immediately following -	- 10:25 4A Consolation/Championshi	p Awards Ceren	nony		
After Awards	Winning Team to Press Room/Non wi	nning teams to	ocker room, 5 minute co	ooling off	
	Officials/Line Judges Meet with Officia	als Coordinator/I	HSA for Final Meeting		